For the Advanced Computer User

# Micro/Systems Journal...

# TurboCharge Your 8086/8088 Computer

# Also in this Issue

see pages 32-43

The Data Base Forum						u	 			H			 28
<b>Faster Floating Point Math</b>		, ,		 					a .			u (	 46
Bringing Up CP/M-68K				 									 58
<b>Program Interfacing To MS-DOS</b>													
Scientific Computer User													

Complete Table of Contents on Page 3

November / December 1985


Vol. 1/No. 5

\$4.50 U.S.A.



# **Come From**

# Intelligent Minds



Intelligent Computer Designs XL series S-100 products offer the latest in state-of-the-art designs.

Our slave products, the 8-bit XL-DLZ80 and the 16-bit XL-DL88, feature two slaves on one card, enabling system integrators double the number of users previously possible.

The XL-M180, a high-performance system master for single or multi-user applications, complete with hard disk, streaming tape and floppy capabilities introduces something new. An onboard Local Area Network with up to 5Mbps transfer speed. With it, interfacing other XL-M180's or even IBM-PC's is a snap!

If you think ICD has solutions for your systems' needs, write or give us a call.

#### XL-DL88

2 completely independent slaves 8mhz 70108 processor 128k to 512k memory expansion 4 serial communication channels DMA transfers to/from system master CP/M 86, MS-DOS, PC-DOS, TurboDOS compatible

HD64180 uPD 512k memory with burst refresh 5Mbps local area network 4 bi-directional parallel ports 2 serial ports 1 clocked serial port Pipelined architecture Z SYSTEMS O/S available

High performance

Hard disk controller/Streaming tape option All digital floppy disk controller Extended instruction set Programmable instruction set 20 level interrupt structure Over 80 I/O ports Software programmable baud rates

#### XL-DLZ80

2 Z80H 8mhz processors 1/2 megabyte memory 2 190k local drives 4 serial ports Draws only 700 millilamps No wait states CP/M, MP/M, TurboDOS compatible

All ICD products have a one-year part/labor warranty.

9252 Garden Grove Boulevard, Garden Grove, CA 92644 • 714 638-3622/Talay 243655

XL-SERIES is a trademark of Intelligent Computer Designs Corp. CP/M is a trademark of Digital Research Corp. PC-DOS is a trademark of IBM Corp. MS-DOS is a trademark of Microsoft Corp. Turbo-DOS is a trademark of Software 2000, Inc. Z SYSTEMS is a trademark of Micromin Inc

# Teleteknology One Success After Another.

Since 1968 Teletek has been a leader in the design and manufacture of single board computers, controllers memory boards and interface boards.

Teletek offers five distinct single board computers (SBCs), each with its own unique realties, to meet the varied needs of the system integrator. Based on the 8086 16-bit and Z80 8-bit microprocessors, Teletek's SBCs

will run at 4.5, 6, or 8MHz and are available with up to 512K of onboare dynamic RAM. The SBC 86/87 also offers an optional 8087 math coprocessor for numeric intensive applications.

Teletek's Systemaster II provides two RS232C serial ports and two Centronics-compatible parallel ports or may be optionally configured to provide a SCSI interface or an IEEE-488 interface to support many laboratory testing and measuring instruments.

Teletek also offers a dual controller board, the HD/ CTC, which will control any two ST506-compatible hard disk drives and any QIC-02/QIC-24-compatible

cartridge tape drive. This unique design saves hardware cost as well as space in the mainframe.

Teletek's IEEE 696/S-100 boards run under the multi-user, multi-processing operating system TurboDOS by Software 2000, support-

ing up to 16 users and capable of running PC-DOS application programs. For single-user systems, Teletek is supported by the CP/M operating system.

Teletek also offers a control disk drives at cartridge tap hardware control the multi-uss system Turbo

In Europe: Kode Limited Station Road Calne, Wiltshire SN11 OJR England tel: 0249-813771 telex: 449335

In Brazil:
DANVIC S.A.
R. Conselheiro
Nebias, 1409
01203 São Paulo, Brazil
tel: 221-6033 (PABX)
telex: 1123888 CICP BR

Teletek provides a 30 day evaluation program to qualified customers. For more information, call our Sales Department at 916-920-4600 or write for our information package.



4600 Pell Drive Sacramento, CA 95638 916-920-4600

© 1984 Teletek



# Micro/Systems Journal

#### STAFF

**Publishers** 

Sol & Lennie Libes

**Editors** 

Sol & Don Libes

**Associate Editor** 

Susan Libes

**Contributing Editors** 

A.G.W. Cameron David Carroll Ian Darwin Nelson T. Dinerstein Dave Hardy Ken Jackson

Henry Kee

Steve Leon Bruce Ratoff William Wong

**Editorial Assistant** 

Lenore Melillo

Advertising

Lennie Libes

Circulation/Administration

Lennie Libes Diane Overholser

SUBSCRIPTION RATES	1 Yr.	2 Yrs.
U.S.	\$20	\$35
Canada & Mexico	\$28	\$52
Europe & So. America	\$35	\$64
Asia, Africa, Australia &		
Near East	\$39	\$70

ADVERTISING RATES: Available on request. Call (201) 522-9347 or write to: M/SJ, Box 1192, Mountainside, NJ 07092.

CHANGE OF ADDRESS: Please send old label and new address to: Micro/Systems Journal, Box 1192, Mountainside, NJ 07092.

CORRESPONDENCE: Address all letters to : M/SJ, Box 1192, Mountainside, NJ 07092. The editor may also be contacted via MCI Mail (SLIBES).

Micro/Systems Journal (ISSN #8750-9482) is published bi-monthly by Libes Inc., 995 Chimney Ridge, Springfield NJ 07081. Second Class postage is paid at Springfield, NJ and at additional offices. POSTMASTER: send address changes to MICRO/SYSTEMS JOURNAL, PO Box 1192, Mountainside NJ 07092.

Copyright ® Micro/Systems Journal, a subsidiary of Libes Inc. All rights reserved, reproduction prohibited without permission.

Micro/Systems Journal is a trademark of Libes. Inc.

# IN THIS ISSUE

# FEATURE ARTICLES

TurboCharge Your 8086/8088 Computer .			 					32
Stephen R. Davis								
Faster Floating Point Math				 			. 4	46
N. T. Carnevale								
Bringing Up CP/M-68K			 	 				58
Program Interfacing To MS-DOS - Part IV					-			70
William G. Wong								
DRODUCT DEVIEWS								

The Peak 68K8-CP	
Dave Hardy & Ken Jackson	
Eureka	
Robert Hazelwood	

# DEPARTMENTS

Sol Libes

News, Views & Gossip
<b>Mail</b>
Turbo Pascal Corner
David W. Carroll
The C Forum
Don Libes
The PC/Blue Report18
Hank Kee
The SIG/M Public Domain
Steve Leon
The Data Base Forum
Nelson T. Dinerstein
The Scientific Computer User
A.G.W. Cameron
The UNIX File

The Software Directory ......90

AUTHORS: Micro/Systems Journal is always seeking good articles. Please write or call first to see if we are interested in the subject. Please do not send the article unless we ask for it.


If you are interested in reviewing hardware or software please write telling us your interests, your background and include a sample of your

Send a stamped self-addressed business size envelope for a copy of our Author's Guide.

TRADEMARK ACKNOWLEDGEMENTS Macintosh UNIX

GEM, CP/M Concurrent DOS 8088, 8086, 80286 IBM PC, PC/XT, AT MS-DOS, XENIX GW Basic 68000, 68010, 68020

Apple Computer Company AT&T Digital Research Inc. Digital Research Inc. Intel Corporation International Business Machines Microsoft Microsoft Motorola



# FUTURE DIRECTIONS FOR MICROSOFT'S OPERATING SYSTEMS

Operating System (OS) software is the silent foundation of all computer systems. At its most elemental level, this software enables the loading and running of application programs as well as communications between the program, keyboard, display and peripheral devices, e.g. printers. Operating-system software designed for use with a disk-type, software-storage device is called a "Disk Operating System" or DOS. DOS software usually has additional features, such as the ability to show the user what is available on the disk.

Microsoft is, without a doubt, the leading supplier of microcomputer OS and DOS software, having five OS and DOS packages currently in use by microcomputer-system manufacturers. They are called packages because in addition to the OS or DOS program they also contain utility programs which the OS or DOS can use to add functions to the OS or DOS (e.g. format a disk).

Microsoft's five OS and DOS packages include, of course, PC-DOS and MS-DOS for use on the IBM-PC and IBM-PC compatibles. Microsoft has also created XENIX (a Unix, multi-user, multi-processing DOS), MSX (for low-cost, Z80. cassette-based, home-computer systems), and MSX-DOS (for low-cost, Z80, disk-based, home-computer systems). Microsoft has also created two MS-DOS extensions: MS-Windows (an MS-DOS environment applications' software which uses bit-mapped graphics and a mouse) and MS-Net (a networking extension for MS-DOS). Microsoft thus has the broadest line of microcomputer, operating-systems' software currently available.

At a recent National Computer Conference, Steve Ballmer, Vice President of Marketing at Microsoft, gave some insight into Microsoft's system-software strategies. The following discussion is based, in large measure, on his talk.

# SOFTWARE & SYSTEM COMPATIBILITY

Microsoft is attempting to provide upward compatibility among all its operating systems, something no other system software producer has ever really attempted. Microsoft has adopted a philosophy that all new versions of operating systems must be able to run software written for earlier versions....this is called "upward" compatibility.

Microsoft is also attempting to provide compatibility between operating systems. Their greatest concern appears to be compatibility between MS-DOS, PC-DOS, and XENIX. Thus, they have attempted, wherever possible, to provide the same functionality, hierarchical file system, and the same memory management scheme in each DOS.

Microsoft claims they already have source-code compatibility between systems. Thus applications' software written in a Microsoft, high-level language can be compiled for either PC-DOS, MS-DOS, or XENIX. They are also working on binary-level compatibility so that applications' software can run under either operating system without compilation or modification.

Microsoft is also promising networking compatibility between users of different DOS kernels to guarantee software reliability. This means that what one user does on his system does not affect data on another system in the network.

#### DATA RELIABILITY

As systems become more complex with multi-tasking and networking capabilities data, reliability becomes increasingly more difficult. Thus a protection system is needed to insure that data is not altered inadvertently.

For example, current 8088- or 8086-based systems do not provide any hardware protection, allowing any program to take command of the system at any time and do anything that it wants. Thus, in a networking system, there is no way of certifying that data at any one workstation is reliable.

The Intel, 80286 microprocessor includes on-board protection. Thus, Microsoft will, in all likelihood, introduce multi-tasking DOS exclusively for 80286-based systems with data reliability features.

#### **OPERATING SYSTEM PHILOSOPHIES**

MSX and MSX-DOS are Microsoft's home-computer versions of OS and DOS, respectively. They are very small, single-user, single-tasking systems with very friendly user interfaces. They are currently being used by several Japanese, personal-computer manufacturers in their consumer-oriented systems. These systems are being exported to countries other than the U.S. The price wars that have occurred in the U.S.-consumer, computer marketplace have made them hesitate.

PC and MS-DOS are Microsoft's office-worker versions of DOS. They are also single-user systems. Although the current versions of MS-DOS and PC-DOS are single-tasking systems, the next versions are expected to be capable of multi-tasking. Thus, a user will be able to handle communications, electronic mail, or networking tasks in the background. These new versions are also expected to have an advanced easy-to-use interface.

XENIX has been designed by Microsoft to serve as a multi-user operating system for transaction-processing in a small business environment (data-base access). It provides a customizable user shell so that software developers can create turnkey systems to hide the OS from the user altogether.

#### **LOOKING TO THE FUTURE**

Microsoft expects the Intel 8086, 80286, and 80386 (32-bits) to be the dominant microprocessors. As discussed earlier, the 286 includes hardware, memory-protection logic to

insure data integrity in multi-processing systems. There is no doubt that the 386 will include even more powerful memory-management features.

The likelihood is that the new versions of PC-DOS and MS-DOS will require more memory. Thus, we can expect that the typical memory size on the new 286-based systems will be in the megabyte range. Considering that we will have in memory the DOS kernel, the networking support, a window manager, and applications such as mail programs, integrated packages (Symphony, etc.), talking about kilobyte sized memory will become a thing of the past.

The current IBM-PC with its slow, 8088-based processor, 640K sized memory, and primitive, memory-management system, will be inadequate for the next generation of desk-top office workstations.

Microsoft is also expected to introduce a new version of PC/MS-DOS for the 8088 and 8086 systems currently in use. Expect this new version to include a more robust, memory-management system that provides for relocation of code, swapping of code, and virtual memory.

Microsoft is also expected to make the new versions of MS-PC/MS-DOS more modular. The new versions of the operating systems are expected to be dynamic. Modules will be moved in and out of memory as they are needed. As a form of dynamic linking, sometimes called "late binding", essentially any piece of the operating system will be available at run time. This is expected to allow binary compatibility between PC/MS-DOS and XENIX by linking in the appropriate OS, service library at run-time.

Microsoft has indicated it has already begun initial development of versions of MS-DOS and XENIX for Intel, 80386-based systems. Intel has already furnished preliminary data on the device to key users and is promising samples shortly with limited production to begin in early '86. Considering that Microsoft is already at work on operating systems for the device, it appears that the 386 versions of PC/MS-DOS and XENIX will be released in early 1986.

Our latest software package

# **ModemMail**

... the next generation in CP/M communications



#### FEATURES

☐ The ModemMail Bulletin Board System ☐ The ModemMail Store and Forward Electronic Mail Network ☐ Automatic File Transfer . . . including XMODEM ☐ Data Encryption ☐ Full Programmable, Unattended Operation ☐ Terminal Communications ☐ Switchable Modem Ports ☐ and a Comprehensive User's Manual, featuring a Step-By-Step tutorial for new users . 249.00

ORDERS & INQUIRIES CALL 415 / 658-2881 
MASTERCARD AND VISA ACCEPTED



# TO COTUN



INCORPORATED
VISION...INTEGRITY...SERVICE

166 SANTA CLARA AVENUE OAKLAND, CA 94610

# C PROGRAMMERS'



DBMS, PRICE like a microcomputer utility, PORTABILITY like only C provides.

# **MS-DOS/UNIX**

# db\_VISTA FEATURES

- Written in C for C.
- Fast B\*-tree indexing method.
- Maximum data efficiency using the network database model.
- Multiple key records—any or all data fields may be keys.
- Multi-user capability.
- Transaction processing.
- Interactive database access utility.
- Ability to import and export dBASE II/III and ASCII files.
- 90 day extended application development support.

# NO ROYALTIES SOURCE CODE INCLUDED db\_VISTA PRICE

Single user without source \$195 Single user with source \$495 Multi-user without source \$495 Multi-user with source \$990

# MC/VISA/COD 30 DAY MONEY BACK GUARANTEE

Available for the Lattice, Microsoft, Computer Innovations, DeSmet, Mark Williams, and Aztec C compilers under MS-DOS, and most UNIX systems. DISCOUNTS ON ALL LATTICE PRODUCTS

# R4IMA

CORPORATION

11717 Rainier Avenue South Seattle, WA 98178, USA (206) 772-1515 Telex 9103330300

> CALL TOLL-FREE 1-800-843-3313

At the tone, touch 700-992.

# & Gossi by Sol Libes

GOSSIP

**IBM** is expected to change the motherboard in the AT soon. Look for the new board to contain 640K of RAM.....gone will be piggy-backed chips. Also expect some new VLSI chips to shrink the chip count. And a System V version of Xenix for the AT is due very early next year.....Big Blue is finally expected to introduce its laptop machine in the first half of '86. Expect it to use a CMOS 80286, 3.5' drives, and back-lit screen.....IBM is reportedly asking floppy disk drive vendors to quote on 3.5", double-sided drives storing 1.6Mbytes unformatted and 1.2Mbytes formatted.

Digital Research has reportedly sold a significant minority interest (estimated at about 12%) to Northern Telecom Inc., a Nashville Tennessee telecommunications company for about \$6 million. It is also rumored that Motorola will take another "minority" interest in DRI to help it through its hard times. Olivetti is already an investor in DRI. NT is using GEM in their 68000-based Meridian computers and Motorola sells DRI's languages for the 68000. DRI reported approximately \$40 million in gross revenue for its last fiscal year, down from the previous year's \$55 million.

Borland International, of Turbo-Pascal fame, seeking to enlarge its business, is expected to shortly introduce Basic, Assembler, C, Modula-2, and Pascal for the Commodore Amiga. SideKick-Plus and a word-processing package are expected early next year. Borland, which started strictly as a mail-order vendor, now gets over 70% of its revenue from dealers.

Intel has disclosed that it is hard at work developing the 80486 microprocessor which will be upward compatible with the 80386, 80286, and 8086 microprocessors.

Texas Instruments demoed the prototype of a new graphics IC at a recent conference. Called the TMS34070, it integrates 3 DACs, a video processor, ROM, and RAM. A color look-up table allows the displaying of 16 colors from a 4,096 pallette on each line that can be changed line by line for an 800 by 600

pixel display. A similar chip is expected from INMOS.

Early next year Kodak is expected to begin sampling a 9-Gbyte, table-top size, optical-disk system. Although the systems from Sony, Hitachi, and NEC have higher capacities, they are much larger in size.

Sony is reported to be developing 1.6 and 2Mbyte versions of their popular 3.5" floppy disks. The units, which feature 135 tracks/inch and 17.4Kbits/inch, are expected to be in production some time next year.

#### AT NOT DOING WELL

Sales of the IBM AT are reportedly not doing well and many dealers are already offering significant discounts and special deals on them, only a little over a year since its introduction.

It appears to be a repeat of the PC/XT story. IBM did not anticipate the great demand for the unit. Hence, there was a severe shortage of units when it was introduced. IBM upped production substantially at the same time that the clone makers started shipping. The result....a glut of ATs and AT-clones.

A further problem for IBM has been reports of reliability problems with the machine, the high price of the system, and compatibility problems with the PC/XT. This has resulted in a "window of opportunity" for the AT- and XT-clone makers.

In the meantime, IBM dealers are crying the blues, claiming that IBM is flooding an already saturated market with PC's and XT's. They claim that large-volume dealers, who are forced to take at least 400 systems/month in order to maintain an additional 8% discount, are discounting (typically 28-30%) or dumping on the grey market (which despite IBM's attempts to stamp it out is still flourishing). IBM is also appointing more large-volume dealers and forcing dealers to take a product mix that includes portables and PCjrs which have accumulated in IBM's warehouses. These IBM tactics are squeezing many of the smaller independent dealers out of business.

#### APPLE NEWS

at work on two new products - a portable "Flat-Mac" and a 'Color-Mac'' using the 68010 processor. There are also rumors that an "open-Mac" with slots for plug-in cards and detailed technical info will be introduced shortly.

In the meantime, sales of the Macintosh are lagging despite rebates (\$150 and \$250), customer sweepstake contests (grand prize \$100,000), promotional giveaways (free bicycle with a specific system configuration), additional bulk discounts, and salesmen incentives (\$50 per system sold). And, Lotus' Jazz, an integrated software package, has not boosted sales as expected. The package has proved difficult to use on a machine designed to be easy to use.

Apple has still not penetrated the corporate market where IBM now reigns supreme. Here the largest applications are word processing, spreadsheet use, and data-base management. Thus, the lack of an internal, hard-disk system, slow speed of operation, inability to upgrade the system internally, as well as network with IBM systems has proved to be a handicap.


Although the Mac has achieved some success in the home market, it now has competition from Atari and Commodore who are now offering Mac features at Apple-II prices.

#### **ZCPR NEWS**

The ZCPR3 printed manual is finally available. All users of ZCPR and those interested in running it on their Z80-based systems should get a copy. It's \$19.95+\$4 S&H and is available from: Echelon Inc., 101 First St, Los Altos CA 94022, tel:(415)948-3820.

I think that Echelon is doing a terrific job with ZCPR3. All those users of CP/M who have been deserted by Digital Research's failure to upgrade CP/M-80, now have Echelon providing a host of upgrades, advanced software-development tools and advanced utilities. Echelon has also introduced an upgraded version of CP/M for systems using the new Z80-compatible, Hitachi-HD64180 microprocessor (see last issue of MS/J; we expect to review this operating system in an upcoming issue).


Another thing that impresses me about Echelon is their user support. They publish a "Z-News" newsletter twice a month providing a great deal of information to ZCPR users as well as support a number of RBBS (Remote Bulletin Board Systems) around the There are rumors that Apple is hard country. These RBBS's are referred to



# INPUT/OUTPUT TECHNOLOGY, INC.

25327 Avenue Stanford, Unit 113, Valencia, CA 91355 • [805] 257-1000


# Uncompromising Additions to your S-100/IEEE-696 BUS



#### DUAL GPIB-488 INTERFACE BOARD

A Stand-Alone, Independently Controlled Dual Channel IEEE-488 I/O Processor, Interface Activity Modes for Controller-incharge, Controller Assigned or Terminal Bus Slave, and all Interface Functions are handled transparent to Host System CPU through an on-board CPU and DMA controller. User Friendly operation.


#### A&T, P/N 52748-800-102



#### **RGB COLOR GRAPHICS BOARD**

Programmable resolution up to 512 x 512 pixels with 4 local video planes and on-board graphics processor. Color mapper allows 16 colors from a palette of 4096. Light pen input. Plus more ...

A&T, P/N 52748-300-101



#### 12-BIT A-D-A CONVERTER BOARD

8 Channel A-D: 12 microsec. Conversion, 50KHz Sample Rate, Programmable Gains, Offset and Diff./Single Modes.

8 Channel D-A: 2 microsec. Settling, Bipolar V or Unipolar I Output. Programmable Reference levels, Dual-Ported Channel Refresh RAM. 16/8-Bit Data Transfers via I/O or Memory Mapped


A&T, P/N 52748-900-101



#### BAR CODE PROCESSOR BOARD

The BarTender is a stand-alone I/O Processor that reads and prints most common Bar Codes. Includes bi-directional reading, wand interface, clock/calendar with battery. Extensive documentation and software.


**A&T,52748-500-101** Without Wand **A&T,52748-500-201** With Wand



#### PERIPHERAL SUPPORT BOARD

Two Serial SYNC/ASYNC Ports with RS-232, TTL or Current Loop Outputs, three 8-Bit Parallel Ports, three Timers, Real Time Clock/Calendar and Response Programmable Interrupt Controller. Small Proto Area with +5 and ±12v.

A&T, P/N 52748-150-101



#### MULTI-PURPOSE PROTOTYPING KIT

Industrial Quality with Plated-Thru holes for Wire-Wrap or Solder projects. Complete with +5, ±12v Regulators, Bus Bar, Filter Capacitors, and Manual.

P/N 52748-450

# Lattice Products Are **Your Best Investment**

Lattice Screen Editor \$125.00 (LSE)—Designed as a

programmer's editor. LSE is fast, flexible and easy to learn. LSE's multi-window environment provides all the editor functions you need including block moves, pattern searches, and "cut and paste." LSE special also offers features for programmers such as its error tracking mode and three assembly language input modes. You can create macros or customize keystrokes, menu, and prompts to your style and preferences.

\$175.00

Lattice TopView Tool- \$250.00 basket.-Provides more than seventy C functions for creating programs to take advantage of the IBM TopView environment. Speed TopView-specific program development with window, cursor, pointer, and printer control functions. Expedite program development with the debugging utilities included.

LMK™—Automated \$195.00

product generation utility for MS-DOS, similar to UNIX "Make."

C-Sprite<sup>™</sup>-Symbolic debugger for programs written in Lattice C or assembly language.

C Compilers—MS-DOS \$500.00 and PC-DOS—The industry standard.

Panel<sup>™</sup>-High perform- \$295.00 ance screen design and screen management system. Available for MS-DOS, PC-DOS, and UNIX systems.

dBC II<sup>™</sup> or dBC III<sup>™</sup>- \$250.00 C function libraries supporting indexed files that are compatible with dBASE II® or dBASE

C-Food Smorgasbord™ \$150.00 Includes a BDC decimal arithmetic package, I/O functions, IBM-PC BIOS interface, terminal independence package, plus many other utility func-

With Lattice products you get Lattice Service including telephone support, free updates during the warranty period, notice of new products and enhancements when you register, and a money-back guarantee.

Call us today for further information on these, or our many other C programs, utilities, and tools! Corporate site license agreements are also available.



Lattice, Inc. P.O. Box 3072 Glen Ellyn, IL 60138 Phone (312) 858-7950 TWX 910-291-2190

### **International Sales Offices**

Benelux: De Vooght. Phone (32)-2-720.91.28. England: Roundhill. Phone: (0672) 54675 Japan: Lifeboat Inc. Phone: (03) 293-4711

as "Z-Nodes". Two of the Z-Node operators are developing a full data-link, satellite-relay function to network Z-Nodes. For more information on Z-Nodes, contact Echelon or log into one of the Z-Nodes. Here are some of the Z-Node phone numbers:

(415)489-9005 CA (Z-Node Central)

(915)755-3342 TX

# SERVICING AN IBM-PC

Users who service their own PC or clone might be interested in obtaining a copy of the Howard W. Sams "Computerfact" package (\$39.95 at most electronic-parts suppliers). It includes complete schematics, circuit-board photos with all components identified, and troubleshooting instructions. It covers the PC motherboard, power supply, keyboard, display, floppy-disk controllers, and several other optional cards.

Here is another service hint. The PC's power supply is enclosed in its own case. If your power supply fails, try opening the case (with power plug unplugged from the wall) and check the slow-blow fuse inside the case. It is mounted in a fuse holder. Incidentally, this fuse is not an IBM-replaceable item. If you bring your PC/XT/AT into an IBM service center for repair and they find the power supply is defective they replace it without checking the internal fuse (a replacement power supply is \$290!).

#### TRON IS COMING

TRON (The Real-time Operating Nucleus) is an operating system being developed by a group, headed by Professor Ken Sakamura, at the University of Tokyo (considered the MIT of Japan). TRON has already been licensed by NEC, Mitsubishi, Matsushita, Xerox Japan, and Canon.

TRON is expected to be a full-blown, enhanced operating system specifically designed to take advantage of 32-bit microprocessor chips such as the Motorola 68020. TRON is planned as an operating-system nucleus contained in a single ROM with other ROMs containing different system and application interfaces. TRON will feature fast real-time response and task-switching. NEC is expected to be the first to introduce a TRON system, sometime next year.

## **NOTEWORTHY BULLETIN BOARDS**

Dan Wise's "Cleveland County BBS" (Shelby NC) has 45 different sections including S-100, CP/M, and UNIX/XENIX and callers can chat with "Willard" (artifical intelligence). The BBS runs 7 days 24 hrs, and there is no time limit. Call (704)482-8012.

Mike Connick (Reston VA) runs a BBS devoted to C at (703)476-9459.

#### **RANDOM BITS**


The Forth Interest Group (FIG) will hold the "Forth Modification Laboratory" conference at the Asilomar Conference Grounds, Pacific Grove CA, Nov 29-Dec 1, to discuss and share new proposals to enhance the Forth Language. For more info, call (408)277-0668 or write FIG, Box 8231, San Jose CA 95155.

Teletek (4600 Pell Dr., Sacramento CA 95838: (916)920-4600) is now offering an MS-DOS emulator (non-hardware specific) which runs under TurboDOS. Graphics capability is being explored.

Intel reports that it has begun shipping versions of the 80286 which run at clock speeds of 10-12.5Mhz.

Intercontinental Micro Systems has acquired the manufacturing rights to Musys' S-100 product line.

# STARTER SYSTEM SPECIALS



WOW!

Z-148-21

\$1195.00 Only

one drive, 128K

FCC-SYS148-02

only \$1595.00

ASHTON-TATE

Framework, For Thinkers.

148, 2 drives 640K RAM

1220 or 1230 Monitor

\$2099.00 FCC-SYS158-02 only

158, 2 drives 640K RAM 1220 or 1230 monitor



Z158

# **WOW! POWERFUL WINCHESTER SYSTEMS**

FCC-SYS158-11

only \$2475.00

158, one floppy 11 meg half high winchester 640K RAM 1220 or 1230 monitor

With ZVM-135 color monitor

only \$2899.00

FCC-SYS158-25

only \$2849.00

158, one floppy 25 meg half high winchester 640K RAM 1220 or 1230 monitor

With ZVM-135 color monitor

only \$3299.00

# **WOW! FREE FRAMEWORK!**

with purchase of 36 meg SuperSystem!

Z158, one floppy 36 Meg winchester; full height, 40ms access time

only \$3875.00

640K RAM

ZVM-135 color monitor



a full-line AutoCAD dealer custom quotes

ST COMPLETE 1PATIBLE LINE-

# AUTO CAD SYSTEM

Complete workstation with plotter and digitizer

Z-158 8 Mhz one floppy, 25 meg H/H internal 8087-28 Mhz ZVM-135 monitor AutoCAD w/ADE-1, 2, & 3 GTCO 12 x 12 4 button digitizer DMP-41 or 42 plotter w/cable

ZVM-136 w/ Techmar Graphics Master 640 x 400 Color, add \$ 785.00

only \$9599.00

# **WOW!** Printers with above systems:

Epson LX-90, only \$259.00 Epson FX-85, only \$399.00 Toshiba P-1340, only \$596.00 Epson FX-185. only \$549.00 Toshiba P-351 only \$1225.00

We also have the two hot new machines from Zenith, the 171 and the 200! Call for our latest price and specials, as well custom configurations on the 200, and the new 158.

Call for pricing on tape backup systems and cartridge winchester

ED SALES AND SERVICE



1-800-TO-BUY-IT (800-862-8948)

Technical support and order status

FIRST CAPITOL — THE ZENITH EXPERTS!

Order direct from First Capitol Computer. All prices pre-paid (cash, check, Mastercard or Visa). Add 2% Shipping charge. Missouri residents add 6.225% sales tax.

Call for purchase order terms, government, and quantity pricing.

We will meet or beat any verifiable advertised price on stock Zenith Data Systems CPU's, from any legitimate dealer.

Orders and quotes

1-314-946-1968

1106 First Capitol Dr. St. Charles, MO 63301

(314) 946-1968

# there is mail.....

#### Letters to M/SJ

We welcome your letters with comments, compliments, criticism and suggestions. We read them all and publish the most noteworthy, even if they are critical of us. We do not have the staff to answer all letters personally. And all letters become the property of M/S J and may be subject to editing. Further, we do not print letters that do not include a name and address.

Please send your letters to: Micro/ Systems Journal, Box 1192, Mountainside NJ 07092.

Dear Mr. Libes,

"Structured Programming with M80" (July/August '85) has some interesting constructs. However, preferring BASIC to PASCAL as a structured language, I have enclosed an INSTR and ON n GOSUB! GOTO, which could probably be modified to IN [list] and sort of a version of CASE. Oh yes, in the REPEAT code on page 32, it certainly will; BC is the counter, but HL is being checked for zero. LDIR is a repeat and even CPI can be used if followed by JP PE for a test loop or zeroing a block. Both take up quite a bit less space than the code presented.

The previous issue had an interesting article on Loadable BIOS drivers for CP/M. Although in SLCLR, on page 70, ANA A! JP SL50 should have probably been a JZ SL50. In debugging CCP replacements a number of techniques were developed to allow the code to be dropped into RAM without altering the disk image. Since the loader takes less than one record it was easier to include it in the code rather than as a separate program. As a small example, A Z80 register dump is enclosed. It contains a few useful routines including the HEX routine, macros to do page relocatable code, a Z80 cpu test, and an exit for those who try to type a .COM file. The code was assembled using a conditional restart as the trap (RST 38h). If this is to be used with a vanilla version of DDT or ZSID it is recommended that the restart number be changed. A 8088 version of INSTR is also included.

#### L. Barker

Regretfully we did not have the space available to publish the code enclosed with this letter. We suggest readers who wish copies contact Mr. Barker at Box 135, Chicago IL 60690.

Dear Mr. Libes:

Shame on you for printing Charles Prohaska's patch in the July/August issue! The binary-to-ASCII-hex conversion that he fixed dates back (at least) to '77 or '78, when an 8080 version appeared as a "byte-saving programming trick" in Dr. Dobbs Journal. It works perfectly as originally written.

Either Mr. Prohaska has a very sick processor in his system, or he never actually ran his code, but condemned it based on his (mis)understanding of the written source. The relevant instructions are:

ADD A,90H DAA ADC A,40H DAA

Contrary to his assertion, binary 1010 (for example) is correctly converted to ASCII "A". This first addition gives hex 9A (decimal 100). The decimal-adjust leaves 0 in the accumulator and sets the carry flag, as is necessary for multi-byte BCD additions. The following add-with-carry therefore gives not 40, as he claims, but 41.

#### Bill Snyder, Richardson TX

We would also like to thank Patrick O'Leary, County Kildare Ireland and L. Barker, Chicago IL for also picking up this error and pointing it out to us.

Dear Sol:

Has DRI gone to outer space? Perhaps some readers might enjoy the dump (shown in the box below) of the Digital Research Concurrent PCDOS 4.1 embedded copyright message.

Alex K. H. Soya, Melbourne Beach FL So

When a magazine really works, it speaks so personally and appropriately to its readers that they make it their own, taking personal offense at the less-effective articles and taking pride in the good ones. Such magazines don't belong to their publishers or editors but to their devoted readers. The staff are the caretakers.

So the gut reaction of us readers when Ziff-Davis cancelled Computers and Electronics and Microsystems was that they had no right. In a legal sense they certainly had every right, but in a more important sense I think the gut reaction is the correct one. They had no right.

Thanks for keeping our Micro[/]Systems [Journal] alive.

Mike Swaine Editor Dr. Dobb's Journal

P.S.: Yes, I think you're crazy.

Dear Sol:

I enjoyed "The CP/M Bus" in the May/June issue. Reading Bruce Ratoff's choices of favorite public domain programs started me thinking what were my most useful CP/M programs. I came up with at least a half a dozen in a few minutes.

My favorite is a directory program that has been named "D". It produces an alphabetical listing in a vertical format with file size and disk space included. The horizontal version, SDIR, is much harder to read and I do not use it. Next on the list is my file manipulation program DISK 7.6, that someone named "T". I really like the CRC verification feature on the copy command.

For handling library files I have gotten used to NULU10 and will get NULU11 off the board shortly. I figure this is really a matter of which library utility program you use. For handling the squeezed files off of bulletin boards, I find that NSWP207 is great. The view function for looking at squeezed files is very useful and

eliminates the need to unsqueeze before you can read the file. It also has unsqueeze and the usual file manipulation features.

For viewing ASCII files, the similar programs BISHOW-2 and BISHOW31 replace the CP/M TYPE command. BİSHOW31 will even unsqueeze squeezed files. Theyboth allow the forward and backward viewing of files. A gem with limited application but very useful is SORTDIR3 for alphabetizing the disk directory. It is useful for programs like BASIC where the FILES command does not sort the file names but rather just displays them like the CP/M DIR command.

There is one utility I have not been able to locate, a screen dump utility. I know there is one specifically for the KayPro, DUMP24.

Bob Phelps, Westerville OH

Dear Sol:

I enjoyed reading Steven Bosak's "Scientific & Technical Word Processors' (Part 1) so much that I took the liberty of calling him about PS, my secret WP program. The PS Technical Word Processor was written by Murray Sargent, author of IBM PC From the Inside Out (Addison-Wesley). Murray is a Professor of physics at the University of Arizona. He developed the PS for his papers but the project (like most computer projects) expanded over

PS is based on Phoenix's PMATE programmer's editor, but Murray has turned it into a powerful, menu-driven, proportionately-spaced what-you-see-is-what-you-get word processor complete with mail-merge. Unlike most other technical editors, PS is most at home on Diablo-compatible daisywheel printers from the 1620 on up - and the proportionately-spaced text appears on the screen as well! Although I don't do scientific WP, I use PS for everything from general correspondence to our 500-page RUN/C manual. I don't think there is a more powerful, more flexible, faster word processing package available on any system.

Mr. Bosak agreed to take a look at PS and he should have it by now. I hope some day it will be possible to let your readers know about PS so they can compare it themselves to the other scientific packages on the market.

Todd Katz, Age of Reason Co., NY

THE BEST Z80 ASSEMBLER ON THE MARKET JUST GOT BETTER!

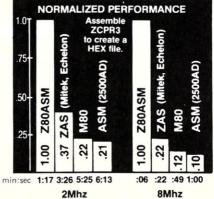
## DON'T ASK HOW OURS CAN BE SO FAST... **ASK WHY THEIRS ARE SO SLOW!**

". . a breath of fresh air . ."

Computer Language, Feb. 85

".. in two words, I'd say speed & flexibility",

Edward Joyce, User's Guide #15



8" SS/SD

Ram Disk

Now fully compatible with M80 in .Z80 mode with many extensions. Time & date in listing, 16 char, externals, plus many other features.

To order, or to find out more about our complete family of development tools, call or write:

# 5LR\_Systems

1622 N. Main St., Butler, PA 16001 (800) 833-3061, (412) 282-0864 Telex 559215 SLR SYS





C.O.D., Check or Money Order Accepted

SHIPPING: USA/CANADA + \$3 • OTHER AREAS + \$10 Z80 CP/M compatibility required.

# REVOLUTIONIZE

**YOUR S-100 SYSTEM TO 68000 POWER** WITH OUR MULTIUSER HARDWARE/SOFTWARE PACKAGE THAT SUPPORTS 8 OR MORE USERS



\*includes our 68000 Processor and Mirage Multi-User operating system.

# For as little as

- Time Sharing
- Multi-tasking
- Multi-Directory Filing System
- Password Protected Login
- · RAM Disk
- Device Independence
- Printer Spooling
- · Basic, Fortran, Pascal, APL, and FORTH compilers available

# CALL OR WRITE FOR DETAILS AND FOR OUR FREE S-100 CATALOG



Inner Access Corporation

Box 888 · Belmont, CA 94002 · 415/591-8295

# **Turbo Pascal Corner**

by David W. Carroll



This column features tips and techniques for using Turbo Pascal productively on MS/PC-DOS and CP/M microcomputer systems. It discusses typical problems and their solutions. Reader suggestions, comments, and questions are encouraged. Address them to: Turbo Pascal Corner, Box 699, Pine Grove CA 95665.

In this issue we will discuss some advanced machine level interface techniques with Turbo Pascal, primarily DOS calls, command line parameters, and wild card file names. This article will address MSDOS operations and the next issue will address the same processes in CP/M Turbo Pascal systems.

# DOS CALLS

Calls to MS'PC-DOS, in Turbo Pascal, are performed using either the INTR procedure or the MSDOS procedure. Both provide a software interrupt and pass a register record variable to the system, presetting the CPU registers and returning any parameters upon termination of the interrupt. MSDOS(regs) is actually a shorthand notation for the INTR(\$21,regs) procedure, and the two can be used interchangably. The MSDOS call can only be used to access DOS functions, while the INTR call can access any software interrupt, including the BIOS routines.

The register record variable is set up like this:

type
regtype = record
(ax,bx,cx,dx,bp,si,di,ds,es,flags:
 integer);
end;
var

regs : regtype;

or a free union variant record can be used to allow accessing and setting the registers either as word or byte values. The variant part of the record is automatically selected by the field identifier used.

# Advanced Machine Level Interface Techniques

#### **COMMAND LINE**

Up to 127 bytes of command line parameters, if any, are located at ABSOLUTE CSEG:\$80 when an MS-DOS Turbo Pascal program begins. They must be copied to a program variable as the first action of the program or all but 32 bytes will be lost.

type
 comstr = string[127];

var
buffer : comstr;
comline : comstr absolute cseg:\$80;

begin
buffer := comline;{This must be first}
{statement in main program block.}

As with an user entered data, the command line parameters should be parsed and validated in your program.

#### WILD CARDS

The use of wild cards for file names in MS-DOS Turbo Pascal programs is not discussed in the *Turbo Reference Manual* or in the *Turbo Tutor* tutorial from Borland, so it is an often requested topic. There are two main considerations when using wild card file names - first, to properly parse and translate the entered wild card filename to produce an acceptable *search mask* or File Control Block (FCB) for DOS; and second, to *find* all the filenames that match the requested search mask.

MS-DOS allows two wild card characters (? and \*) in filenames, but some internal DOS functions only recognize the ? wild card character. DOS provides a built-in parsing function (\$29) can be used to generate a correct search mask from a filename string with or without wild cards.

Version 2.0, and later, of DOS provide two sets of functions for accessing directory information, one using FCBs much like CP/M and the other using DOS file handles. To be compatible with earlier DOS 1.X versions, the FCB function calls will be

used here. Refer to Section 5 of the PC-DOS 2.1 Technical Manual for more information.

The basic technique is the same as is used in a directory list program. A DTA (disk transfer area) is set up for the disk operations using the set DTA DOS function call (\$1A). An unopened FCB is set up (containing the search mask) and passed to the get first entry DOS function (\$11). If found, the name is returned in the current DTA. Then subsequent calls (using the same FCB) are made to the get next directory entry DOS function (\$12) until no match is found. In this application, instead of listing the filenames to the screen, each is used as a parameter specifiying the file for processing by the program.

However, the DTA area used by the directory calls *getfirst* and *getnext* MUST be preserved if other disk accesses are done between directory calls. This is accomplished by using two DTA variables and switching between them. Then any required disk operations may be done by the routines which process each file found without destroying the directory search data.

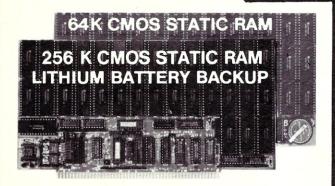
The following program uses all of the above concepts to provide a general form for wild card file processing. The process used here is a simple page format list to printer routine for listing program source files. To use this design for other file processing tasks, simply replace the *LISTPROC* function with your own (and change the call in procedure FIND), using a similar file open technique and returning an error code of zero if no problems were encountered, non-zero if an error occurred.

This program and some 300 other Turbo Pascal and public domain programs are available 24 hours a day for free downloading on the ''High Sierra RBBS'' system at 209/296-3534.

David W. Carroll is a freelance writer and computer consultant living in the Sierra Nevada foothills near Sacramento, California. He is the author of "Telecommunications with the IBM PCjr" co-published by Microtext/Prentice Hall in March 1985 and "Programming with Turbo Pascal" co-published by Microtext and McGraw Hill.

```
writeln(lst,chr(l2));
d; {list}
                                                                                                                               {form feed}
program listwild;
                                                                                          end:
                                                                                          begin {listproc}
  max lines := lines_per_page - bottom_margin;
  open file;
{This program accesses files using command line wild-cards.} {It works with MS-DOS (or PC-DOS) versions 1 and 2. }
{Copyright 1985 by David W. Carroll} {All commercial rights reserved.}
                                                                                             if goodfile then
                                                                                             begin
                                                                                               list;
close(infile):
type
                                                                                               listproc := 0;
writeln;
writeln(' - listing done -');
   regpack = record
          case integer of
    l: (ax,bx,cx,dx,bp,si,di,ds,es,flags: integer);
    2: (al,ah,bl,bh,cl,ch,dl,dh : byte)
                                                                                             end
        end:
                                                                                             else
                                                                                               listproc := 1; {listproc}
   fcbarray =
                     array[0..36] of char;
string [14];
string[127];
                                                                                          end;
  strtype = comstr =
                                                                                          procedure setDTA(num:byte); {set Disk Transfer Address}
const
                                                                                            regs:
                                                                                                             regpack:
    getdta =
    getlstdir =
                                                                                          begin
                                                                                             with regs do begin
    getnextdir =
                         $12:
    parsename =
                                                                                              ah := getdta:
                                                                                              case num of
var
                                                                                              1: begin
ds := seg(dta);
  buffer : comstr;
comline : comstr absolute cseg:$80;
                                                                                                     dx := ofs(dta);
   inch : char;
filestr,
                                                                                                   end;
                                                                                              2: begin
   filename: strtype;
                                                                                                    ds := seq(dta2);
   dfcb,
  dta,
dta2
                                                                                                    dx := ofs(dta2);
              : fcbarray:
                                                                                                   end:
   user input : boolean;
                                                                                              end;
                                                                                              MSDOS (regs)
function listproc(fname:strtype) : byte;
                                                                                           end
                                                                                        end; {setDTA}
const
  lines per page = 66;
chars per line = 79;
bottom margin = 8;
                                                                                        procedure calldir(calltype : byte; var errflag : byte);
                                                                                        var
                                                                                                           regpack;
var
   infile
                    : text:
                                                                                        begin
                                                                                           with regs do begin
ah := calltype;
cx := 0;
   timel,
                   string[8];
string[20];
integer;
boolean;
   datel
                                                                                              ds := seg(dfcb);
dx := ofs(dfcb);
  max lines
                                                                                           MSDOS(regs);
errflag:= al
end
procedure open file;
const
bell = 07;
                                                                                        end; {calldir}
begin
     infname := fname;
assign(infile,infname);
{$I-} reset(infile) {$I+};
goodfile := (IOresult = 0);
                                                                                        procedure parse (var errflag:byte);
                                                                                        var
                                                                                           regs : regpack;
                                                                                        begin
                                                                                           with regs do begin
                                                                                             ah := parsename;
ds := seg(buffer)
      if not goodfile then
      begin
write (chr(bell));
writeln ('FILE ',infname,' NOT FOUND');
                                                                                             si := ofs(buffer[1]);
es := seg(dfcb);
di := ofs(dfcb);
al := $0F;
         delay(2000)
      end;
end;
                                                                                              MSDOS (regs);
                                                                                              errflag := al;
                                                                                        end; {parse}
 procedure list;
  p,
line : integer;
                                                                                        procedure find;
                                                                                        const
   txtline,
                                                                                           space = '
   printline : string[255];
                                                                                           period = '.';
                                                                                       var
i,
 procedure print_heading(page:integer);
 const
                                                                                            err: byte;
   space = ' ';
begin
  if page <> 1 then writeln(lst,chr(12));
  writeln(lst);
                                                                                        begin
                                                                                           for i := 0 to 36 do dfcb[i] := chr(0);
                                                                                          if not user input then writeln('Search mask: ',buffer:15);
   writeln(lst);
end;
                                                                                           writeln;
                                                                                          parse(err);
setDTA(1); {set lst DTA for get func.}
calldir(getlstdir, err); {get first entry matching mask }
begin {list}
p := 0;
while not eof(infile) do
   begin
p := p + 1
                                                                                         while err = 0 do
      print heading(p);
line := 4;
while (not eof(infile)) and (line < max_lines) do</pre>
      begin
  readln(infile,txtline);
        writeln(lst,txtline);
line := line + 1;
      end:
```

# HIGH PERFORMANCE RAM





\ a	TE BIT CROWN	Selection Spec	Sahert Arison	Wate Oplic	Backup
Compupro Ram 22	V	NO	1	NO	NC
Octagon 256K	V	NO	V	NO	NC
Cromemco 256 KZ II	V	NO	NO	NO	NC
Dynamic Boards	V	V	NO	NO	NC
BG-Bank 256S	V	V	V	V	V

# GUARANTEED IN YOUR SYSTEM CROMIX-D • MPM • CCS • OASIS • AMOS

<u>VPLUS:</u> 8/16 BIT TRANSFERS ● 24-BIT EX. ADDRESSING 8-12 MHZ ● 2K DESELECTS ● RAM-EPROM MIX IEEE 696/S-100 ● LOW POWER ● FULLY STATIC

LITHIUM BATTERY BACKUP avoids power failure crashes intelligently. Unique POWER-FAIL-SENSE circuit allows processor to save register information and disable board before POWER FAILURE CRASHES memory.

BG BANK 256S.

BG BANK 64S.

BG BANK 64S.

Battery Backup

Bat

BG COMPUTER APPLICATIONS, 206 Brookside, Bryan, Texas 77801. International orders add 30%. (409) 775-5009

```
begin
       setDTA(1);
       calldir(getnextdir, err);
                                                      { get next entry }
  end;
writeln;
end; {find}
begin {listwild}
  buffer := comline;
  buller := Comline;
user input := false;
writeln('Wild card program lister');
writeln('This program formats and lists all specified');
writeln('files on default drive to system printer.');
  writeln:
  if length(buffer) < 1 then
  begin
  write('Enter search mask: ');
    readln(buffer);
user_input := true;
  if length(buffer) > 0 then
    find
    writeln('Program Terminated');
{listwild}
```

# TARBELL'S DUAL CPU 80186/Z80H DOES A LOT MORE!

- Runs PC-DOS, CP/M-80, CP/M-86 and CCP/M-86
- Floppy interface, 8 and 5-inch
- Two CPU's: 80186 and Z80H, both at 8 MHz speed
- Two serial parts: RS-232
- PROM: 4 kilobyte with monitor
- Memory Management: 16 Megabytes
- Interrupt Handler
- S-100 bus

Price: \$1100 including manual and CP/M 2.2

Concurrent CP/M-86, CP/M-86, CP/M 2.2, and MP/M-II are trademarks of Digital Research, Inc. PC-DOS is a trademark of IBM.




1082 E. Artesia Blvd. Suite C Long Beach, CA 90805 (213) 422-7081

# YOU CAN'T BUY HIGHER QUALITY, MORE RELIABLE S-100 STATIC MEMORY BOARDS AT ANY PRICE!

256K BYTES S-RAM 256™

\$699 aty.



128K BYTES S-RAM 128™

\$449 aty.

#### STANDARD FEATURES:

- Operates in excess of 12 MHz
- Certified system ready (industrial grade dynamic burn in)
- Supports 8 and 16 bit data transfers
- IEEE 696/S-100 compatible
- 24 bit addressing

- Address strappable to any 128K block within the 16 meg address range
- Extremely low power consumption
- Single +5 volt operation
- One year warranty

#### **OPTIONS**

- Battery back-up capability
- Military MIL-STD-883B type burn in
- Faster ram chips available

\*SAVE AN ADDITIONAL \$100! Buy one 256K board at \$699 and receive a \$100 certificate towards the purchase of your next 256K board. Buy one 128K board at \$449 and receive a \$50 certificate towards the purchase of either board.

**NO HIDDEN CHARGES!** Performics Inc., prices include dynamic burn in, insurance and UPS ground delivery within the continental U.S.

TERMS: Certified check, COD, Visa/Mastercard

Volume discounts available.

Performics continues to deliver high performance products and excellent service at realistic prices.

S-RAM 128 and S-RAM 256 are trademarks of PERFORMICS INC.







ORDER NOW! (603) 881-8334

11 Morning Dove Rd. • Kingston, New Hampshire 03848

# The C Forum



# by Don Libes

# Context - independent macros

Macros provide a means of textual substitutions in the source code at compile time. Most people get along fine with an intuitive idea of how they work, but occasionally stumble over anomolies.

These anomolies come from the C preprocessor's (cpp) limited understanding (less than ours) of C. For example, while cpp knows not to perform substitutions inside of quoted strings, it doesn't prevent changes in operator bindings, as the following example shows:

/\* weight of a battery components \*/
#define ACID WEIGHT 5
#define COVER WEIGHT 1
#define BATTERY\_WEIGHT ACID\_WEIGHT + COVER\_WEIGHT /\* WRONG! \*/

/\* compute total weight of 10 batteries \*/
total\_weight = 10 \* BATTERY\_WEIGHT;

In this example, the assignment turns into a computation of 10\*5+1. This is evaluated as (10\*5)+1, not 10\*(5+1) as the programmer wanted. The problem is that an operator (+) inside the macro was of lower precedence than one (\*) outside the macro. Rather then learning all the rules of operator precedence, it is easier to simply remember to always enclose your entire macro with parentheses.

It is rare that this ability of cpp to change bindings is what is desired, although it is used occasionally (and typically produces obfuscated code). See Vol 1, #4 of M/SJ for some classic examples!

Unfortunately, cpp can complicate things even further because it has the same effect on statements that it has on expressions. This is a much more troublesome problem, because the indentation that we use is completely ignored by the C compiler. While we understand the control of the program at a glance because of the indenting of the code, it can be misleading when the program has a completely different structure in reality.

For example, suppose we define the macro #assert. #assert is typically used to state a predicate that is always true. It generates actual code that checks that its argument is true. What is the point of that?

Think of it as being able to execute your comments; to check that the code really does what the comments say it does. If the assertion is ever false, a serious error has occurred - your program no longer matches your specification. For example, if you are writing a program and at a certain statement, you are confident that a pointer will always be valid (non-zero), you can place the statement:

assert(pointer != NULL, "pointer is null!");

This will generate code to verify the expression when the program is run. If the expression evaluates to 0 (false), a message will print stating that "assertion failed: pointer is

null!". It is possible to set the macro up so that when you are ready to create a final program, the assertions are effectively ignored. (I will show this later.) Another possible use for this would be array bounds checking. During program development you might want this, but when you are convinced your program works, you can compile it without this feature.

A simple macro to do the assertion is:

#define assert(expr,msg) \
 if (!(expr)) printf("assertion failed: %s\n",msg)

Look at this macro very carefully. You should notice two things. The first is that we have put parentheses around expr. You should be able come up with an example where #assert would not perform correctly if we left the parentheses out. Also, take note that there is no terminating semicolon at the end of the if statement. This allows us to use the macro as if it were a function call, that is, to terminate it with a semicolon at the point of usage.

Now suppose that we have the following piece of code:

if (a > b) assert(a+l > b, "eh?");
else c = 5;

What happens after the macro is evaluated, is:

if (a > b)
 if (a+l > b) printf("assertion failed: %s\n","eh?");
 else c = 5;

The *else* has bound with the wrong *if*! Not only will this function behave incorrectly, but the C compiler will not complain about it. It will compile just fine. These kinds of errors can be very hard to find, because the block and control bindings of the program don't match the indentation level. Humans believe very strongly in white space, while the C compiler ignores it entirely.

The problem has occurred because our macro looks like a function call but doesn't behave like one. Because the macro is only a textual substitution, it is free to rebind itself with any part of the program that the control structure syntactically warrants. If #assert had been a function, this would never had happened (and sometimes this is your only recourse).

In this case, an if statement bound with an else to become an if-else statement. One way to stop this rebinding is to make the if statement into its complete cousin. For example:

#define assert(expr,msg) \
 if (!(expr)) printf("assertion failed: %s\n",msg); \
 else

Notice, the else just hanging off the end? This prevents another else from binding with the if. Remember that we are assuming that the user will terminate the macro use with a semicolon so that the else will be followed immediately by a semicolon (or more precisely, with a null statement).

Unfortunately, if you forget the semicolon, you will have more trouble since the following statement will be sucked up as the statement to be executed in the else clause (again without errors or warnings of any kind)!

Well, then, why don't we just put the whole thing in a

pair of braces? This seems like a good idea, because it makes the macro into a complete C statement. You can also declare local variables and have other control structures such as loops in the macro.

Unfortunately, there is still a problem with this. (Think about it before reading on.) The problem appears in the

following piece of code:

which turns into:

What happened is that the assert is replaced by a block, but the block is followed by a semicolon. This semicolon came from the user adding it to the end of the macro. Unfortunately, it now terminates the if prematurely.

Is there anything that will do the job? The answer is yes, but its not exactly pretty. (You won't hit yourself on the head and say "Why didn't I think of that"!) The following macro does the job nicely:

This is very similar to the previous case where we enclosed the macro in a block. The difference is that this one requires a semicolon to make it into a syntactically correct and complete statement. The block is sealed from misinterpretation through rebindings, and it will be executed once and only once. Although it may seem like an unusual way to do it, rest assured that every (reasonable) compiler will optimize the statement so that the extra test is not performed.

I particularly like this macro because if the user leaves off the semicolon, by mistake, the C compiler will complain.

On the other hand, the compiler won't complain with a macro like:

For people who absolutely have to have the shortest macro, (no matter much readability they sacrifice,) here it is:

```
#define assert(e,m) if (e); else printf(...)
```

It is particularly ugly, because 1) the test is reversed which can be a little confusing, and 2) there is a null "then" clause due to the semicolon immediately following the expression, which is easy to miss.

I'm not encouraging you to use these last two macros (or impress you with my knowledge). Rather I'm pointing out that you may see things like this when reading C source, and you should be able to understand it when you see it.

Note that in each macro above you can replace the printf by a block of statements.

It is sometimes useful to have an if statement embedded in an expression (as opposed to a statement). This can be done with the following macro:

```
#define EXPR ASSERT(expr,msg) (expr || printf(....))
```

although this is not that useful, since you can't have local variables and looping control structures. Its occasionally called for, though.

What really makes #assert useful is that once you have debugged your program, you can turn off the assertion checking in the final version without doing any editing of your source.

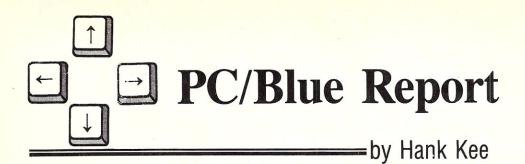
Simply store #assert and any other debugging macros in a file called debug.h as follows:

Now if you define DEBUG when compiling, the assertions will generate real code, otherwise they are turned into null statements. (Convince yourself that the null statement doesn't mess anything else up!)

I encourage readers to write to me about topics or problems that you want to know about. I want this column to be reader driven. Write to me care of M/SJ, Box 1192, Mountainside, NJ 07092.

Don Libes is a computer scientist working in the Washington, DC area. He works on artificial intelligence in robot control systems. He is also the son of Lennie and Sol Libes.







In the past Sol Libes and I, at different times, discussed, in this publication, and in the old Microsystems, assembling an IBM PC clone. The task has come a long way. Availability of components has increased and costs have dropped. Almost anyone who can use a screwdriver can put together a system. Not only have hardware costs dropped dramatically but so have software costs dropped, if one makes full use of public domain software, such as exists in the PC/Blue Library.

The main difference between commercial software and software in the public domain is mainly the depth of functionality. For example, Lotus 1-2-3 is currently the most popular commercial spreadsheet program. I would venture to guess that more than half the 1-2-3 users don't take advantage of its complex functions. This is also true for other programs like word processing and database management systems. There are however exceptions to the rule. I feel that public domain communication programs are far more creative and functional than their commercial counterpart systems.

We can divide public domain software into three basic catagories spreadsheets, database management systems, and word processors. Another catagory can be best described as esoteric. We have in the public domain library systems like XLISP, graphic display and bulletin board systems which really don't command a very large market. The third category consists of utilities. These programs tend to be small in program size. They include screen blanking, color graphics selector and many others. There is a multitude of them on the various bulletin boards across the country.

For this issue I will comment on building your own software library from what is available in the PC/Blue public domain library. Our base library should contain a word processor, spreadsheet, database manager, and communication programs.

For a word processor, there is **PC-Write** (Vol. 130) and **WPK** (Vol. 95). PC-Write reminds me of

# Build Your Own Program Library Using Public Domain Software

Volkswriter and Wordstar. It is a very functional program. It is memory mapped for high speed like Volkswriter. Everything is constructed in memory. Alas, it is similar to Wordstar in that the functional controls are accessed via control characters. Once the function keys are mastered, however, it is an excellent word processor. For the young ones in the home, WPK (Word Processing for Kids) is very easy to use and learn. Its very intelligent use of graphics makes it a joy to use.

PC-Calc (Vol. 115) and FreeCalc (Vol. 50) function in a manner very similar to the classic VisiCalc. Simple and functional and yet not encumbered by the extended features like regression routines, present values, or macro generation. For the home, we don't need something as complex as Lotus 1-2-3. On the contrary, PC-Calc is as simple to use as 1, 2, and 3.

simple to use as 1, 2, and 3. *PC-File* (Vol. 46) started off in the public domain or user supported sector. It has since graduated from the ranks and gone commercial. In its place, there are a number of candidates one can choose from. PC-DBMS (Vol. 131) and 3BY5 are pretty nifty programs. A clear cut leader from a bunch of good database managers will only come with their continued distribution and acceptance in the public domain library network. Database management systems will vary in functionality. They may perform the same tasks but the presentation can make two similar functions packages look like night and day. Pick the one that best meets your requirements.

QModem (Vol. 141) has fast

Editor's Note: Hank Kee is the librarian for the PC/Blue public domain software library. He is the person who collects, assembles, and checks all the software issued by PC/Blue and then compiles and edits them into the released volumes.

become very popular communications package. The author is constantly updating it. Sometimes a little too often. But we should never complain about a good thing. QModem is an excellent program that has incorporated graphics, windows, directories, and split screen operation. There are now many anciliary programs available for QModem such as background dialers. A challenger to QModem is Termulator (Vol. 143). Termulator does not have the cosmetics of QModem, but it has the Kermit and XModem protocols. It can also emulate a large number of terminals. Least of all, let's not forget PC-Talk III (Vol. 143). I think it has been surpassed by QModem, but for a very long time it set the benchmark standards for a public domain or user supportd communications program.

A favorite of mine in the PC-Blue library is PC Picture Graphics (Vol. 44). IBM has since included this in their class C software product catalog. The updated version is very modestly priced. But the original version works almost as well at a very modest copying cost.

I will comment on esoteric systems and utilities to be added to a base library consisting of public domain or user supported software in following issues.

During the past two months, a number of new volumes have been added to the PC/Blue public-domain software library. They are the following.

Vols. 138 & 139

Remote Bulletin Board System v12.5A

Capital PC Users Group - vol 1 & 2

Vol. 140

PIBTERM version 2.0 terminal emulator and host communications facility

JUDY version 1.01 background desktop utility

Vol. 141

QModem version 1.07 modem communications
PC-CALC - electronic spreadsheet
DIALER - background dialer
RM1200B - software power on reset

Vol. 142 Miscellaneous Utilities - archive utility/overwrite boot sector examine all RAM (1MB)/file encryption list utilities/file managers Buerg's library utilities squeeze/unsqueeze disk cataloging/display environment sort large files/TREE directory

PC/Talk III v2.6 - Modem Communications Termulator v1.0 -Kermit/XModem Compatible

Minitel v3.2 - Mo Communications

Butler v1.01 - Automatic Modem
Communications

Vol. 144 Miscellaneous Utilities area code utility/create .BAT files Bly's utilities/simple sci calculator auto CAPS LOCK/file encryption DES module/memory map display disk and file utilities

Vol. 145 Hints, Tips, & Notes 1-2-3 <--> dBase III
dBase III fixes
Macro Assembler tutorial
Copy B <--> C
extending DoubleDOS 1.0
640KB on XT systemboard
Multimate fixes
Turbo Pascal tutorial
Wordstar patches

Vol. 146 XLISP version 1.5

Vol. 147 Fun & Games alfred / bumblebee / eliza / face /
flys / funphone / furelise / happy /
hopper / insults / joycal /
kaleidoscope / keyclick / kirk / luv /
merry / piano / polymaze / qt2 /
romzap / santa / sc / sharks /
simpmaze / soundcar / spock /
thatsall / typerite / vertigo /
werzwold

PC/Blue disks are available from the New York Amateur Computer Club, Inc., Box 106, Church Street Station, NY NY 10008. Price is \$7 per volume which includes media, postage, and handling. On foreign orders, please add \$2 per order. A cross referenced printed catalog may also be purchased from the above address at \$5.

# We will do whatever it takes to make DSD86 the best debugger available for the IBM PC.

For starters, we have by far the best design, a superior base to build from. While the competition adds new "modes" for every feature, we have a pure, consistent and expandable design. While the competition forces you to accept their particular philosophy, we offer maximized flexability. If you already have a debugger or are looking for your first, look no further because you can't do any better. We invite you to compare our debugger, DSD86, with any other on the market.

- Recursive Command Macros & Files
  - Bind Macros to any key ■
  - Multi-segment Symbol Support ■
- Symbolic Register & Stack Displays ■
- User Customizeable Screen Layout
  - Superior Mode-less Design ■
- Source Window for MS Languages ■
- User Writable Commands & Displays
  - Fast Screen Update ■
  - Unique Breakpointing Facilities
  - 30 Day Money Back Guarantee ■

Call or write for our free report on truly advanced debugging technology which explains DSD86's design and why it is superior to the debugger you are currently using.

Take the DSD challenge: secure a money back guarantee with any of our competitors. Buy both debuggers and use them for a month. Send the one you like least back for a refund.

# Only \$69.95!

**Soft Advances** P.O. Box 49473 Austin, Texas 78765 **512-478-4763** 

"Programming for Productivity and Profit"
Please include \$4 shipping

# **ATTENTION!**

# DDT, SID and ZSID USERS!

Why are you wasting your time with outdated debugging tools when you could be using DSD80 by Soft Advances?

DSD80 is unmatched in the CP/M-80 world and even makes most 16 bit PC programmers green with envy.


- Full Screen Display ■
- DDT Command Compatibility ■
- Software In-Circuit Emulator ■
- Superior Symbol Support ■
- Intel and Zilog Mnemonics
- 8080 and Z80 Support ■
- Single Step Subroutines ■ ASCII and Binary String Searching
  - Port Input and Output
    - View Disk Files ■
  - Uses only 16k of TPA
    - Stack Display ■
  - Highlighted Memory Display
    - Dual Monitor Support ■
    - User Writeable Display ■
- 30 Day Money Back Guarantee ■

You can experience the power of DSD80 for only \$125. Our money back guarantee will protect you from overloads.

Soft Advances
P.O. Box 49473
Austin, Texas 78765
512-478-4763

"Programming for Productivity and Profit"

Please include \$4 for shipping. DSD is a trademark of Soft Advances; CP M, SID & ZSID are trademarks of Digital Research: Dealer inquires invited. Ask us about DSD86 for the IBM PC.



# In the SIG/M Public Domain



by Stephen M. Leon

#### THE PROTOCOL WAR

I rented a video tape a few weeks ago...a film called 'Protocol' with Goldie Hawn. It was so bad we just never bothered to see more than a few minutes of it. What we did, however, was turn on the computer, phone Compuserve and tune in to the "Protocol War".

It was the hottest thing around, in recent weeks, on the CP/M SIG (GO PCS-47). Always an interesting place, in recent times CP/M SIG has been bubbling with sarcastic wit, attack, retreat and sundry forms of mayhem. The subject...revising Ward Christensen's XMODEM protocol to

handle 1024 byte blocks.

The present XMODEM error checking is based upon transmission of a 128 byte data block. After the receiver gets the block and checks it, it advises the sender all is well - continue, or - send the block again. With 2400 baud modems (and even 1200 baud) the experts say transmission speed can be significantly improved by increasing the block size to 1024 bytes and changing the method of retransmitting errors.

Ward had put a message on the SIG that he was doing an article for BYTE on the protocol and proposed adoption of the YMODEM protocol to bring XMODEM to 1K blocks. It seemed a logical way of handling the matter. YMODEM has been extensively tested and in wide use in the 16-bit world. Paul Homchick then went ahead and did the code. Ron Fowler put the code into MEX and we released SIG/M Volume 241 with the new XMODEM (XMODM110) and the new MEX (MEX114).

One would expect the problem has been solved. However, this was just the beginning. It seems there is a movement, led by Irv Hoff, to have two standards for 1024 byte blocks. Out in California they never discovered that if you take your shoes off one can count to 16. As a result, the revision an hour crew, led by Irv, has been putting out new program versions with non-sanctioned protocols. Therefore, watch out for version numbers greater

than XMODM110. In the meantime, Irv has promised to send SIG/M his new IMP - (Irv's Modem Program). More on the protocol wars next issue.

### FOREIGN SIG/M CONTRIBUTORS

CP/M is very popular in Australia and every month or so SIG/M gets a contribution from Bill Bolton of Software Tools of Australia (PO Box 357, Kenmore, QLD, 4069) with their latest public domain software releases. Australia must be modem heaven. The vast distances must make for a telephone way of life and modem and BBS systems are high on the frequency list of releases. Their library is also heavy on programs for limited distribution computers.

Derek Fordred of the United Kingdom CP/M Users Group (72 Mill Road, Hawley, Dartford, Kent, England DA2 7RZ) is another frequent contributor. Unfortunately, the UK library features quite a few non-standard BASIC and PASCAL programs, which means that only a few of their releases make it into the SIG/M library for distribution in the U.S.

Readers interested in Australian and U.K. public domain software libraies can contact Bill and Derek directly.

## **NEW SIG/M RELEASES**

Our new releases include an updated KERMIT for CP/M-80. KERMIT is widely distributed as the mainframe-to-micro modem program. Many IBM PC commercial packages include a version of it for communications. It has a number of limitations, but as its distribution keeps expanding it is becoming a must have package.

The Disk-Jockey Controller is in reasonably wide use and Robert Davies of Wellington, New Zealand has written a CP/M+ BIOS for it (SIG/M Vol 236). Also in that volume is a fine article by Bob on CP/M+ together with an updated LISP in PASCAL/Z.

Interest in transmission of computer data by radio is growing. The SIG/M library contains a number of programs of interest to packet radio

Steve Leon is the SIG/M Disk Editor. In other words, he is the person who assembles, compiles and edits all the of the SIG/M public domain software disks. Thus, he speaks with the greatest authority as to what is going on in the SIG/M public domain software area.

buffs. The latest releases include two volumes in this area. Ed Elizondo has implemented all three levels of the CCITT X.25 Packet Standard for the Big Board (Vol 238). It contains full documentation and should be readily adaptable to other machines. Full documentation is also available for BASICODE radio transmission (Vol 235). Unfortunately, documentation is mostly in Dutch. We are working on a translation. In the meantime, true radio fans should find it of interest. Additional packet radio material is also available on SIG/M Volume 143.

We really can't do justice to the ten volumes covered by SIG/M 232 through 241 in the space remaining, so we will just list them and perhaps cover them in more detail in the next issue. One last word, however, with respect to the fine contribution we received from Rick Surwild. He has written an excellent full screen Z80 debugger with full (90 pages) documentation (Vol 239). This is a major work, although as you can see from the list, there are a number of major innovations on these ten volumes.

SIG/M Volumes are available on SSSD Disks for \$6.00 each (\$9.00 foreign) directly from SIG/M, Box 97, Iselin, NJ 08030. Printed catalogs are \$3.00 each (\$4.00 foreign). Disks in a variety of formats may be obtained through the worldwide SIG/M distribution network (which was published in the last issue of M/SJ). The distributor list is included with the printed catalog. A disk version of the catalog (Volume 00) is available for \$6.00. Many bulletin boards have the software for downloading and most new releases are available on the Compuserve CP/M SIG.

```
Vol 232 - Kermit 3.9 for CP-M-80, Z80 translator
                                                                              SEMIHNDL.MAC
                                                                              BOOT
                                                                                        .MAC
      released July 19, 1985
                                                                              GENCPM .DAT
                                                                                                 Sample data for GENCPM
                                                                              DDLDR
                                                                                                 Loader BIOS routines
                                                                                       .ASM
BBCBIOS .MQC
                  Modified Ferguson Big Board 1 BIOS
                                                                              LDRBIOS .MAC
KERMIT .VER
KRMSRC .LBR
                  KERMIT communications version list
                                                                              LOADSYS .MAC
                                                                                                 BIOS routine loader
                  KERMIT version 3.9 for CP/M-80
                                                                              REBOOT
                                                                                        .MAC
                                                                                                 To cold start
M7BBS+
          .AQM
                  Modem 7 for Ferguson Big Board 1
                                                                              SEESCB
                                                                                                 Print the SCB
                  Updated XLATE 8080>Z80 source translator
                                                                                        .RAT
XLATE216.LBR
                                                                              ACCSCB
                                                                                        .MAC
                                                                                                 **
                                                                                                         **
                                                                              SEESCB
                                                                                        . COM
                                                                              BARB2
                                                                                        .MAC
                                                                                                 Memory check
Vol 233 - Miscellaneous CP-M-80 Utilities
                                                                                         .COM
                                                                                                 Conditional execution
                                                                              IF
      released July 19, 1985
                                                                              IF
                                                                                         .MAC
                                                                              OVLMNGR .MAC
                                                                                                 Overlay manager
                  Z80 Boyer-More string search function
BOY-MOR .LBR
                                                                                                 Spooling printer
                                                                              PRINT
                                                                                        . COM
CLEANUPC.LBR
                  Cleans up C source, makes cross listing
                                                                               PRINT
                                                                                         .MQC
DISKNAME.LBR
                  Gives 45 char volume name on CP/M disk
                                                                               CPMPLUS .TQX
                                                                                                 Article on CP/M+
                  MODEM7A modified for LST device output
MODEM7B .LBR
                                                                               LISP
                                                                                        .COM
                                                                                                 Lisp in Pascal/Z
PMATCH .LBR
                  Checks print command pairing for Word*
                  Updated SD77, more information displayed Using Modem Tech UDM1200 at 1200/75 bps
                                                                               LISP
                                                                                        . DOC
                                                                                                 from Vol 27 Pascal/Z
SDDIRENT.LBR
                                                                               LISP
                                                                                        .PAS
                                                                                                 Users Group
UDM1200 .DQC
                                                                               INITLISP.
UDMAUTOD.BAS
                  BASIC auto dialer for Modem Tech UDM1200
                                                                               INITLISP.STB
                  Screen dump Microbee to Tandy DMP 200
VDUPRNT .LBR
XPRINT .CQ
                  Extended print utility in C
                                                                               Vol 237 - Pilot in Pascal/Z
Solving Deductive Reasoning Puzzles
released July 19, 1985
Vol 234 - CP/M+ & Other Utilities, Curve Fitting
      released July 19, 1985
                                                                              PILOT-P .LBR Pilot in Pascal/Z PUZZLE .LBR Helps solve deductive reasoning puzzles
                   Auto execute program on cold boot
CPM3UTIL.LBR
                  Disk & other utilities for CP/M+
CUBE .LBR
CURVFIT .LBR
                  Solves 5 x 5 cube
                  Curve fitting in MBASIC
Display disk info and file allocation
                                                                              Vol 238 - CCITT X.25 Packet Standard (all 3 levels)
DISKSTAT.LBR
                                                                                    released August 16, 1985
                   Improved file dump utility
DUMP
          .LBR
SBCOPY .LBR
                   Fast copy utility for SuperBrain
                                                                                                 Full implementation of CCITT X.25 packet standard (all 3 levels) under
                                                                              BUFFERS .AQM
                   Full screen disk utility SuperBrain version
SP7.
          .I.BR
                                                                              FILES
                                                                                       . AQM
                  Make SID symbol table from MACRO-80 listing
SYM
          .LBR
                                                                               LEVEL1
                                                                                                 CP/M-80. Implements a dumb terminal
                                                                                        . AQM
                                                                               LEVEL2
                                                                                        . AQM
                                                                                                 with bi-directional file transfer
                                                                                                 capability. Configured for Digital
                                                                               LEVEL3
                                                                                        . AQM
Vol 235 - BASICODE Radio Communications (in Dutch)
                                                                                                 Research Big Board (uses SIO on BB to handle HDLC bit stuffing and
                                                                               PLOG
                                                                                         . AQM
            Netherlands Enhancements to FIG FORTH
                                                                               X25
                                                                                         . AQM
      released July 19, 1985
                                                                               X25
                                                                                         . CQM
                                                                                                 polynomial check). Extensive diag-
                                                                               X25
                                                                                         .MSG
                                                                                                 nostic facilities built in. Full
                  Abstract of disk contents (in Dutch)
Documentation on BASICODE (in Dutch)
Brief intro to BASICODE (in English)
"Standard" BASICODE-2 for MBASIC
ABSTRACT.235
BASICODE.DOC
                                                                               X25SYS .DQC
                                                                                                 User manual.
                                                                                         . DQC
                                                                               X25UM
BASICODE.ENG
                                                                               XUTIL
                                                                                         . AQM
BC2
          .BOS
                   "Osborne" BASICODE-1 for Osborne 1
"Ohio Scientific" BASICODE-2
Read BASICODE-2 from parallel port
          .OSB
BC2
BC2
          .OSI
                                                                               Vol 239 - Z8E Z80 Debug Monitor
released August 16, 1985
BCREAD .AQM
                   Test program - BASICODE-2 port transfer
Write out BASICODE-2 program, std
Write out BASICODE pgm, (BASICODE-1?)
BASICODE-2 Tic Tac Toe, in Dutch
BCTEST .AQM
BCWRIT .AQM
BCWRITE .AQM
                                                                               Z8E
                                                                                         .CQM
                                                                                                 Symbolic Z80 debugger. Full screen
                                                                               Z8E
                                                                                         . DQC
                                                                                                 animated display of program under
BOKA&EI .BQS
                                                                               7.8E
                                                                                         .MQC
                                                                                                 test, built in assembler, 16 break-
                   CBASIC source - BASICODE-2/MBASIC xlate
Converts BASICODE-2> Microsoft BASIC
CONVERT .BQS
                                                                                         .SYM
                                                                                                 points, 20 + commands. Full doc file
                                                                               Z8E
CONVERT .COM
DELERS .BQS
DIGIKLOK.BQS
                  BASICODE game of some sort, in Dutch
BASICODE-2 on screen digital clock
BASICODE-2 show public holidays-any year
FIG FORTH 1.1 with enhancements for CP/M
                                                                               Vol 240 - Extracts from UK CPMUG - Volumes 21 & 23
BASIC (Z80) Bulletin Board
FEESTEN .BQS
FORTH-NL.LBR
                                                                                     released August 16, 1985
FUNCTION.DAT
                   Used with CONVERT.COM
KALFEEST.BQS
                   BASICODE-2 calendar-any month & year
                                                                               ASM65
                                                                                                  converts ASM.COM to 6502
KEYWORDS.DAT
                   Used with CONVERT.COM
                                                                               ASM65
                                                                                        .HEX
                                                                                                  cross assembler
                  BASICODE-2 demo program, in Dutch
BASICODE-2 sort program, in Dutch
MASSA .BQS
                                                                               BACKUP
                                                                                       .COM
                                                                                                  Winchester backup program (Z80)
SORT
          .BQS
                                                                               BACKUP
                                                                                        .DOC
STELSELS. BAS
                   BASICODE-2 solves 3 order quadratics?
                                                                               BACKUP
                                                                                         .MAC
                   BASICODE-2 game, simple ASCII graphics
BASICODE-2 test/excerciser program
BASICODE-2 designs 555 timer circuits
TANKIE .BQS
                                                                                         .DOC
                                                                               ECCE
                                                                                                  Edinburgh Compatible Context Editor
TESTBC2 .BQS
                                                                               ECCE48K .COM
ECCE56K .COM
                                                                                                  line oriented editor with macro
TIMER555.BQS
                                                                                                  capability and conditional commands
UITLEG1 .BQS
                   Introduction to BASICODE? (in Dutch)
                                                                               ECCE6OK .COM
UITLEG2 .BQS
                   See UITLEG1.BAS
                                                                               ACK
                                                                                          .DOC
                                                                                         .LBR
                                                                               ZBBS
                                                                                                 BASIC BBS (Z80) system
Vol 236 - CP/M+ BIOS for Disk-Jockey Controller
             Updated Lisp in Pascal/Z
      released July 19, 1985
```

Vol 241 - Updated XMODEM, MEX with Revised XMODEM Protocol; Turbo Pascal Bulletin Board released August 16, 1985

MEX114 .LBR Update to XMODEM & MEX using new XMODM110.LBR 1024 protocol for faster transfer Turbo Pascal BBS system TURBOBBS.LBR

BIOS routines

CP/M+ BIOS for Morrow Disk Jockey-Doc

CPM3BIOS.DQC

CHARIO .MQC

DISKDEFN.ASM DISKHNDL.MQC

MOVE

.ASM

.MAC

11

11



**Free** to create computer environments right for you . . . free to automate repetitive tasks . . . free to increase your productivity. **Z-System**, the high-performance 8-bit operating system that flies! Optimized assembly language code — full software development system with linkable libraries of often needed subroutines —relocating (ROM and RAM) macro assembler, linker, librarian, cross-reference table generator, debuggers, translators, disassembler — ready to free you!

XMODEM (C	New generation communications package provides levels of flexibility, functionality, performance not available until now. Replaces BYE and XMODEM master/server local area network capability public or private bulletin board c message handling are integral features auto-dial/answer, menu install RC/Checksum), MODEM7 Batch, Kermit, CIS, and XON/XOFF protocols nual
	Rolls Royce of message handling systems mates with TERM III or BYE for most advanced overall electronic mail/file transfer capabilities menu installed extreme configurability many levels of access and security e editor, field search complete message manipulation and database
	Elegant, menu and command-line driven file and disk catalog manager. Generates and controls multiple master catalogs, working catalog used for update quickness. Nine flexible modules easily altered by user for custom . Works with Z shells (VMENU, VFILER, MENU), aliases, and multiple commands
command pr	<b>e Manual</b> Bound, 350 pages, typeset book describes features of ZCPR3 ocessor, how it works, how to install, and detailed command usage. Bible to 2-System
input/output	II/OPS Loose-leaf book, 50 pages, 8-1/2" by 11", describes ins-and-outs of processing using Z-System. Shows how to modify your BIOS to include I/O complements The Manual

More missing links found — Z Application Progams! Fly with eagles! Our programs promote high performance through flexibility! Productivity results from dynamically changeable work environments, matching operator to tasks and machines.

Above programs require 48K-byte memory, ZCPR3, Z-Com, or Z-System, and Z80/NSC800/HD64180-based computer. Shipping from stock. State desired disk format, plus two acceptable alternatives. As payment, we accept Visa, Mastercard, personal checks, money orders, and purchase orders from established companies. We also ship UPS COD.

Call or write to place order or to obtain literature.



# Tools That Make Your Job Easier

For PCDOS/MSDOS (2.0 and above/128K) • IBM PC/Compatibles, PC Jr., Tandy 1000/1200/2000, & others For CPM80 2.2/3.0 (Z80 required/64K) • 8" SSSD, Kaypro 2/4, Osborne I SD/DD, Apple II, & others

# **MIX EDITOR**

Programmable, Full/Split Screen Text Processor

Introductory Offer 29<sup>95</sup>

# **Great For All Languages**

A general purpose text processor, the MIX Editor is packed with features that make it useful with any language. It has auto indent for structured languages like Pascal or C. It has automatic line numbering for BASIC (255 character lines). It even has fill and justify for English.

# Split Screen

You can split the screen horizontally or vertically and edit two files simultaneously.

# **Custom Key Layouts**

Commands are mapped to keys just like WordStar. If you don't like the WordStar layout, it's easy to change it. Any key can be mapped to any command. You can also define a key to generate a string of characters, great for entering keywords.

# **Macro Commands**

The MIX Editor allows a sequence of commands to be executed with a single keystroke. You can define a complete editing operation and perform it at the touch of a key.

# **Custom Setup Files**

Custom keyboard layouts and macro commands can be saved in setup files. You can create a different setup file for each language you use.

# **MSDOS Features**

Execute any DOS command or run another program from inside the editor. You can even enter DOS and then return to the editor by typing exit.

# MIX C COMPILER

Full K&R Standard C Language Unix Compatible Function Library

Introductory Offer 39<sup>95</sup>

# Complete & Standard

MIX C is a complete and standard implementation of C as defined by Kernighan and Ritchie. Coupled with a Unix compatible function library, it greatly enhances your ability to write portable programs.

# The Best C Manual

MIX C is complemented by a 400 page manual that includes a tutorial. It explains all the various features of the C language. You may find it more helpful than many of the books written about C.

# **Fast Development**

MIX C includes a fast single pass compiler and an equally fast linker. Both are executed with a simple one line command. Together they make program development a quick and easy process.

## **Fast Execution**

The programs developed with MIX C are fast. For example, the often quoted prime number benchmark executes in a very respectable 17 seconds on a standard IBM PC.

# **Standard Functions**

In addition to the functions described by K&R, MIX C includes the more exotic functions like *setjmp* and *longjmp*. Source code is also included.

# **Special Functions**

MIX C provides access to your machine's specific features through BDOS and BIOS functions. The CHAIN function lets you chain from one program to another. The MSDOS version even has one function that executes any DOS command string while another executes programs and returns.

# Language Features

- Data Types: char, short, int, unsigned, long, float, double (MSDOS version performs BCD arithmetic on float and double-no roundoff errors)
- Data Classes: auto, static, extern, register
- Struct, Union, Bit Fields (struct assignment supported)
- Typedef, Initialization
- All operators and macro commands are supported

30 DAY MONEY BACK Orders Only: Call Toll Free 1-800-523-952	
MIX Editor \$29.95 + shipping (\$5 USA/\$10 Foreign)	Texas residents add 6% sales tax
MIX C \$39.95 + shipping (\$5 USA/\$25 Foreign)	Texas residents add 6% sales tax
Visa MasterCard Card #	Exp. Date
COD Check Money Order Disk Form	nat
ComputerOperating Sy	stem: MSDOS PCDOS CPM80
Name	2116 E. Arapaho
Street	Suite 363
City/State/Zip	Richardson, Tx 75081
CountryPhone	
CONTRACTOR AND	emark of Digital Research WordStar is a trademark of MicroPro

P.O. Box 556 — Plymouth, MI 48170 — (313) 451-0665

# Upgrade Your IBM PC!!

	100		
Multi-Function Boards		<b>Graphics Boards</b>	
Teletek 384K Memory Board with OK	\$125	Hercules Monochrome Card	\$299
Teletek 384K Memory Brd, Clock, OK	140	Hi Res PBS Monochrome/Graphics Card	125
Teletek 384K Memory Board with 384K	199	Hercules Color Card w/Parallel	159
Teletek 384K Memory Brd, Clock, 384K	214	PBS Color Card w/Parallel	125
PBS 384K Short Card with Memory	65	Tecmar Graphics Master	449
Tecmar Captain 64K	199	PBS Color	99
PBS 7 Pak 384K	197	Paradise Modular Graphics Card	269
Tecmar Maestro for at w/128K	359	Persyst Monochrome Card	175
PBS 7 Pak 640K	249	Persyst Color Graphics Board	175
Ast 6 Pak + 64K, 1 PAR, 1 SER, Clock	239	Persyst Color Combo 384K w/OK	310
Ast Advantage 128K for AT	425	Persyst Monochrome Combo w/OK	310
Paradise 5 Pak 384K w/OK	185	Quadram Gold Quad Color w/OK	389
Everex Int. 300/1200 Modem	185	Everex Edge	279
STB Super Rio, Ser, Par, Clock 64K	296		
STB Rio Grande 128K for AT	395		
Quadram Expanded Quadboard OK	199	Floppy Drives	
PBS I/O - 100 AT Par., Serial	99	TEAC FD55B	119
Maynard Accent Board for AT OK	345	National JA551	99
PBS I/O Serial, Par, Clock	99	Shugart SA455	125
Monitors		AT Power Supply 192 watt	195
Amdek 310A	159		
Amdek 600 Color Green Switch Audio	409	Hand Diale Duine Kite	
Quadram Quadchrome	449	Hard Disk Drive Kits	
Quadram Quadchrome II	389	20 Megabyte for IBM PC	595
Samsung Hi Res Green TTL	119	20 Megabyte for IBM AT-FAST	795
Samsung Hi Res Amber TTL	125	32 Megabyte for IBM AT	1295
Princeton HX-12 Hi Res Color	459	70 Megabyte for IBM AT	2295
Princeton MAX-12 Amber	179	80 Megabyte for IBM AT	3295
Princeton SR-12 Ultra Hi Res	599	112 Megabyte for IBM AT	3495
Princeton SR-12P	675	Alloy PC-STOR 20MB + Tape	2695
Taxan 410 RGB Color	349	Alloy PC-STOR 52MB + Tape	3795
Taxan 420 RGB Super High Res	425	Everex 20MB FAST Tape B/U	695
Taxan 440 RGB Ultra High Res	565	Everex 60MB FAST Tape B/U	995
Tecmar RGB 81140 Hi Res Color	595	Expansion Box-for HD.	95
AT CL	ON	E \$3695	
AT-286 CLONE, 512K, FAST 20MB H.D.	•	_	\$3695.
Serial, Parallel, Clock, choice of Hi Res Hercu	ıles cor	mpatible Monochrome/Graphics, with Parallel	
Color Graphics Board with Parallel Port.		npanao, monocino no perapino, manti	
the second secon	IMITED	WARRANTY	
		PRICING AVAILABLE	
	AR		C
Earth Computer Turbo Accel-286 Software Transcrue AT Power with Turbo Accel-286, Fast 16 I			895
The ATTOWER With Turbo Acces 200, 1 ast 10 to	Bit Men	nory & Accepts 80287	

ALL PRICES SUBJECT TO CHANGE WITHOUT NOTICE — SHIPPING EXTRA

Earth Computer 8MHZ Z80H S-100 Slave Runs Under Turbodos

IBM is a registered trademark of International Business Machines, CP/M is a registered trademark of Digital Research, Inc. All circuit board names are trademarks of the respective manufacturer.

395

P.O. Box 556 — Plymouth, MI 48170 — (313) 451-0665

# HIGH PERFORMANCE PRODUCTS RUNNING UNDER TURBODOS

**TELETEK ENTERPRISES S-100 MASTER/SLAVE BOARDS** 

Teletekster

Systemaster II

SHE'S A95

Systemaster II

SHE'S BC 86

SHILL SEC. 1

SHI

4MHZ Z80A MASTER SYSTEMASTER® I, 2 SERIAL, 2 PAR, FOC, CLOCK 8MHZ Z80H 128K MASTER, SYSTEMASTER II®, 2 SER, 2 PAR, FDC CLK 8MHZ 8086 512K SLAVE SBC 86 RUNS WITH EITHER MASTER ABOVE 5MHZ 8086 512K SLAVE SBC 86 RUNS WITH EITHER MASTER ABOVE 8MHZ 8087 OPTION FOR 8MHZ 8086 SBC 86 5MHZ 8087 OPTION FOR 5MHZ 8086 SBC 86 SBC 1 6MHZ Z80B 128K SLAVE RUNS WITH EITHER MASTER ABOVE HDC HARD DISK CONTROLLER — ST506 INTERFACE RUNS WITH ABOVE SBC II DUAL SLAVE BOARD (TWO Z80'S PORTS ETC.)	\$495 795 963 795 175 109 375 375 689
COMPETITIVE EDGE INTEGRATED SYSTEMS  4MHZ Z80A 64K, CPM 2.2, 2-5" FLOPPYS, 4 SLOT CABINET  8MHZ Z80H 128K, SINGLE USER TURBODOS WITH SPOOLING, 2-5" FLOPPYS, 4 SLOT CABINET READY TO RUN  8MHZ Z80H, 128K MASTER, 4-6MHZ 128K SLAVES, 1-5" 20MB HD  10 SLOT 1-5" FLOPPY READY TO RUN WITH TURBODOS	1295 1695 \$4795
8MHZ Z80H, 128K MASTER, 4-8MHZ 512K SLAVES, 1-5" 20MB HD 10 SLOT 1-5" FLOPPY READY TO RUN WITH TURBODOS	\$7495
4MHZ Z80A, 64K MASTER, 4-6MHZ 128K Z80B SLAVES. 1-5" 20 MB HD, 10 SLOT 1-5" FLOPPY READY TO RUN WITH TURBODOS	\$4395
8MHZ Z80H 128K MASTER, 6-8MHZ 8086 SLAVES WITH 8087, 6-6MHZ Z80B 128K SLAVES, FAST 40 MB HARD DISK, 15 SLOT, 1-5" FLOPPY READY TO RUN WITH TURBODOS	\$10,695
SYSTEMS AVAILABLE WITH UP TO 16 SLAVES AND 2-112 MD HD (224 MB	TOTAL)

**EARTH COMPUTER TURBO SLAVE I** 8MHZ Z80H-128K SLAVE 2 SERIAL 395 TURBO SLAVE I RUNS WITH ALL TURBODOS S-100 SYSTEMS

All Prices Subject to Change — Shipping Extra, Visa M/C Accepted

Systemaster I & II, HDC, SBC I, SBC II are either registered trademarks or trademarks of trademarks of Teletek Enterprises. CPM is a registered trademark of Digital Research Inc., Turbodos is a trademark of Software 2000 Inc.

P.O. Box 556 — Plymouth, MI 48170 — (313) 451-0665

# Competitive Edge brings you Lomas Data Products Inc. HI SPEED 16 BIT COMPONENTS AND SYSTEMS

# S-100 CIRCUIT BOARDS

Thunder 186, 256K, 2 Serial, 1 Parallel, Floppy Disk Controller, Clock,									
All on One Board with Concurrent D		, , , , , , , , , , , , , , , , , , , ,	\$895						
8MHZ Lighting 286 CPU	\$821	6MHZ Lightning 286 CPU	\$756						
10MHZ Lighting 8086 CPU	520	8MHZ Lightning 8086	420						
Control It All Floppy & HD Controller	487	LDP Floppy Contr.	220						
Hazitall 2 Serial, 2 Par, Clock	260	Color Magic PC Compat.	476						
256K Dram Megaram	358	512K Dram Megagram	448						
1024K (1 Megabyte) Megaram	599	2048K Megaram	821						
Ram 67 128K Static 100ns Chips	596	Ram 67 128K W/Bat B/U	671						
Octaport 8 Serial to 38.4K	320	Octaport 4 Serial	200						
NV Disk 512K, Memory Drive	371	NV Disk 2048K Wow!!	746						
Concurrent DOS Single User	280	Concurrent DOS Multi-user	360						
MSDOS for 86, 186, or 286	200	LDP-COM Modem Program	55						
CPM22EM 8080 Emulator	55	PC DOS Drivers	35						

# **COMPETITIVE EDGE INTEGRATED SYSTEMS**

THUNDER 186, 4 SLOT PC STYLE CABINET, 2-5" FLOPPYS, CDOS	\$1595
THUNDER 186, 4 SLOT, 20 MB HARD DISK, 1-5" FLOPPY, CDOS	2595
THUNDER 186, 4 SLOT, 20 MB HD, 512K, 1-5" FLOPPY 4 USER	3195
THUNDER 186, 4 SLOT, 2-5" FLOPPY, COLOR MAGIC, KEYBOARD	2250
6MHZ 286, 1-5" FLOPPY, 1024K, 20MB HD, 10 SERIAL, 15 SLOT, 7-8 USERS	4695
6MHZ 286, 1-5" FLOPPY, 1024K, 40MB HD, 10 SERIAL, 15 SLOT, 7-8 USERS	5295
8MHZ 286, 1-5" FLOPPY, 1024K STATIC, 40 MB HD, 10 SERIAL, 7-8 USERS	7550
8MHZ 286, 1-5" FLOPPY, 512K STATIC, 40 MB HD, 2 SERIAL & 80287	6495
8MHZ 8086/8087, 1-5" FLOPPY, 512K DRAM, 20 MB HD,	
2 SERIAL CDOS or MSDOS	3695
S-100 AT, 512K, COLOR MAGIC PC COMPATABLE COLOR ADAPTER, 1-5", FAS	T 20MB
HD, MSDOS, KEYBOARD, HI-RES COLOR MONITOR, READY TO RUN, YOU	COULD
BOOT PC DOS 3.1!	5295

# A COMPLETE LINE OF TERMINALS, PRINTERS and SOFTWARE FOR YOUR SYSTEM NEEDS

All Prices Subject to Change — Shipping Extra

IBM is a registered trademark of International Business Machines, CP/M, Concurrent DOS are registered trademarks of Digital Research Inc. MSDOS is a trademark of Microsoft.

P.O. Box 556 — Plymouth, MI 48170 — (313) 451-0665

# FEATURING CompuPro® FROM VIASYN™

# S-100 CompuPro® CIRCUIT BOARDS

Disk 1A™ Floppy Disk Controller	\$371	Disk 3 <sup>™</sup> Hard Disk Controller	\$417
8 MHZ 286 CPU A&T	671	10MHZ 8088, 85/88 CPU A&T	263
Ram 22™ 256K Static Ram A&T	446	Ram 23™ 128K Static Ram A&T	263
Ram 23™ 64K Static Ram A&T	188	System Support 1 <sup>™</sup> A&T	263
Interfacer 3™ 8 Serial Ports	371	Interfacer 4™ 3 Serial 1 Par	263
SPU Z™ 8MHZ Z80, 256K Multiuser	296	CPU Z™ 8MHZ Z80	193
MDRIVE-H <sup>™</sup> 512K Memory Drive	371	MDRIVE-H 2048K, 2MB	821
PC Video Board for IBM® Compat	396	Keytronics 5150 for PC Video	169
Network 100™ Network Board	316	Passive Hub for Network 100	65
80287 Option for 286 CPU	199	HX-12 Hi-Res Color Monitor PC	459
Concurrent DOS™ 8-16™	300	CP/M <sup>®</sup> 8-16 <sup>™</sup>	188
CP/M® 2.28" or 5"	125	Active Terminator	55

Your Choice \$263

# SYSTEM SUPPORT 1, 85/88-10MHZ, INTERFACER 4, RAM 23-128K HARD DISK SUB-SYSTEMS

20 MEGABYTE HARD DISK, CABINET, DISK 3, SUB-SYSTEM	\$1295	
40 MEGABYTE HARD DISK, CABINET, DISK 3, SUB-SYSTEM	1895	
20 MEGABYTE HARD DISK, CABINET, DISK 3, 5" FLOPPY	1435	
LOMAS 24 MB TAPE BACKUP SUB-SYSTEM	1495	
40 MEGABYTE HARD DISK, CABINET, DISK 3, 5" FLOPPY	2095	
8" & 5" FLOPPYS, 40 MB HARD DISK SUB-SYSTEM	2395	
2-40 MB HARD DISK DRIVES IN CABINET, DISK 3, SUB-SYSTEM	3095	
OVOTEMO INTEGRATED DV COMPETITIVE EDGE MITH COMPUNDO COMPONIENTO		

SYSTEMS INTEGRATED BY COMPETITIVE EDGE WITH COMPUPRO® COMPONENTS

## 8MHZ 286 SYSTEM

8MHZ 286 & 512K STATIC RAM 9 SERIAL PORTS, SS1 & I/O 3 ONE 5" FLOPPY & 20MB HARD DISK DISK 1A & DISK 3 CONTROLLERS CONCURRENT DOS 8-16 MULTI-USER 15 SLOT CABINET, 30 AMPS + 8

EM8080 SOFTWARE 8 BIT EMULATOR OPTIONAL 8MHZ Z80H SLAVES ALL COMPONENTS ASSEMBLED & TESTED TOGETHER, ALL INTERNAL

**CABLES SUPPLIED** 

# \$4795

10MHZ 8088-85/88 SYSTEM \$3395

85/88 CPU & 128K STATIC 4 SERIAL PORTS & 1 PAR SYSTEM SUPPORT & I/O 4 ONE 5" FLOPPY & 20 MB HD DISK 1A & DISK 3 CONTROLLERS

CP/M-8-168&16BIT 15SLOT CABINET

5" FLOPPY WILL READ IBM SYSTEM UPGRADEABLE TO MULTI-USER & Z80 SLAVES

### 8MHZ 286 SYSTEM

\$5395

### 10MHZ 8088 SYSTEM

\$3995

AS ABOVE BUT 40 MB HD INSTEAD OF 20 MB HD

SAME AS ABOVE BUT 40 MB HD INSTEAD OF 20

ALL PRICES SUBJECT TO CHANGE — SHIPPING EXTRA

All above circuit board names are either registered trademarks or Trademarks of Viasys Corporation. CompuPro is a registered trademark of Viasyn Corporation, CP/M and concurrent DOS are either trademarks or registered trademarks of Digital Research Inc. IBM is a registered trademark of International Business Machines.

# The Data Base Forum

by Nelson T. Dinerstein =

This column will be a regular feature in M/SJ. It will discuss problems associated with the application of database managers such as dBase-II/III, Framework, and Rbase 5000. Suggestions, comments and questions are welcomed.

# THE NATURE OF THE PROBLEM

When dBase-II programs slow down, the cause is almost always the indices. As the file size grows, programs that used to run quickly may now run very slowly. It is not the size of the data file that makes the difference, but the size and number of index files. The techniques described herein will help to overcome this problem and can be incorporated in written as well as to future programs. These speed techniques often reduce execution time on indexed files containing as few as 100 records. The larger the files, the greater the resulting reduction in run time.

Since it is the updating of the index files that makes dBASE II programs slow, we need to avoid the use of indices as much as possible. But, since indices are valuable, we must continue to use them. The trick is to use them in the most efficient manner.

# RULE 1: If an operation is slow, use it as seldom as possible.

There are two major operations that use indices and change files, i.e. adding a new record to a file and modifying an existing record. Let's examine each of these operations.

#### ADDING A RECORD TO A FILE

Since the number of indices plays an important role in the amount of time needed to APPEND a record to a file, keep the number of indices as small as possible.

RULE 2: Do not create an index on the chance that you might eventually need it. Create an index only when you are sure you will need it. This will reduce the total number of indices on each file.

RULE 3: If an index will be used infrequently, add records to the file without using the index. Then, when the index is required, create the index just before it is used.

# dBase-II Speed Techniques -Part I

The time required to add new records to a file can also be controlled through the use of a combination of interactive and batch techniques. Interactive is used here to mean that all of the indices are in use when the record is added to the file. Thus, when a record is added, all of the index files are updated immediately. Batch is used here to mean that no index is in use when the record is added to the file. This means that records can be added to the data file very rapidly. When all of the desired records have been added, the files can be re-indexed. Consider examples 1 and 2.

# EXAMPLE 1: INTERACTIVE ADDITION OF RECORDS

```
* IN THIS EXAMPLE, INDEXES ARE UPDATED IMMEDIATELY
USE X INDEX A,B,C
TO WHILE T
STORE " " TO ANSWER
ERASE
6 5,1 SAY "ENTER ANOTHER RECORD (Y/N)" GET ANSWER
READ
IF ANSWER > "Y"
RETURN
ENDIF
* Enter record here, in normal manner
```

# EXAMPLE 2: BATCH ADDITION OF RECORDS

\* IN THIS EXAMPLE, INDEXES ARE UPDATED AFTER

```
* ADDITIONS HAVE BEEN COMPLETED
USE X INDEX
DO MHILE T
STORE " TO ANSWER
ERASE
@ 5,1 SAY "ENTER ANOTHER RECORD (Y/N)" GET ANSWER
READ
IF ANSWER <> "Y"
RETURN
ENUTE
* Enter record here, in normal manner
ENDDO
INDEX ON <field name> TO A
INDEX ON <field name> TO B
INDEX ON <field name> TO C
```

In some cases, you may wish to verify the record you are about to enter is not already in the file. To do this, first use the appropriate index and the FIND

statement to verify that the record is not already in the file, then remove (deactivate) the index and add the record.

# EXAMPLE 3: BATCH ADDITION OF RECORDS

```
* IN THIS EXAMPLE, INDEXES ARE UPDATED AFTER
* ADDITIONS HAVE BEEN COMPLETED, BUT CHECK IS MADE
* TO VERIFY THAT RECORD TO BE ENTERED IS NOT
* ALREADY IN FILE.
DO WHILE T
STORE " " TO ANSWER
  ERASE
   @ 5,1 SAY "ENTER ANOTHER RECORD (Y/N)" GET ANSWER
  RETURN
ENDIF
STORE
   IF ANSWER O "Y"
   STORE " " TO MEMKEY
@ 7,1 SAY "ENTER THE RECORD KEY" GET MEMKEY
   READ
   SET INDEX TO A
   FIND SHEMEY
IF # <> 0

@ 9,1 SAY "RECORD ALREADY EXISTS WITH KEY="+MEMKEY
@ 11,1 SAY "TYPE ANY KEY TO CONTINUE"
   WAIT
LOOP
ENDIP
   SET INDEX TO
* Enter remainder of record here,
* in normal manner.
 ENDO
 INDEX ON <field name> TO A
INDEX ON <field name> TO B
INDEX ON <field name> TO C
```

In Example 3, SET INDEX TO A activates the index A causing it to become the primary index. The FIND which follows will then work correctly, assuming that MEMKEY contains an appropriate value for the index A. After the FIND statement has been executed, # will have the value, 0, if there is no record in file X with the value contained in MEMKEY. Otherwise, the value of # will be greater than 0. To add a new record to the file, first remove (deactivate) the index with the SET INDEX TO statement and then add the new record.

I recommend that you have both types of functions (interactive and batch) in any system that you build. This will allow users to decide for themselves which to use. If, for example, a data file and its associated index files have grown so large that it takes 2 minutes to enter a single record, and 10 minutes to reindex all of the files, the interactive function should be used for entering five or fewer records and the batch function for entering five or more records. In this case, five records is the break-even point. As the file sizes grow or shrink, the break-even point will probably change. RULE 4: Allow the users to choose interactive or batch entry of new records based upon the number of records to be entered.

In the next issue of M/SJ I will conclude my discussion of dBase speed-up techniques. In the meantime, if you have questions or topics that you would like to see discussed in this column drop me a line.

Nelson Dinerstein is an Associate Professor of Computer Science at Utah State University and an active consultant in database applications on micros. He has a Ph.D. in mathematics from the University of Utah. And, he is the author of 8 books on dBase-II/III, Framework, and Rbase 5000 applications.

## We are looking for retailers

Make room on your magazine rack for **Micro/Systems Journal**, to provide you with no-risk profits. We offer attractive discounts on a low-cost, fast-moving product that will bring customers into your store and enhance your system sales.

Call us today at (201) 522-9347 or write to: M/SJ, Box 1192, Mountainside, NJ 07092 for details.



# CP/M-80 C Programmers . . .

# Save time

... with the BDS C Compiler. Compile, link and execute *faster* than you ever thought possible!

If you're a C language programmer whose patience is wearing thin, who wants to spend your valuable time *programming* instead of twiddling your thumbs waiting for slow compilers, who just wants to work *fast*, then it's time you programmed with the BDS C Compiler.

BDS C is designed for CP/M-80 and provides users with quick, clean software development with emphasis on systems programming. BDS C features include:

- Ultra-fast compilation, linkage and execution that produce directly executable 8080/Z80 CP/M command files.
- A comprehensive debugger that traces program execution and interactively displays both local and external variables by name and proper type.
- Dynamic overlays that allow for runtime segmentation of programs too large to fit into memory.
- A 120-function library written in both C and assembly language with full source code.

#### Plus . . .

- A thorough, easy-to-read, 181-page user's manual complete with tutorials, hints, error messages and an easy-to-use index — it's the perfect manual for the beginner and the seasoned professional.
- An attractive selection of sample programs, including MODEMcompatible telecommunications, CP/M system utilities, games and more.
- A nationwide BDS C User's Group (\$10 membership fee — application included with package) that offers a newsletter, BDS C updates and access to public domain C utilities.

Reviewers everywhere have praised BDS C for its elegant operation and optimal use of CP/M resources. Above all, BDS C has been hailed for it's remarkable speed.

"I recommend both the language and the implementation by BDS very highly."

Tim Pugh, Jr. in Infoworld

"Performance: Excellent.
Documentation: Excellent.
Ease of Use: Excellent."

InfoWorld Software Report Card

"... a superior buy ..."

Van Court Hare in *Lifelines/The Software* . *Magazine* 

BYTE Magazine placed BDS C ahead of all other 8080/Z80 C compilers tested for fastest object-code execution with all available speed-up options in use. In addition, BDS C's speed of compilation was almost twice as fast as its closet competitor (benchmark for this test was the Sieve of Eratosthenes).

Don't waste another minute on a slow language processor. Order your BDS C Compiler today!

Complete Package (two 8" SSDD disks, 181-page manual): \$150
Free shipping on prepaid orders inside

VISA/MC, COD's, rush orders accepted.
Call for information on other disk formats.

# ] = **D**Software, Inc.

BDS C is designed for use with CP/M-80 operating systems, version 2.2. or higher. It is not currently available for CP/M-86 or MS-DOS.

BD Software, Inc. P.O. Box 2368 Cambridge, MA 02238 (617) 576-3828

# EARTH COMPUTERS PRESENTS: THE BEST OF BOTH WORLDS

# TURBOACCEL/286

Now you can increase the performance of your IBM PC or PC/XT up to 500% with TURBOACCEL/286, the first 80286 processor card under \$1000.

We started with an 8 MHz Intel 80286. Then packed 514K of 16-bit high speed RAM on board. Made it expandable. And left room for an 80287 math chip. But there's more.

The latest VSLI technology makes TURBOACCEL/286 far superior to 8086/186 accelerator boards. Our custom CMOS chip allows the 80286 to emulate the 8088, insuring software transparency and compatiblity.

So you just plug it in, turn it on and go. No special software. No programming. No communications problems. Just pure speed: TURBOACCEL/286.

All for only \$995. To order call (714) 964-5784.

# TURBOSLAVE/PC

Run over 2000 CP/M programs faster than on any other computer with TURBO-SLAVE/PC, the first Z-80H coprocessor for your IBM PC.

We use Zilog's 8MHz Z-80H. Include a CP/M emulator. Add on 128K RAM with parity, two RS-232 serial ports and full documentation to bring you the fastest, most versatile and reliable board of its kind.

Then we took it a step further. Under TurboDOS (optional) up to 16 TURBO-SLAVE/PC users can be linked to a single PC for true multiuser capabilities. And our open architecture and utilities make TURBOSLAVE/PC ideal for those who need a special purpose processor.

All for only \$495 (OEM/ISO discounts available).

So order your TURBO-SLAVE/PC by calling (714) 964-5784.



Dept. MP
P.O. Box 8067, Fountain Valley, CA 92728
TELEX: 910 997 6120 EARTH FV
FOR MORE INFORMATION AND QUANTITY DISCOUNTS
CALL (714) 964-5784



3915

\*1 piece; prices lower in quantity.



RESEARCH CORPORATION


(Disk drives not included)

5" Floppy \$100\* 2 ea. 5" Winchester \$199\*

3916F

8620 Roosevelt Ave./Visalia, CA 93291 209/651-1203





# **TurboCharge** Your 8086/8088 Computer

by Stephen Davis =

NEC recently announced a new family of processors- the V-Series. It is probable that all members of this family will eventually interest the computing world, especially the 32-bit supermicro V60. But as yet, only two members of the family currently exist in silicon, the V20 and V30. They should be of keen interest to owners of 8086- and 8088based personal computers.

The V20 and V30 carry the more formal part numbers uPD70108 and uPD70116, respectively (apparently, all NEC microprocessors carry the designation, uPD). These chips are pin-compatible replacements for the Intel 8088 and 8086. Far from being mere second sources of the same processor, these CMOS chips offer substantial improvements, both in terms of speed and instruction set. In addition, these processors can run 8080 code if desired! In this two part series, we will examine these improvements, citing benchmarks when appropriate. We will also look into how these improvements can be incorporated into existing 8086 or 8088 systems, including, but not limited to, the IBM PC and compatibles.

We will examine closely the 8-bit bussed V20 and compare it to the 8088. Likewise this comparison can be extended to the 16 bit bussed V30 and 8086. Differences between the two pairs of chips, when they exist, will be pointed out. In this discussion keep in mind that both the 8086 and 8088 processors are available from several second sources besides Intel; however, for our purposes differences between the various 8086/88 versions are minimal.

#### THE V20 vs THE 8088

The V20 has the same exact pin out

as the Intel 8088. NEC claims that there are no external electrical differences between the two chips. However, the chips differ internally in some significant ways.

The 8088 is known as an 8/16-bit processor, having a 16-bit word size, but an 8-bit external bus. The 8088 was designed to allow fir interfacing to 8-bit peripherals originally designed for the 8080 and Z80 microprocessors. (The 8086 is 16-bit both internally and externally.) The 8088 has 20 bits of address allowing for direct addressing of 1 megabyte of memory. Internally the 8088 is a microcoded machine, having a microcode word size of 21 bits. In a microcoded processor machine instructions are decoded and carried out by an internal program, known collectively as the microcode. It generally requires multiple microcode instructions to perform even the simplest machine instruction. Since each microcode instruction takes one clock cycle to perform, individual instructions may take many clock cycles to execute. As an extreme example, the MULtiply instruction takes more than 100 clock cycles to perform in the Intel chips.

To route data internally to the chip the 8088 has one 16-bit wide bus. Often extra clock cycles must be used in the 8088 to avoid collision of data on this internal bus. For example, in a compare (CMP) instruction, two 16-bit values must be passed to the ALU (arithmetic/logical unit) for comparison. These two values must be passed in 2 subsequent operations since only one value may be on the bus at one time, even if both are available simultaneously.

The V20 maintains two internal data busses. The second data bus is

used to advantage in logical comparison and arithmetic instructions to fetch the second argument while the first argument is being fetched on the primary data bus. This results in a savings of one clock cycle, a 33% improvement. In addition, subtraction and comparison instruction times are reduced.

The 8088 allows several addressing modes to be used with its instructions. This makes the chip easier to program, but resolving some of its addressing modes into an effective address can be complicated as some modes require up to four additions to come up with a physical address. The 8088 uses microcoded subroutines to resolve these addresses. Although invisible to the user, these microroutines add from 5 to 12 clock cycles (depending on the addressing mode used) to the number of cycles needed to execute a single assembler instruction.

The V20 does not use microcoded subroutines to calculate effective addresses. Rather the chip contains a special circuit called the Effective Address Generator (EAG) which can calculate any effective address in a constant 2 clock cycles. (Note: The addition of an EAG circuit is one of the important improvements in the later members of the 8086 family.)

In order to improve chip performance, the 8088 has a 4-byte prefetch queue (6 byte in the 8086). The Bus Interface Unit (BIU) section of the chip uses clock cycles during which the bus would otherwise be idle to prefetch the next instruction to be executed into a faster memory within the chip (this technique is known as pipelining and is practiced on most modern microprocessors). The BIU in the 8088 allows the Instruction Pointer

(IP) to "get ahead" of the Execution Unit, the part of the microprocessor which actually carries out the individual instructions. Thus, although we programmers think of the IP as pointing to the currently executing instruction, in fact the IP points to the next instruction to be prefetched, which may be several bytes ahead.

This works fine for instructions which don't use the instruction pointer, but jumps and loops are coded relative to the IP. For example, a jump instruction at address 1F0 codes a 'JMP 200' as 'jump forward 10 bytes'. Thus, whenever the execution unit encounters such an instruction, it must first back the IP up to the currently executing instruction (the jump, etc.) before it can calculate the target address.

The effect of this is easily seen in the conditional jump and loop instructions. The conditional jump instruction takes a modest 4 cycles if the jump is not taken. Here the instruction pointer is not backed up since no jump is performed. The same instruction takes a relatively long 16 cycles to perform if the jump is taken and the program counter must be recalculated.

(Notice that every instruction which changes the instruction pointer causes the contents of the prefetch queue to be flushed. This forces the next instruction to be fetched from external memory, slowing down its execution by several clock cycles. This effect does account for a part of the time difference in the conditional jump timings.)

In far CALLs and INTerrupts the target address is not coded relative to the IP, but instead absolutely. A far CALL to 100:100 would encode the address 100:100 literally, independent of its own address. In these cases, however, the IP must still be backed up so that it may be pushed onto the stack as the return address. Therefore, the effect in these cases is the same.

The V20 has a Prefetch Pointer separate from the instruction pointer for maintenance of the prefetch queue. The IP actually does point immediately after the instruction being executed just like we had always thought, while the prefetch pointer scouts out ahead for the next instructions. Thus, when a IP relative instruction is executed there is no need to back the IP up and that time is saved. For example, the V20 requires 50 clock cycles to perform an INT instruction, compared to the 8088's 63.

A further internal improvement of the V20 is the addition of two internal registers, allowing more efficient algorithms in the microcode for many instructions. The V20's string

instructions are roughly twice as fast, while its multiply and divide are up to three times as fast. Of all of the time improvements in this chip, the improvements in the multiply and divide have the potential for being the most significant, depending on the application. Since these are the longest instructions in the 8088's instruction set, in terms of time to execute, a 50% improvement may amount to many clock cycles. (It is not always obvious that your program is performing multiplies -- many high level language resolve matrix subscripts with MUL instructions.)

In addition to these timing improvements in the 8088 instructions, the V20 adds three sets of extra instructions to the 8088 instruction set. The first of these extensions are the 80186 extensions, which are also the only extensions available to the 80286 when left in real mode (the 80186 and 80286 are the next members of the Intel iAPX 86 family).

These include a PUSH/POP all (pushes/pops all registers in one instruction), an expanded class of rotate and shift instructions, a string OUT and IN (used with the repeat prefix REP) for faster CPU controlled I/O and a set of stack frame instructions useful primarily for higher level languages (see Table 1).

The PUSH/POP all instructions are quite handy for interrupt routines which must save off any registers they intend to use upon entry into the interrupt code and restore them upon exit. In the 8088 rotate and shift instructions may only specify the CL register or a 1 as the number of bit positions to rotate; no other constant is allowed. The extended V20 shifts allow any constant (or the

CL register). The string IN and OUTs allow driving I/O devices at the bandwidth of the bus under CPU control (as opposed to DMA). This is a respectable 2MB per second on an 8 MHz V30.

The 8088 has no instructions to manipulate any field smaller than a byte. The V20 corrects this limitation in the second set of extensions, which NEC calls the unique instructions. These include nibble (4-bit) and bit instructions (test, set, clear and complement) as well as a pair of new repeat prefixes (repeat while and until carry) and a second floating point prefix (see Table 2). This second prefix allows NEC to offer an extended set of floating point instructions with their own numerical coprocessor, due out the beginning of next year.

The final members of the instruction set are truly unique, not being present on any other common microprocessor. They are the "enter emulation" and "exit emulation" instructions. When, in what NEC calls emulation mode, a different set of microcode is executed by the V20/30. This new set of microcode allows the NEC chips to execute 8080 code!

In emulation mode the V20 continues to look externally like an 8088, but it no longer understands 8088 instructions. Internally it now becomes an 8080 8-bit microprocessor. With the proper interface code, any computer using this chip can run either 8086 code (MS-DOS, CPM86, etc.) or 8080 code (primarily CPM80). We will leave the detailed discussion of how this is done (along with examples of a BDOS to do this) to the second part of our two part

These internal improvements to the

#### TABLE 1 **EXTENDED INSTRUCTIONS**

(USING INTEL 80186/286 MNEMONICS) INSTRUCTION FUNCTION push an immediate value onto the stack PUSH immed16 **PUSHA** push all eight general registers POPA pop multiply memory with immediate value IMUL regl6, mem8, immed8 ,meml6,immedl6 and place result into regl6 SHL reg8 or 16, immed similar to normal shift left except that any value is allowed (not limited to CL or 1) SHR SAL SAR ROL ROR RCL RCR

INSB, INSW string input used with REP prefix (byte or word) OUTSB, OUTSW string output used with REP prefix (

ENTER immed16, immed8 sets up a stack frame for Pascal or ADA tears down a stack frame LEAVE BOUND regl6, mem block check an index against a memory block for range V20 have forced the internal microcode size to swell from the 8088's 21 bits to some 29 bits and the transistor count, a measure of the complexity of a chip, to almost double.

# ADDING THE V20/30 TO YOUR 8088/86 COMPUTER

Were it not for the external similarity of the V20 with the 8088 (and the V30 with the 8086), the discussion so far might be merely interesting but of no immediate use. However, since the NEC chips are pin compatible with the corresponding Intel part, anyone who owns a computer containing either of the Intel chips can have access to these improvements by merely replacing a microprocessor chip.

The V20 and V30 should work with Intel's 8087 Numerical Processor (NP). In this mode of course the new floating point instructions are not available, but the standard Intel set works the same. I did not have sufficient access to the Intel numerical processor to test this completely.

Note also that the NEC parts will cause problems in the TI Professional Computer and the Victor 9000. The TI uses some rather critical timing loops in its self test BIOS code. Due to the higher speed of the V30, the TI erroneously times out its hardware and will not complete boot up. The Victor will not format a diskette properly, again due to the processor's higher speed. The IBM PC and XT, Compaq Portable and Deskpro, Hyperion, Eagle PC, and Columbia are among those computers known to work properly with the NEC chip. Computers not on either list will probably work without problems.

When selecting the proper NEC chip for your computer you should first note whether your computer uses the 8088 or the 8086. Your documentation should make this clear in the technical specifications. You should next note the clock speed of your system. It will probably be either 4.77 MHz or around 8 MHz (the 8088-2 is the 8 MHz model). The NEC processors come in 5, 8, and 10 MHz versions. If your machine runs at 4.77 MHz, then the 5 MHz model is the one for you; if your system clock is between 5 and 8 MHz or if you have a switchable clock who's higher speed is in this range, then the 8 MHz model is the correct processor. If your processor runs faster then 8 MHz. you are safest ordering the 10MHz part.

NEC only guarantees a chip's rated speed if your computer's clock maintains a 50% duty cycle, the optimum for CMOS processors. If your computer runs with a 33% duty cycle clock, the optimum for NMOS chips, the V20/30 will probably work at its

# TABLE 2 NEC'S UNIQUE INSTRUCTIONS

INSTRUCTION	FUNCTION
INS reg8,reg8 reg8,immed4	transfers number of bits in second operand from least significant bits of AL into DS:[DI] with bit address in lower 4 bits of first operand; both DI and first operand are updated to point to next bit field
EXT ", "	inverse operation to that above
ADD4S SUB4S CMP4S	adds BCD number pointed at by SI to the BCD number pointed at by DI; length of two BCD numbers is in CL (max no. of digits is 254); sets flags subtracts similar to add above set flags as subtract above without saving results
ROL4 reg8	rotates left by 4 bits 8 bit register or memory location specified with lower 4 bits of AL register
ROR4 "	complimentary operation
TEST1 CL or immed3,reg8 CL or immed4,reg16 CL or immed3,mem8 CL or immed4.mem16	second argument is clear.
NOT1 " , " CLR1 " , " SET1 " , "	complement bit specified as above clear bit specified as above set bit specified as above
REPC REPNC	repeat while carry following string instruction repeat until carry " "
FPO2	prompts NEC numerical processor for unique NEC floating point op.s
BRKEM immed8	execute 8080 code pointed at by interrupt vector immed8 (not included in EXIND.INC - will be covered in part 2)

specified rating, but you might want to order the next faster chip just to be safe.

With this information in hand, you are now ready to order your V20 or V30. As of this writing, few computer retail outlets have these parts in stock. I did find two retailers handling the parts: Lolir Electronics, 13933 N. Central Expressway, Suite 212, Dallas, Tx 75243 (214-234-8032) and GFI Electronics, 1800 Avalon St., Olathe, KS 66062 (913-829-0157). The price for the 5 MHz V20 was \$24.95. Wherever you purchase yours, cost should be in the \$25 to \$35 range, depending on speed and whether ordering the V20 or V30.

To install the new chip, you will of course need to locate and remove your existing processor. Locating the chip is fairly straightforward: look for a 40 pin dual in-line package (DIP) with the designation 8088 or 8086 on it. In the case of IBM PC's and their clones, the 8088 is at the far rear of the board, immediatly in front of the keyboard connector. Before removing the old chip, note in which direction the half circle groove on top of the chip points. Removing the chip is best done with a

chip puller tool, but can be done by sliding a screwdriver up under the chip and carefully prying the chip up, being especially careful not to bend the chip legs.

To insert the new chip, set it down on top of the socket with each pin sitting in the slot into which it will be going. If one or more pins do not match the hole(s), bend them until all do. Be sure the chip is oriented with its half-circle groove facing the same as the old chip. Now carefully, but firmly, press the chip into the socket (be careful to support the other side of the board, if possible, to keep from bending it any more than is necessary).

#### **USING THE NEC V20/30**

Once you have installed your V20 or V30 in your system, you should notice some increase in speed. This increase will depend on what type of work you are doing and upon the configuration of your hardware. Programs which perform a lot of floppy disk I/O will not improve significantly. Programs which are not I/O bound and perform lots of calculations (multiplies and divides) will improve dramatically.

			TABLE	3			
			88 (4.77M	The state of the s		86 (7.14	
BENCHMARK	REPS	INTEL	NEC	%DIFF	INTEL	NEC	%DIFF
Sieve of Erastosthenes	10	3.9	3.7	5%	1.9	1.7	12%
Bench A + Bench B Bench E Bench F	50,000 5,000 20,000 20,000	2.0 7.2 10.6 10.9	1.8 6.8 7.9 10.3 (6.3)*	11% 6% 34% 6% (73%)*	1.0 3.4 6.3 5.1	0.8 3.0 4.6 4.5 (3.0)*	25% 13% 37% 13% (70%)*
Bench H Bench I Bench K	10,000 100 10,000	7.1 11.1 29.9	6.8 9.8 26.0 (18.0)*	4% 13% 15% (66%)*	3.5 6.0 15.8	3.1 4.6 12.8 (8.1)*	13% 30% 23% (95%)*
Filter ++	20,000	22.6	13.5	67%	13.0	6.7	94%

8088 times measured on an unmodified IBM PC; 8086 times on a Compaq DeskPro in "fast" mode

- \* = time when algorithm recoded to take advantage of NEC unique instructions
  + = benchmarks A thru K were selected in EDN Sept. '81 from a 1979 Carnegie
  Mellon study for comparing 8086, 68000 and 32016 microprocessors; these
  benchmarks were selected as being most applicable to microprocessors.
  Individual benchmarks measured:
  - Bench A interrupt response time Bench B - interrupt response time
  - Bench E string instruction performance
  - Bench F bit manipulation
  - Bench H linked list manipulation
  - Bench I quick sort
  - Bench K bit manipulation
- ++= filter benchmark selected from IEEE Micro 2/81 as being particularly advantageous for their microprocessors

To test the increase in speed I ran several benchmarks on an IBM PC (5MHz), and on a Compaq Deskpro (8MHz 8086), first with their standard Intel processors and then again with the NEC chips. The results of these timings appear in table 3. It should be noted that I had no problem in replacing the processors on either computer and neither system showed any signs of rejecting the foreign chip.

When interpreting the "percentage improvement" column of Table 3, keep in mind that this is the improvement of the NEC chip over the Intel chip. Thus a figure of 100% means that the NEC part performed the benchmark in one half the time, ie. twice as fast.

The first benchmark, the Sieve of Eratosthenes, is something of a standard, appearing in almost every discussion of compiler or processor speed. The sieve is small and easily reproduced on different processors, but does not test very many aspects of a chip. Nevertheless, the assembler source code for the sieve appears as program listing 1.

A further set of benchmarks was reproduced from an article appearing in EDN magazine, which compared the performances of several popular microprocessors. This bank of benchmarks tests various aspects of processor performance. In every case, the code for each benchmark was taken

directly from the article. In some cases, however, the benchmark could have been coded more efficiently using the NEC chip's instruction extensions. In these cases, the benchmarks were recoded using the more efficient instructions and rerun. These times appear after the times using only the "standard" 8086 instructions.

A final digital filter benchmark was selected from the IEEE's Micro magazine. This benchmark contains a high percentage of multiply and divide instructions to highlight the improvements in the V20 and V30. As expected the relative increase in performance was largest for this benchmark.

The improvement on the 8088 equipped PC was not large, in some cases hardly amounting to more than 5%. The improvement in the 8 MHz 8086 was much more substantial, averaging more in the 25 to 35%. This is primarily because in programs with long strings of simple to execute instructions, such as those in the sieve, the 8088 runs at roughly 90% bus utilization. It is very difficult for the V20 to get data in and out through this 8-bit bottleneck very much faster than the 8088 chip and thus the meager throughput improvement. The relatively greater improvement in the V30 is due to the wider bus being much less of a performance limiting factor.

However, for those who tend to run

programs which perform large amounts of math, such as spreadsheets without 8087 support, the improvements of even the V20 are substantial. This is equally true for those who code their own programs and are willing to make use of the V20/30 extensions.

To easily quantify your throughput increase, a benchmark program called CPU was adapted from a public domain program of the same name (see Program 2). Run this program before installing the NEC chip to get a reference for your system. The program compares the speed of your system against and IBM PC. You will get a time to execute (10 seconds on the PC) and an effective clock speed - that is, your PC runs as fast as an IBM PC with this speed clock. Rerunning the benchmark with the NEC part should result in shorter times and a faster effective clock speed. Notice that your clock speed has not changed, only the effective clock speed -- the difference is due to the NEC using fewer cycles to perform the same instructions.

Picking the instruction mix to use in the timing loop of CPU is a difficult thing. The increase in throughput using NEC CPUs can vary anywhere from near 0%, if only simple instructions are used, to more than 100% if multiplies and divides are present. I have tried to pick a mix which accurately reflects the types of instructions I code. You may want to change the instruction mix to fit the types of programs you run.

To do this, with the Intel part still in place, change the instruction mix in the timing loop to whatever you prefer. Adjust the number of iterations of the timing loop until you get the same value for clock speed that you got when you ran my mix (4.77 for the IBM PC). When you now install the NEC chip rerun the program to get an accurate measure of how much improvement you should expect. Including lots of string instructions or multiplies in your instruction mix will favor the NEC; lots of simple instruction will minimize the improvement of the NEC.

#### **USING THE NEC INSTRUCTIONS**

Programs which you buy or download from bulletin boards will continue to use only 8086/88 instructions and so, unless you write your own assembler programs, you cannot expect to see any improvement from the extended instruction set. However, if you do write some of your own programs, you may want to use some the improved instructions.

If you own a later copy of Microsoft's MASM assembler, simply specifying the .186 or the .286C pseudo-op at the top of your program will allow you access to the extended

instructions (but not the unique instructions). The Microsoft assembler manual, as well as Intel publications, describe the proper format for these instructions, so I will not describe them in detail here. A list of these instructions appears in Table 1. Programs using the extended instructions will also execute properly on 80186 and 80286 equipped

computers.

The unique instructions defined by NEC fall into several related groups. The first group is comprised of the variable length bit field operations, INS (insert) and EXT (extract). The insert instruction transfers the least significant bits from the AX register to the address pointed at by DS:DI. The starting bit position in the memory location is specified by the first argument, which must be a register, and the number of bits transfered by the second argument, which may be either a register or an immediate value. The bit fields may cross from one byte or word to the next. The first argument and the DI register are updated after each transfer. The extract instruction performs the same function in the opposite direction. This instruction pair allows for efficient packing and unpacking from a structure of fields which are not an even 8 or 16-bits.

Also provided are the single bit instructions, TEST1 (test), NOT1 (complement), CLR1 (clear bit), and SET1 (set bit). The test bit instruction sets the Z flag if the specified bit is a 0 and clears the Z flag if not. All four of the above instructions specify a bit position in a byte or word field. The bit position is in the first argument and is either an immediate value or else the CL register. The word or byte in the second argument can be any valid reference: register, variable, or indexed

location.

Three operations are included in the packed BCD group: ADD4S, SUB4S and CMP4S. Each of these operate on the BCD number pointed at by the DI register with the BCD number pointed at by the SI register. The number of BCD digits is specified by the CL register. These operations set the overflow, carry and zero flags, but if the number of digits is odd, the zero flag is not set correctly. An extra set of BCD rotate instructions, ROL4 and ROR4, rotates the 8-bit register or memory location specified by the single argument through the least significant 4 bits of the AX register. This instruction group allows efficient BCD algorithms to be implemented.

Two new prefixes to string instructions are added with the unique instructions: REPC (repeat as long as

#### **NEC VERSUS INTEL**

The similarities between NEC's uPD70108/116 and Intel's 8086/88 microprocessors did not go unnoticed by either company. Before introducing the 108 and 116, NEC asked the U.S. District Court in December of 1984 to rule that the chips' microcode did not infringe upon Intel's copyrighted 8086/88 microcode (past rulings had made it clear that the underlying hardware was neither copyrightable nor patentable). Intel responded by suing NEC in February of 85 for copyright violation. Intel's suit must have been anticipated by NEC's engineers for some time, since NEC had already gone to some pains to build a defense for their chip.

First, NEC introduced these chips as members of the newly announced V-Series of microprocessors and refer to them as the V20 and V30. Other members of the V-Series do not directly resemble any existing microprocessors. Secondly, in its instruction set descriptions, NEC is careful to call its 80186 compatible "extended instructions the instructions", while designating the bit instructions (not present in any of Intel's chips) as the "unique instructions". This NEC does without ever mentioning the 80186.

Perhaps even more damning, is NEC's access to internal documentation on the 8086. As a contracted second source for the Intel processors, NEC would have had detailed drawings and perhaps even microcode listings at its disposal when designing the V20 and V30.

NEC does have some real defenses built right into the chip. NEC added a set of instructions to their processors not present on any Intel processor, including an emulation mode not present on any other common microprocessor. NEC improved the hardware by introducing a dual rail internal bus, hardware calculation of effective address (which the Intel 80186 has but not the 8086) and an extra prefetch pointer to reduce the penalty of JUMPs and CALLs. These improvements result in increased CPU throughput by reducing the number of clock cycles required to perform most instructions. Further, the internal word size of the V20 and V30 processors was increased to 29 bits vs. the 8086 and 8088's 21 bits.

NEC may or may not win its case in district court, but no matter what the decision, the case will undoubtedly end up in the Supreme Court. By the time a decision is eventually handed down, it might well be a moot as the 8086/88 processor is already in the autumn years of its existence. In late April, Intel raised the stakes by asking for a summary judgement on the issue of whether microcode is copyrightable (a recent decision in the case of Apple vs Franklin established that software is copyrightable, but this decision probably does not apply to microcode). With that move the case took on an importance far more important than the original question, one which will have long reaching effects on the entire semiconductor industry.

carry set) and REPNC (repeat until carry set). An extra floating point instruction is included for eventual use with the NEC numerical processor to be introduced later.

The NEC's unique instructions are summarized in Table 2. If you would like to use these unique instructions and are using the popular Microsoft MacroAssembler, including the macro definition file EXTND.INC (Program 3) at the beginning of your program will define the unique instructions for you. (This is the same macroassembler sold and endorsed by the MS-DOS personal computers' manufacturers, including IBM.) Assembling a program which uses unique instructions can be done on either an Intel or NEC microprocessor, but of course, the resulting program will only run properly on the NEC chip.

The reader will probably be struck by the complexity of these macro definitions; this is primarily due to the severely limited macro capabilities of the Microsoft assembler. An example subroutine has been provided in program 4 showing usage of the unique instruction set.

Notice that the assembler limitations resulted in two concessions. As with all memory references, NEC allows segment overrides to be added to memory references in unique instructions. The macros provided do not allow adding a segment override directly to a memory reference. Generally a segment override can be avoided, but you can specify a segment with the override macros provided. Unlike normal segment overrides, these macros precede the instruction. Thus, instead of coding 'TEST1 CL, CS:memory\_loc', you would need to code 'CS\_TEST1 CL, memory\_loc'. If you prefer, you can use these segment override macros for all instructions, not only the unique opcodes.

Secondly, I was forced to code the bit instructions with the arguments in reverse order from that specified by NEC. Thus, where NEC specifies TEST1 AX,CL, I was forced to use TEST1 CL,AX.

Since incorrectly coding a unique instruction might lead to completely misleading error messages in the macro expansion, the macros check all arguments to the instructions for proper type. If a type is wrong, the offending argument is displayed on the listing along with a comment explaining the problem and an *Improper syntax* error message.

A special macro has also been included for Intel compatibility. This instruction macro, called J\_NOT\_NEC, checks the processor upon which it is being run to determine whether it is an Intel or an NEC part. If it is the NEC part, the jump is not taken; if it is an Intel processor, the jump is performed. This allows the programmer to code sections both with and without the NEC extensions. Such programs use the faster, more convenient NEC instructions when possible, but continue to work, albeit more slowly, when executed on Intel processors.


The emulation instructions are not defined in EXTND INC as they cannot be executed like normal instructions without going into 8080 mode. This entire subject will be dealt with in Part 2 of this series.

A second macro definition file has also been provided for Intel's assembler as Program Listing 4. This assembler is superior to Microsoft's but, due to its exorbitant price plus Intel's marketing policy, is almost unknown. These macro definitions are much more straight forward due to that assembler's extensive macro capabilities. These macros perform more or less identically to those above except for the absence of the peculiarities noted in EXTND.INC.

When disassembling a program with MS-DOS's DEBUG, the debugger will not disassemble the extended and unique instructions correctly. Attempting to disassemble them with the U command will result in some garbaged instructions at, and immediately after, the NEC instruction. This does not mean that the instruction is encoded incorrectly, so this is a big nuisance when debugging. (The debugger provided with MS-DOS 3.0 and later does handle the extended instructions properly.)

Several users groups are beginning to spring up around the country to offer support for the V20 and V30. This

#### 4 MHZ ON YOUR Z80 IS LIKE DRIVING 40 ON THE FREEWAY, GO 60 INSTEAD!



#### SERVO 8 HIGH PERFORMANCE 6 MHZ SINGLE BOARD COMPUTER

- 6 MHZ Z80B CPU RUNS AT FULL SPEED WITH NO WAIT STATES
- FOUR LAYER BOARD (5.75" x 8") CAN MOUNT DIRECTLY TO MINIFLOPPY
- POWER REQUIRED 5 VOLTS AT 1.4 AMPS. NO OTHER VOLTAGES NEEDED
- UNIQUE FLOPPY CONTROLLER WITH AUTOMATIC SELF-ADJUSTMENT (NO POTS) FOR; 3.5" DRIVES, 5.25" DRIVES, 8" DRIVES, 1.6 MB 5.25" DRIVES
- CONFIGURATION MANAGEMENT UTILITY INCLUDED ALLOWS EASY MENU-DRIVEN SELECTION OF OVER 50 DIFFERENT FLOPPY AND WINCHESTER FORMATS AS WELL AS BAUD RATES, PRINTER PORT SELECTION AND TURN-KEY AUTOLOAD
- S.A.S.I. (SCSI) BUS FOR WINCHESTER CONTROLLER (XEBEC 1410)
- TWO RS232 PORTS WITH SOFTWARE SELECTABLE RATES 300 TO 153.6K BAUD
- STANDARD CENTRONICS TYPE PARALLEL PRINTER PORT
- 2K EPROM WITH AUTO SELECTION FOR BOOTSTRAP (FLOPPY OR WINCHESTER)
- 64K 150NS DYNAMIC RAM WITH 128K EXPANSION AVAILABLE
- 50 PIN SYSTEM EXPANSION BUS WITH Z80 TERMS PLUS ADDITIONAL TERMS
- REAL TIME CLOCK, TENTHS OF SECONDS, SECONDS, MINUTES, DAYS, WEEKS
- NOT A TOY, SERVO USES MIL-SPEC OR INDUSTRIAL GRADE PREMIUM PARTS
- A & T SERVO 8 COMPUTER \$389 FOR CP/M ADD \$70 VISA M/C COD
- CP/M V2.2 CBIOS SOURCES \$50; INCLUDES WINCHESTER FORMATTER, EPROM, CBIOS (Z80 CODE), CONFIGURATION UTILITY (TURBO PASCAL CODE)
- SERVO EXPANSION BOARD WITH 128K ADDITIONAL RAM, CLOCK/CALENDAR WITH BATTERY BACKUP, TWO ADDITIONAL SERIAL PORTS, \$266
- SERVO CONTROL INTERFACE WITH 24 ANALOG INPUTS AND 8 ANALOG OUTPUTS (12 BIT ADC, DAC) PLUS 16 DIGITAL INPUTS, 64 DIGITAL OUTPUTS \$495



SERVO COMPUTER CORPORATION 360B N. ELLENSBURG ST. BOX 566 GOLD BEACH, OREGON 97444 (503) 247-2021

effort is being encouraged and supported by NEC. Already a version of DEBUG which understands and supports the NEC unique (and extended instructions) is available in the public domain. If you would like a copy of this debugger, send your name and address plus \$10 to cover postage, disks, mailers, etc. to: Stephen R. Davis, Route 5 Box 107K, Greenville, Tx 75401. This disk also includes source and executable code for all benchmarks mentioned in the article, source files for all listings appearing in both Parts 1 and 2, sample 8080 programs which run on

the V20/30, etc. I will also include the numbers and addresses of any support groups.

#### CONCLUSION

The NEC V20/30 microprocessor provides a means of turbo charging your conventional 8086/8088 personal computer both in terms of speed and in terms of instruction set. Although the improvement may not come close to the improvements claimed for some of the add-on turbo cards, neither is the rather modest \$25 cost close to their price.

		PROGRAM	1 LISTING	;HERE I		IG TIMING LOOP	
9	Sieve o	of Erasthosthenes			XOR MOV	AX,AX DX,TEN	
;	Stepher	R. Davis		OUTERLO		СХ,03В84Н	;THIS NUMBER MUST BE AD-
NTIMES	EQU	8190	;STANDARD SIZE	TIMERLO	Y)P•		;JUSTED FOR DIFFERENT MIXES
NLOOPS	EQU	10	;TEN ITERATIONS STANDARD	;MY MI	OF REP		FUL INSTRUCTIONS —
CSEG		PUBLIC PARA CS:CSEG,DS:CSEG,I	ES:CSEG	TO AD	JUST CON	IDE HIS OWN AND I STANT ABOVE FOR ! S IN LOOP	REASSEMBLE, BEING CAREFUL ROTAL NUMBER
	ODC	100н			MOV	AX,BX	REGISTER TO REGISTER MOVE
START:	ORG	1001			MOV	AX,BX AX,BX	; (FAR AND AWAY MOST COMMON)
	MOA	TOOD OWN NITOODS	;DON'T CONFUSE WITH INTERRUPTS ;INIT LOOP COUNTER		MOV	AX,BX AX,BX	
OUTER I		LOF_CN1,NLOOPS	, INII DOOF COONTER		MOV	AX,BX	
_	XOR MOV	AX,AX DI,OFFSET ARRAY	;FIRST ZERO OUT FLAG ARRAY		MOV	AX,10[BX] AX,10[BX]	; COMPLEX ADDRESSING ; (PRETTY COMMON)
	MOV	CX,NTIMES/2			MOV	AX,10[BX]	, (Halli coraci)
	CLD REP	STOSW			MOV	AX,10[BX]	;REG - REG ARITHMETIC
			; NOW COUNT THE PRIMES		ADD	AX,AX AX,10	REG - IMMED ARITHMETIC
	XOR XOR	DX,DX BX,BX	; KEEP THE COUNT IN DX ; START AT SUBSCRIPT 0		PUSH	CX CL,5	; PUSH (POP FOLLOWS) ARE COMMON
	MOV	CX,NTIMES	GET THE LOOP COUNT		MOV SHL	AX,CL	
INNER	MOV	DI,CX			POP	CX	MIDED CALLE / TROOP CHOUSE ALSO
INNER	CMP	BYTE PTR ARRAY[	BX],0		CALL		THESE CALLS/JUMPS SHOULD ALSO FAVOR NEC
	JNZ MOV	SKIP AROUND		Dynage y	JMP	CONTINUE	
	ADD	AX,BX AX,BX		-	RET	PROC NEAR	
	ADD	AX,3		CONTINU	OUTINE :	ENDP	
	VOM	PRIME, AX SI, BX	NOW MARK OUT MULTIPLES	00111111	LOOP	TIMERLOOP	
	ADD	SI,AX			DEC JNZ	DX OUTERLOOP	
MARK_O	MOV	BYTE PTR ARRAY	SI],0FFH ;MARK THIS MULTIPLE OUT	; NOW GE	T TIME I	AGAIN (AFTER LOCI AH,2CH	?)
	ADD	SI,AX		.077	INT	21H	
	JNA	SI,DI MARK OUT	;IS THAT IT?	; AND OU	CONVERT TPUT IN	ASCII FORM	SPEED RELATIVE TO 8088
	INC	DX -	; INCREMENT PRIME NUMBER COUNT		MOV	AX, HUNDRED DH	
SKIP_A	ROUND: INC	BX			MOA	DH,0	
	LOOP	INNER LOOP			ADD MOV	AX,DX BX,AX	
	MOV DEC	COUNT, DX LOOP CNT	; NOW COUNT IS IN DX REGISTER ; DO IT 10 TIMES		MOV	DX,TIME1 AX,HUNDRED	
	JNZ	OUTER LOOP			IMUL	DH	
*DEFIN	INT E OUR VA	20H RIABLES DOWN HERE	;OK STOP NOW		MOV ADD	DH,0 AX,DX	
LOOP_C		DW 0			JNB	BX,AX SKIP	
PRIME		DW 0		SKIP:	ADD	BX,1770H	
ARRAY CSEG	ENDS	DB NTIMES DUP (	0)	Diaz.	MOV	AX,BX	
CSEG	END	START			MOV	TIME2, BX BP, OFFSET VALUE	21
					CWD	BX,THOUSAND	
		PROGRAM	2 LISTING		IDIV	BX CONVERT2NUM	;CONVERT FIRST VALUE & STORE
TITLE	CPU				MOV	BX, HUNDRED	HUNDREDS DIGIT
;CPU WA	S TAKEN	FROM PUBLIC DOMAI	N AND MODIFIED TO PROVIDE		CMD	AX,DX	
			X FOR QUANTIFYING SPEED COMPUTER IN TERMS OF STANDARD		CALL	BX CONVERT2NUM	
			CLOCK RATE (I.E. YOUR COMPUTER		INC MOV	BP BX,TEN	TENS DIGIT
; RUNS A	S FAST A	S AN IBM PC WITH	FOLLOWING CLOCK RATE)		MOV	AX,DX	, IERO DIGIT
LF	EQU	HA0			CWD IDIV	BX	
CR HUNDRED	EQU	ODH	•		CALL MOV	CONVERT2NUM AX,DX	ONES DIGIT
THOUSAN		64H 3E8H			CALL	CONVERT2NUM	, on D Didii
TEN	EQU	0AH			MOV	AH,9 DX,OFFSET RES N	ISG
CODE	SEGMENT				INT	21H	
			S:CODE,ES:NOTHING		MOV	AX,12A2H/TEN	; CALCULATE EFFECTIVE CLOCK RATE
	ORG	100Н			MOV	BX,TIME2	
;FIRST	OUTPUT A	'WAIT A MINUTE'	MESSAGE & THEN GET TIME		MOV	BY BP,OFFSET VALUE	2
START:					MOV	CONVERT2NUM AX,DX	;TENS DIGIT
	MOV	AH,9	ICC.		MOV	CX, TEN	
	MOV	DX,OFFSET INIT M	53		MUL	CX BX	
	MOA	AH,2CH			CALL	CONVERT2NUM	ONES DIGIT
	MOV	21H TIME1,DX			MOV	BP AX,DX	
	STI	• · · · · · · · · · · · · · · · · · · ·	;BE SURE CLOCK IS RUNNING		MUL	CX	

# 

LOMAS DATA PRODUCTS PRESENTS:

#### IBM-PC COMPATIBILITY FOR ONLY

LDP is offering a compatibility upgrade package to convert your current \$100 BUS system quickly and easily to IBM-PC compatibility. This upgrade includes the high performance THUNDER 186 and COLOR MAGIC, IBM-PC compatible color graphics board. You get 10 Mhz 8086 performance, 256K bytes of no wait state RAM, two serial ports and a parallel printer port. No other \$100 bus boards are required. Included with this set is the advanced

compatibility and multitasking to the system. This board out performs the IBM-PC by a three to one margin. Gain IBM-PC compatibility without sacrificing S100 bus compatibility.

THUNDER186/COLOR MAGIC SET ..... \$1749.00

\*User supplied keyboard and monitor required.





#### IBM COMPATIBLE \$100 **BUS COLOR GRAPHICS**

LOMAS DATA PRODUCTS presents COLOR MAGIC, the most complete compatibility solution for S100 bus computer products. COLOR MAGIC includes three major hardware subfunctions which allow it to emulate the IBM-PC: An entirely compatible video function, an IBM-PC keyboard interface and an IBM-PC compatible timer interface including IBM-PC sound compatibility. HOW COMPATIBLE IS IT? Currently we are running MICROSOFT's FLIGHT SIMULATOR recognized as one of the severest tests of compatibility. We can also directly boot PC-DOS for the IBM-PC with no alterations. Other programs which have been tested and function without problems are: LOTUS 1-2-3, DBASE III, WORDSTAR and VOLKSWRITER.

COLOR MAGIC (16K byte version) .. \$595.00

■THUNDER 186 single board computer provides a high performance 16 bit computer all on one board. It is an ideal companion to the COLOR MAGIC to provide a low cost, high performance IBM-PC compatible system. The 8Mhz 80186 offers 10Mhz 8086 performance. THUNDER 186 provides all the components necessary to form a complete system including: 256K bytes of no wait-state RAM, 2 serial ports, a parallel printer port, high performance floppy disk controller controls both 51/4" and 8" drives simultaneously, full IEEE 696 (S100) bus for system expansion. The COLOR MAGIC and THUNDER 186 combine to provide performance you won't find in other compatibles. The price includes the powerful Concurrent DOS operating system.

THUNDER 186 ......\$1195.00

■NV-DISK is a solid state memory with software to emulate a disk drive under MS-DOS, Concurrent DOS, and CP/M-86. NV-DISK is entirely COMPUPRO software compatible allowing COMPUPRO users to take advantage of the lower cost and battery protection support of-fered by NV-DISK. It offers the advantage of high speed access and no moving parts. It can be battery protected to allow data to stay even while powered down. The board is available in either 512K or 2 Megabyte configurations and multiple boards may be used to create disk drives with up to 16 Megabytes of storage.

NV-DISK 512K, \$595.00 2 MBYTE, \$1695.00

■MEGARAM is a high density, high performance dynamic RAM board with up to two Megabytes of storage. Megaram offers no wait state performance in 8086 systems with up to 10 Mhz processors at a fraction of the cost of comparable performance static RAM.

1/2 MBYTE, \$749.00 ...... 1 MBYTE, \$1095.00 2 MBYTE, \$1795.00

IBM-PC COMPATIBLE S100-BUS SYSTEM

LOMAS DATA PRODUCTS offers IBM-PC compatible systems with performance far exceeding that available from IBM. You can purchase systems offering performance of an eight Mhz 8086 or up the performance of an 8Mhz 80286. Each system is capable of supporting 8Mhz math coprocessors. Our 8Mhz 80286 system offers IBM-PC compatibility while offering up to 2 times the performance of the IBM-PC-AT. For applications where PC compatibility is desirable but higher performance is a benefit or requirement LDP offers the only viable solution.

#### WHO IS LOMAS DATA PRODUCTS...

LOMAS DATA PRODUCTS has been shipping 16 bit microprocessor S100 bus products for five years. We have earned a strong reputation for reliability and performance over these five years. We were running MS-DOS (SCP-DOS/ PC-DOS) before IBM knew the operating system existed. We offer a wide range of 16 bit operating systems including MS-DOS, CP/M-86, CONCURRENT CP/M-86 and CONCUR-RENT DOS. All our products are backed by a one year guarantee. We offer no 8 bit products and concentrate entirely on high performance 16 bit systems. If you are looking for the highest performance possible on the \$100 bus, you can be sure LOMAS DATA PRODUCTS offers it.

Dealer inquiries invited.

MS-DOS, trademark of Microsoft PC-DOS, trademark of IBM Concurrent CP/M-86, concurrent DOS, trademark of Digital Research

## LOMAS DATA PRODUCTS, INC

182 CEDAR HILL ROAD, MARLBORO, MASSACHUSETTS 01752 🗆 TELEPHONE: (617) 460-0333 🗆 TELEX: 4996272 For orders outside the U.S., contact our exclusive dealers: 

Australia - LAMRON PTY, LTD., (02) 808-3666 

Malaysia - EXA COMPUTER (m) SENDIRIAN BERHAD, 795284 

England - RATIONAL SYSTEMS, 0908-613209 or 0908-611349; SHARPBORN

LTD., 018764559.

```
OK WE CAN NOW BEGIN DEFINING NEC UNIQUE INSTRUCTIONS
              DIV
              CALL.
                          CONVERT2NUM
                                                                                                  THE BCD INSTRUCTIONS
                                                               TENTHS DIGIT
              MOV
                                                                                                              THESE HAVE NO ARGUMENTS, SO JUST PUT OPCODE
                          AX,DX
              MUL
                                                                                                  ADD4S
                                                                                                              MACRO
             DIV
                         BX
                                                                                                                           DB
                                                                                                                                       OFH.20H
                          CONVERT2NUM
                                                                                                              ENDM
             CALL
                                                               ; HUNDRETHS DIGIT
              MOV
                                                                                                              MACRO
                                                                                                  SUB4S
             MOV
                          DX, OFFSET RES MSG2
                                                                                                                           DB
                                                                                                                                       OFH, 22H
              INT
                          21H
                         AH,4CH
21H
                                                                                                              ENDM
             MOV
                                                   ; TERMINATE
              INT
 CONVERT2NUM:
                                                                                                  CMP4S
                                                                                                              MACRO
                         AL,30H ;'0'
[BP+0],AL
                                                                                                                           DB
                                                                                                                                       OFH, 26H
             OR
             MOV
                                                                                                              ENDM
             TNC
             RET
                                                                                                  ; THE BIT FIELD INSTRUCTIONS-
                                                                                                         THESE ALLOW EITHER 2 1-BYTE REGISTERS OR ELSE
A BYTE REGISTER & AN IMMEDIATE BYTE VALUE.
 TIMEL
 TIME2
             DW
                         0000
                         EQU $
'CPU SPEED CHECKER ',2CH,' please w'
'ait...',CR,LF,CR,LF
'$'
                                                                                                          HERE WE CAN DO ALMOST COMPLETE ERROR
 INIT MSG
                                                                                                         CHECKING BECAUSE OF SIMPLE ARGUMENT TYPES. DEFINE A TEMPLATE TO DO THAT.
             DB
             DB
                          'Execution time should be 10.00 secs on a '4.77 Mhz 8088', CR, LF with no WAITs on RAM access', CR, LF
 RES MSG DB
                                                                                                  BIT FIELD MACRO OC, ARG1, ARG2
             DB
                                                                                                      SET TYPE ARG1 ;; CHECK ARGUMENT 1 FOR VALIDITY (REG8)
IF TYPE OF ARG - 101H
             DB
                          'Actual execution time here was
             DB
 VALUE1
             DB
                         seconds',CR,LF
                                                                                                                         ARG1 ; ARGUMENT MUST BE BYTE REGISTER
             DB
                         SEQU $ 'Effective 8088 clock speed = '00.00' Mhz',CR,LF
RES MSG2
                                                                                                      ENDIF
             DB
                                                                                                      OPCODE = OC
 VALUE2
             DB
             DB
                                                                                                               SET TYPE ARG2 ;; NOW CHECK ARGUMENT 2 (REG8 OR IMM8) IFE TYPE OF ARG
             DB
CODE
             ENDS
                                                                                                                           OPCODE = OPCODE + 8
                                                                                                                                                                ;; IMMEDIATE ARG
                                                                                                                ELSE
                                                                                                                           IF TYPE OF ARG-101H
                                                                                                                                                                ;; CHECK FOR REG8
                                                                                                                                  ARG2 ARGUMENT MUST BE BYTE REG OR IMMED
                                                                                                                                  .OK == 0
                        PROGRAM 3 LISTING
                                                                                                                           ENDIF
                                                                                                               ENDIF
    EXTND. INC
            J.INC — ;;DONT BORE POEPLE WITH EXPANSION IF1 ; WE NEED ONLY INVOLVE PASS 1 WRITTEN FOR MICROSOFT ASSEMBLER TO DEFINE UNIQUE INSTRUCTIONS IN NBC'S PD70108/PD70116 MICROPROCESSOR. INCLUDE THIS FILE IN YOUR PROCRAM WITHIN ANY SECMENT DEFINITION BEFORE USING NBC INSTRUCTIONS; E.G.
                                                                                                      ENDIF
                                                                                                      TF OK
                                                                                                                                       ;; IF ARGUMENTS OK, BUILD INSTR.
                                                                                                                           0FH
                                                                                                                DB
                                                                                                                          OPCODE
                                                                                                                IFE TYPE OF ARG
DB 0COH+@&ARG1 ;; IMMED8 TYPE SECOND ARG
 CSEC
            SEGMENT PUBLIC PARA
ASSUME CS:CSEG,DS:CSEG,SS:CSEG
                                                                                                                           DB ARG2
                                                                                                                ELSE
                                                                                                                           DB OCOH+(@&ARG2 SHL 3)+@&ARG1 ;; REG8 TYPE 2ND ARG
            INCLUDE EXTND. INC
                                                                                                                ENDIF
                                                                                                       ENDIF
START:
                                                                                                       ENDM
             CETC.
                                                                                                  ; INS-
            WE NEED TO DEFINE SOME LABELS TO HELP DIFFERENTIATE BETWEEN 8-BIT REGISTER ARG.S & 16-BIT REGISTER ARG.S TO GIVE REGISTER ARG.S TO OUR MACROS & TO GIVE REGISTERS VALUES TO BUILD INSTRUCTIONS
                                                                                                                    ARG1,ARG2
BIT_FIELD 31H,ARG1,ARG2
                                                                                                  INS MACRO
                                                                                                        ENDM
            .VAL = 0
IRPC Z,ACDB
= .VAL
.VAL = .VAL + 1
ENDM
                                                                                                  EXT-
                        Z,ACDB ;; DEFINE FIRST 4 16-BIT REGGIES
0&Z&X
                                                                                                  EXT MACRO
                                                                                                                    ARG1, ARG2
                                                                                                                    BIT FIELD 33H, ARG1, ARG2
                                                                                                        ENDM
            VAL
IRPC
= VAL
= VAL +
                        = 0
Z,ACDB
                                        :: DEFINE ALL OF 8-BIT REGISTERS
                                                                                                  NOW BIT INSTRUCTIONS
                                                                                                  ;NOW BIT INSTRUCTIONS
;BIT INSTRUCTIONS HAVE A COMPLICATED STRUCTURE, ALLOWING
;EITHER CL OR ELSE AN IMMED VALUE FOLLOWED BY ANY REG. OR
;MEMORY ;REFERENCE (IT WAS NECESSARY TO REVERSE ARGUMENTS
;FROM NEC'S ;DEFINITION BECAUSE OF COMPLESITY OF ADDRESS-
;ING MODES ALLOWED. THIS TEMPLATE BUILDS USES 'INC' IN-
;STRUCTION TO BUILD MORE COMPLICATED ADDRESSING MODES FOR
;IT (THE OPCODE OF INC INSTRUCTION IS OVERWRITTEN WITH
;PROPER CODE AFTER ASSEMBLER GENERATES IT)
            VAL
                      .VAL + 1
SET TYPE -
            GIVEN AN ARGUMENT, SETS VARIABLE 'TYPE OF ARG' TO
                              IF IT IS AN IMMEDIATE VALUE
                        1 2
                                                BYTE VARIABLE REFERENCE
                                                                                                              MACRO OC, ARG1, ARG2, ARG3, ARG4
LOCAL OPC, CONT
                                                 WORD VARIABLE
                     101
                                                 BYTE REGISTER
                                                                                                              OPCODE = OC
                     102
                                                 WORD REGISTER
                                                                                                              _{\circ}OK = 1
                                                 BYTE PTR TYPE REFERENCE
                                                 WORD PIR TYPE REFERENCE
                                                                                                              IFDIF <ARG1>, <CL>
                                                                                                                                              ;;1ST ARG MUST BE CL OR IMMED
                                                                                                                    SET TYPE ARGI
IF TYPE OF ARG
ARGI ; ARGUMENT MUST BE CL OR IMMEDIATE VALUE
.OK = 0
SET TYPE MACRO ARG
     IFIDN <ARG>, <BYTE>
TYPE OF ARG = 201H
      ELSE
                                                                                                                    ELSE
            IFIDN <ARG>, <WORD>
TYPE OF ARG = 202H
                                                                                                                          OPCODE=OPCODE+8;; IF NOT CL, SET CL BIT IN OPCODE
                                                                                                                          ENDIF
            ELSE
                                                                                                              ENDIF
                  TYPE OF ARG = TYPE ARG
                                                                                                              IF OK
                  IFE TYPE OF ARG


IFDEF .&ARG

TYPE OF ARG = TYPE .&ARG
                                                                                                                          SET TYPE ARG2
                                                                                                                          IFE TYPE OF ARG ;; 2ND ARG ANYTHING BUT IMMED ARGZ ; ARGUMENT MAY NOT BE IMMED. VALUE
                                IF TYPE OF ARG
TYPE OF ARG = TYPE OF ARG + 100H
                                                                                                                                       .OK = 0
      ENDIF
ENDIF
ENDIF
ENDIF
                                ENDIF
                                                                                                                          IFE (TYPE OF ARG-2H) MOD 100H ;; IF MEM16 OR REG16 ;; SET W BIT IN OPCODE
                                                                                                                                      OPCODE = OPCODE + 1
                                                                                                                          ENDIF
                                                                                                              ENDIF
```


```
IF
               .OK
                                                                                                 MACRO ARG1, ARG2, ARG3, ARG4, ARG5
               IFE (TYPE_OF_ARG-102H);;FOR REG16 WE MUST BUILD INSTR
                                                                                                 DB
                                                                                                           36H
                          DE OPCODE
                                                                                                 ARG1
                                                                                                           ARG2, ARG3, ARG4, ARG5
                                                                                      ;J NOT NEC <LABEL>
; NOT STRICTLY A NEC UNIQUE INSTRUCTION, THIS MACRO; TESTS CPU TO DETERMINE IF IT IS AN INTEL 8086/88; OR NEC V20/V30; IF 86/88 JUMPS TO LABEL ARGUMENT, ELSE CONTINUES. ALL REGS ARE RETAINED EXCEPT CX.
                          DB OCOH+@&ARG2
                ELSE
                          INC ARG2 ARG3 ARG4 ;; LET 'INC' BUILD ARGUMENT ORG OPC
 OPC:
 CONT:
                          DB OPCODE
                                              ;; NOW OVERWRITE OPCODE W/ OURS
                          ORG CONT
                ENDIF
                IFDIF
                       <ARG1>, <CL>
                                                                                      J NOT NEC MACRO ARG
                          DB ARG1
                                                                                                LOCAL
                                                                                                           V SERIES
                ENDIF
           ENDIF
                                                                                                                     ;; PUSH CS IN CASE IT'S INTEL
                                                                                                 PUSH
           ENDM
                                                                                                           CX,CX
                                                                                      SET1
                                                                                                 0,CX
                                                                                                                      ;; INTEL WILL POP CS
 :TEST1 -
                                                                                                                      ;; NEC WILL SET BIT IN CX
                                                                                                           CX,CX ;;IS CX STILL 0?
                                                                                                 OR
TESTL
          MACRO
                     ARG1, ARG2, ARG3, ARG4
                                                                                                 JNZ
                               10H, ARG1, ARG2, ARG3, ARG4
                                                                                                                     ;;YES - AHA, ITS AN INTEL CHIP
                                                                                                 JMP
                                                                                                           ARG
          ENDM
                                                                                      V SERIES:
                                                                                                 POP
                                                                                                           CX
                                                                                                                      ;;NO--ITS NEC, BUT READJUST STACK
;NOT1 -
                                                                                                 FNDM
                     ARG1,ARG2,ARG3,ARG4
BIT 16H,ARG1,ARG2,ARG3,ARG4
NOT1
          MACRO
                                                                                                 ENDIF
                                                                                                                      ;; END OF MACRO INCLUDE FILE
          ENDM
                                                                                                            PROGRAM 4 LISTING
                                                                                                $NoList
;CLR1 -
                                                                                                9
                                                                                                           Repeat Prefixes
                     ARG1, ARG2, ARG3, ARG4
CLRI
          MACRO
                               12H, ARG1, ARG2, ARG3, ARG4
                                                                                                CodeMacro
DB
                     BIT
                                                                                                                                Prefx
          ENDM
                                                                                                EndM
;SET1 -
                                                                                                CodeMacro
DB
                                                                                                                                Prefx
                     ARG1,ARG2,ARG3,ARG4
BIT 14H,ARG1,ARG2,ARG3,ARG4
SET1
          MACRO
                                                                                                EndM
          ENDM
                                                                                                           Bit Field Instructions
                                                                                                0,
                                                                                                CodeMacro
DW
ModRM
                                                                                                                     INS 0310FH src, dst
; NEW STRING PREFIXES
                                                                                                                               dst : Rb, src : Rb
          NO ARGUMENTS ALLOWED HERE
                                                                                                EndM
REPC
          MACRO
                     DB
                               65H
                                                                                                CodeMacro
                                                                                                                     INS
0390FH
0, dst
count
                                                                                                                                dst : Rb, count : D(0,15)
           ENDM
                                                                                                           DW
ModRM
REPNC
          MACRO
                                                                                                           DB
                                                                                                EndM
                                64H
                     DB
          ENDM
                                                                                                                     EXT
0330FH
Src, dst
                                                                                                CodeMacro
                                                                                                                                dst : Rb, src : Rb
                                                                                                           Modrm
BCD ROTATES
;ONLY ONE ARGUMENT BEING ANY VALID 1-BYTE REFERENCE.;AGAIN WE USE 'INC' INSTRUCTION TO BUILD PROPER;ADDRESSING BYTES & OVERWRITE OPCODE WITH OUR OWN
                                                                                                EndM
                                                                                                CodeMacro
DW
ModRM
                                                                                                                     EXT
03B0FH
0, dst
count
                                                                                                                                dst : Rb, count : D(0,15)
BCD_ROT MACRO
LOCAL
                    OPCODE, ARG1, ARG2, ARG3
OPC, CONT
                                                                                                EndM
                                                                                                           Bit Manipulation Instructions
          SET TYPE ARGI
                                                                                                CodeMacro
Segfix
DW
ModRM
                                                                                                                     TEST1
dst
100FH
0, dst
           IF (TYPE OF ARG - 01H) MOD 100H
                                                                                                                                dst : Eb, off : Rb(CL)
                     ARGI
                               ARG2 ARG3; ARGUMENT MUST BE
                                           ; A BYTE REFERENCE
           ELSE
                                                                                                 EndM
                     DB
                                OFH
OPC:
                               ARG1 ARG2 ARG3
                                                                                                                     TEST1
dst
110FH
0, dst
                     INC
                                                                                                 CodeMacro
                                                                                                                                dst : Ew, off : Rb(CL)
                                                                                                           Segfix
DW
CONT:
                     ORG
                               OPCODE
                     DB
                                                                                                           ModRM
                     ORG
                                CONT
                                                                                                 EndM
           ENDIF
           ENDM
                                                                                                                      TEST1
dst
180FH
0, ds
                                                                                                 CodeMacro
                                                                                                                                dst : Eb, off : D(0,7)
                                                                                                           Segfix
DW
ModRM
: ROL4-
                                                                                                                      off dst
ROL4
           MACRO ARG1, ARG2, ARG3, ARG4
                                                                                                 EndM
                     BCD ROT 28H, ARG1, ARG2, ARG3
           ENDM
                                                                                                                     dst
190FH
0, dst
                                                                                                 CodeMacro
Segfix
DW
                                                                                                                                dst : Ew, off : D(0,15)
; ROR4-
                                                                                                                      off dst
                                                                                                            ModRM
          MACRO ARG1,ARG2,ARG3,ARG4
BCD ROT 2AH,ARG1,ARG2,ARG3
ROR4
                                                                                                 EndM
           ENDM
                                                                                                                      SET1
dst
140FH
0, dst
                                                                                                 CodeMacro
Segfix
DW
ModRM
                                                                                                                                dst : Eb, off : Rb(CL)
; SEGMENT OVERRIDE
PROVIDE METHOD FOR INCLUDING SEGMENT OVERRIDES
                                                                                                 CodeMacro
Segfix
DW
                                                                                                 EndM
                                                                                                                      SET1
dst
150FH
                                                                                                                                dst : Ew, off : Rb(CL)
ĊS
           MACRO ARG1, ARG2, ARG3, ARG4, ARG5
           DB
           ARG1
                     ARG2, ARG3, ARG4, ARG5
           ENDM
                                                                                                            ModRM
                                                                                                                      0, dst
                                                                                                 EndM
ES
           MACRO ARG1, ARG2, ARG3, ARG4, ARG5
                                                                                                                      SET1
dst
1COFH
0, dst
off
                                                                                                 CodeMacro
                                                                                                                                 dst : Eb, off : D(0,7)
           DB
                                                                                                           Segfix
                     26H
           ARG1
                     ARG2, ARG3, ARG4, ARG5
           ENDM
                                                                                                            ModRM
DB
                                                                                                 EndM
```

# CUSTOM PRODUCTS


DESIGN • LAYOUT MANUFACTURING




ECT-100-F RACKMOUNT CARD CAGES



8080 CPU
CENTRAL PROCESSING UNITS

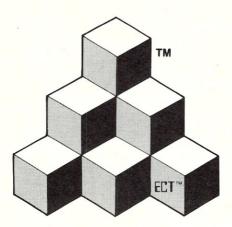


CCMB-10-F MIN 6,10 OR 20 SLOT CARD CAGES



R 2I/O ROM/RAM & I/O







MICROCOMPUTER SYSTEMS, DEDICATED CONTROLLERS AND TEST EQUIPMENT CARD CAGES, POWER SUPPLIES

CARD CAGES, POWER SUPPLIES MAINFRAMES, CPU'S, MEMORY I/O, OEM VARIATIONS

BUILDING BLOCKS FOR S-100 PRODUCTS



RM-10
CARD CAGE & POWER SUPPLY



64K RAM
FULLY STATIC MEMORY




TT-10
TABLE TOP MAINFRAMES

# ELECTRONIC CONTROL TECHNOLOGY, INC.

10 Cottage St., Berkeley Heights, NJ 07922 (201) 464-8086

SPECIALIZING IN QUALITY
MICRO COMPUTER HARDWARE




**PS-30 A**POWER SUPPLIES



```
SET1
dst
lD0FH
CodeMacro
                              dst : Ew, off : D(0,15)
          Segfix
EndM
CodeMacro
                              dst : Eb, off : Rb(CL)
          Segfix
DW
                    NOTI
          ModRM
EndM
CodeMacro
                    NOT1
                              dst : Ew, off : Rb(CL)
          Segfix
DW
                    dst
170FH
          ModRM
EndM
CodeMacro
                    NOT1
                              dst : Eb, off : D(0,7)
          Segfix
DW
ModRM
DB
                    dst
1E0FH
EndM
                    NOT1
dst
1F0FH
CodeMacro
                              dst : Ew, off : D(0,15)
          Segfix
DW
ModRM
DB
CodeMacro
Segfix
                    CLR1
dst
120FH
                              dst : Eb, off : Rb(CL)
          DW ModRM
EndM
CodeMacro
Segfix
DW
ModRM
                    CLR1
dst
130FH
                              dst : Ew, off : Rb(CL)
                    CLR1
dst
lA0FH
 CodeMacro
                              dst : Eb, off : D(0,7)
          Segfix
DW
           ModRM
DB
 EndM
 CodeMacro
          Segfix
DW
                     CLRL
                              dst : Ew, off : D(0,15)
                     dst
1B0FH
          ModRM
DB
 EndM
           Emulation Mode Instructions
 CodeMacro
                     BRKEM
                              vector : Db
                     OFFOFH
          DB
                    vector
EndM
          BCD String Arithmetic
CodeMacro
EndM
                              dst:M, src:M
ES, dst
src
CodeMacro
                    ADD4S
                    200FH
EndM
CodeMacro
EndM
CodeMacro
                    SUB4S
                              dst:M, src:M
                              ES,
                    220FH
EndM
CodeMacro
EndM
CodeMacro
NoSegfix
                              dst:M, src:M
ES, dst
src
                    CMP4S
          Segfix
                    260FH
EndM
          BCD Rotates
CodeMacro
                    ROL4
                              dst:Eb
          Segfix
DW
ModRM
                    dst
280FH
                    õ,
EndM
CodeMacro
Segfix
DW
                    ROR4
dst
2AOFH
0, ds
                              dst:Eb
          ModRM
EndM
```

### CP/M, MS-DOS EPROM PROGRAMMING SYSTEM



2732A 2764A 27128 27128A 27256 27CXX

- SOPTWARE AVAILABLE FOR CP/M-80, CP/M-86 AND MS-DOS SYSTEMS
- STAND ALONE BOARD - BLECTRONIC SWITCHING OF BPROM TYPES
- USES 24 VOLIT XFMR FOR POWER - ALL SUPPLIES/TIMING ON BOARD
- NO PERSONALITY MODULES TO BUY - LARGE COMPREHENSIVE MANUAL

#### \* \* PARALLEL PRINTER INTERFACE \* \*

CONNECTS TO ANY PARALLEL PRINTER INTERFACE — USES 8 OUTPUT DATA BITS AND ONE INPUT DATA BIT (BUSY LINE). BUSY LINE IS A HIGH SPEED SERIAL INPUT PULL EPROM READING AND PROGRAMMING UNIT MAY ALSO BE CONNECTED TO ONE 8 BIT INPUT/OUTPUT PORT.

#### \* \* CONTROL PROGRAM COMMANDS \* \*

- PROGRAM BPROM(S) FROM DISK - SAVE BPROM(S) TO DISK - READ DISK FILE INTO RAM - PROGRAM BPROM(S) FROM RAM - COMPARE BPROM WITH RAM - COMPARE BPROM BPLAY/MODIFY RAM - (MONITOR MODE) WITH II SUB COMMANDS FILL-DUMP-XPER-EXAMINE-MODIFY-BIAS-PROGRAM-VERIFY, BTC.)

ASSEMBLED & TESTED UNIT WITH COMPLETE \_\_\_\_\_ \$199
DOCUMENTATION AND SOPTWARE ON DISKETTE \_\_\_\_\_ \$199
PART'S KIT WITH SOPTWARE AND DOC \_ \$199/PCB.SOPTWARE & DOC \_ \$69
SOPTWARE ON 8 & 5 1/4 DISK FOR IBM, OSBORNE, KAYPRO & OTHER FMTS

TO ORDER SEND CHECK, MONEY ORDER, WRITE OR CALL

ANDRATECH P.O. BOX 222 MILFORD, OHIO 45150 (513) 752-7218

CALL OR WRITE FOR MORE INFORMATION -- ADD \$4.00 FOR SHIPPING OHIO RES. ADD 5.5% TAX -- VISA/M.C. ACCEPTED -- \$3.00 FOR COD

# d/MULTI MULTIUSER dBASE for TurboDOS

TRUE File and Record Locking as easy as dBASE II. Unlimited users can perform the magic of dBASE in the program or interactive mode


- \* TurboDOS 1.3 or 1.4
- \* No Peeks or Pokes
- \* System Date and Time Functions
- \* Printspooler Controls up to 16 printers

Martian Technologies...

.CREATEing Multi-users from

Single-users around the world

#### CALL FOR DETAILS



8348 Center Dr. Ste-F La Mesa Ca. 92041 (619)464-2924

\$List

#### 16 USERS ON YOUR I.B.M. P.C.

#### TURBOSLAVE - P.C.

- 8 MHZ Z-80H
- 128K RAM
- 2 RS-232 PORTS
- MULTIPROCESSOR Architecture
- . P.C. COMPATIBLE
- FASTEST CPM COPROCESSOR
- 16 TURBO SLAVES PER P.C.
- CPM-80 COMPATIBLE
- TRUE MULTI-USER
- LOW COST \$495. RETAIL

TURBO SLAVE P.C. TURNS YOUR I.B.M. INTO A MULTI-USER MULTI-PROCESSOR SUPER MICRO. ONE TURBO SLAVE CAN BE USED AS A SIMPLE CPM COPROCESSOR. BY ADDING THE TURBO DOS OPERATING SYSTEM, UP TO 16 TURBO SLAVE P.C.'S CAN BE ADDED, EACH SUPPORTING ONE USER ON A STANDARD TERMINAL. ALL CPM 2.2 PROGRAMS AND MOST MULTI-USER MPM APPLICATIONS CAN BE RUN UNDER TURBO DOS. TRUE RECORD LOCKING AND PRINT SPOOLING ARE FULLY SUPPORTED.



TELEX: 9109976120 EARTH FV
P.O. BOX 8067 ● DEPT. D1 ● FOUNTAIN VALLEY, CA 92728
CALL: (714) 964-5784

#### ★ S-100 VERSION AVAILABLE

REGISTERED TRADEMARKS: Z-80H, ZILOG INC.; TURBODOS, SOFTWARE 2000, INC.

RP/M2™ creates

CP/M<sup>©</sup>2.2 compatible

# IBM PC

- 1. Remove the 8088
- 2. Install the NEC µPD70108
- 3. Boot PC RP/M2

MSDOS and CP/M 2.2 capability coexist in your IBM PC. The NEC μPD70108 CPU chip is a fast 8088 that can also execute 8080 machine code. PC RP/M2 is standard 2.2 compatible RP/M2 with our CBIOS for the IBM PC. System disk with manual and NEC μPD70108 \$129. Shipping \$5 (\$10 nonUS)



118 SW First St. - Box G Warrenton, OR 97146 (503)861-1765

## **TERMINAL EMULATION \$49**

With XTERM your PC can emulate the DEC VT100/102, VT52, IBM3101, HP2624, ADDS, and ADM3A. Site licenses available for all products.

#### **BASICA WINDOWS**

\$49

Enhance your basica programs with a dozen new window commands for both interpreter or compiler. Add \$399 for complete "ASM" source code.

#### DES ENCRYPTION

\$59

Government approved data encryption standard with compression and telecommunications formatting. Add \$399 for complete "C" source code.

#### REMOTE OPERATIONS

\$69

Operate your PC/DOS remotely via telephone using CONSOLX. Great for LAN or dBase II applications. Add \$399 for complete "ASM" source code.




#### **HAWKEYE GRAFIX**

23914 Mobile Street Canoga Park, CA 91307 (818) 716-5220

#### S-100 EPROM PROGRAMMER

EPROM-32



- Field-proven board meets IEEE-696 standard.
- · Programs 1K through 32K (byte) EPROMs.
- Textool zero-insertion-force programming socket.
- EPROM is programmed through I/O ports and can be verified through I/O ports or located in memory space for verification.
- · Programming voltage generated on-board
- Personality Modules adapt board to EPROMs:

PM-1—2508, 2758 2516, 2716 PM-3—2732, 2732A PM-4—2564 PM-6—68764 PM-8—27128

PM-2—2532

PM-5-2764

PM-9-27256

 Feature-packed CP/M-compatible control software includes fast programming algorithm.

One year warranty.

\$269.95\*

(A & T)

#### MicroDynamics

Corporation

P.O. Box 17577 • Memphis, TN 38187 (901)-755-0619

Price includes EPROM-32, documentation and two Personality Modules(specify). Additional Modules—\$17.95. Control software on 8" SSSD diskette—\$29.95. UPS ground—\$2.00, UPS air—\$4.00, COD—\$2.00, foreign add \$15.00, VISA & MASTERCARD welcome.

See Dec. 1983 Microsystems for a review of the EPROM-32.



P.O. Box 2307, Fairfax, VA 22031 (703) 425-5221 / Telex:380002/Easylink:62730560


#### **MULTI-USER MICROPROCESSORS & COMPONENTS** Featuring



8-BIT MASTER P	ROCESSOR		16-BIT MASTER	PROCESSORS	
CPZ-48004	\$746	Z80A 4MZ 64K Master Processor	CPZ-186	\$1121	80186 8MZ 256K Master Processor
CPZ-48006	\$784	Z80B 6MZ 64K Master Processor	CPZ-186-512	\$1271	80186 8MZ 512K Master Processor
8-BIT SLAVE PRO	OCESSORS		CPZ-186-1MB	\$1496	80186 8MZ 1MB Master Processor
CPS-6A	\$412	Z80B 6MZ 64K Slave-Memory Mapped	16-BIT SLAVE PI	ROCESSORS	
CPS-B6A	\$562	Z80B 6MZ 128K Slave-Memory Mapped	CPS-16	\$746	8086 8MZ 256K Slave-Memory Mapped
CPS-B6D	\$487	Z80B 6MZ 64K Depopulated CPS-B6A	CPS-16-512	\$971	8086 8MZ 512K Slave-Memory Mapped
ARCNET CONTR	OLLEBS		CPS-16-1MB	\$1196	8086 8MZ 1MB Slave-Memory Mapped
LANS100	100000000000000000000000000000000000000	ADONET Occupan	CPS-186	\$971	80186 10MZ 256K Slave-Memory Mapped
LANPC	\$371 \$371	ARCNET Controller ARCNET Controller IBM-PC BUS	CPS-16-512	\$1121	80186 10MZ 512K Slave-Memory Mapped
LANPC-256	\$521	LANPC with 256K RAM	CPS-186-1MB	\$1346	80186 10MZ 1MB Slave-Memory Mapped
	ΨΟΖΙ	EAN O WILL 230K HAW	CPS-286	AVAILABLE-	3rd Quarter, 1985
ARCNET HUBS		ARCNET WORKSTATIONS			
HUB-2A	\$146	Repeater-ARCNET Active Hub-2 Port	WS80-6A	\$796	Z80B 6MZ 128K Workstation-Busless
HUB-4P-ENC HUB-8A	\$41 \$319	Passive Hub-4 Port Active Hub-8 Port	WS80-6A-ENC	\$896	WS80-6A with Enclosure & Power Supply
HUB-8A-ENC	\$469	HUB-8A with Enclosure & Power Supply	VIDEO DISPLAY	7	
		.,,		A CONTRACTOR OF THE CONTRACTOR	
		cludes cables, TurboDOS Software Drivers	ESP-6310	\$556	Esprit Systems, Inc.
MD-1013 MD-1016	\$521 \$521	Monitor Dynamics HD Controller	SHEET FEEDERS	S	
OMTI-5100	\$521 \$521	Monitor Dynamics HD Controller HD Controller-SASI Interface	Z-300	\$1995	Ziyad Electronic, 2 bins & envelope feed
OMTI-5300	\$596	HD & TAPE Cartridge Controller-SASI	Z-200	\$1596	Ziyad Electronic, 2 bins
3	<b>4000</b>	Interface	Z-100	\$495	Ziyad Mechanical, 1 bin
CARTRIDGE TAP	F DRIVES		FLOPPY DRIVES		
T-540	\$975	Cipher, 90 IPS, 45/60 MB	8-242	\$375	QUME, 8" DSDD, 1.2MB
10.70	40.0	5.p.,5., 50 ii 0, 10/00 iiib			

#### SPECIAL SERVICES

Custom Hardware Configurations TurboDOS System Generation Tape Backup Sub-Systems \*\*CALL FOR PRICING\*\*





\$520

\$2239

\$3495

\$1395

\$849

T-525

XT1085

XT1140

3051/E

**CABINETS** C2810

HARD DISKS

Para Dynamics Mini-Pronto, 10 slots. Custom modified Para Dynamics Pronto-all peripherals mounted horizontally in brackets. Holds 2-8" half heigh floppy drives, 1-5 1/4" cartridge tape drive, and 2-full height 5 1/4" Winchester HD. 20 slots. Custom front bezel. All mounting brackets removed by loosening (not removing!) 4 screws. No more cut or scraped knuckles or standing on your head to mount peripherals!

Cipher, Floppy Tape, 32MB

MAXTOR, 30ms, 85MB

ATASI, 30ms, 52MB

MAXTOR, 30ms, 140MB

#### TurboDOS COMPATIBLE MULTI-USER SOFTWARE

T-Office

MCS-3

DATABASE SYSTE	MS	
Informa-20	\$720	Unlimited Processing, 8-bit
Informa-20	\$720	Unlimited Processing, 16-bit
The Language	\$995	O'Hanlon Systems
WORD PROCESSI	NG	
Word Processor	\$250	Palantir, 8 bit, includes Mailout
Word Processor	\$250	Palantir, 16 bit, **AVAILABLE IN SEPTEMBER, 1985**
The Filer	\$145	Palantir, 8 bit
The Speller	\$145	Palantir, 8 bit

APPLICATION	SOFTWARE
BACS	CALL

OFFICE AUTOMATION

CALL

Office automation, includes multinode ELECTRONIC MAIL and REMOTE MAIL FORWARDING, File Cabinet, Calendar & Scheduling and terminal communications.

Business Accounting Control System, includes, GL, PR, AP, AR, OE/IC and POS by American Business Systems, Inc. Manufacturing System, includes IC, MRP, BOM, OE, Shop Floor Control, and Capacity Planning by Micro Manufacturing Systems, Inc.

# Faster Floating Point Math

by N. T. Carnevale =

The Software Toolworks' C80 compiler has received high marks in several reviews for being a nearly complete implementation of C that compiles in a reasonable time to produce compact, fast integer code. It even has an optional float/long library that extends its arithmetic capabilities beyond the basic byte and integer data

However, the speed of floating point operations in most languages for 8-bit micros leaves something to be desired, and C80 is no exception. In a list of benchmark timings based on Bill Savage's program (Dr. Dobb's Journal #94 (Aug.1984), pp.110-114), C80 clocked in at 238 seconds on a 6mHz 8085, but BASIC 80 took only 175 seconds on a 5mHz 8085!

I have been using C80 for over two years, but only recently found it necessary to use its floating point arithmetic. Appalled that an interpreted language could outperform a compiled one, I decided to speed up C80's floating point operations by replacing them with routines to run the Intel 8231A floating point processor IC (equivalent to the Advanced Micro Devices Am9511 Floating Point Processor) on my CompuPro Systems Support Board. This article tells how I did it and details my modifications to C80's floating point library. These routines were written for Microsoft's M80, but they can be altered easily for use with Digital Research's RMAC or the assembler provided with C80. Throughout this article I will also try to give helpful suggestions for others who might want to add hardware floating point support to other compilers and languages.

#### FLOATING POINT FORMATS

Unfortunately, there is no FPP for 8-bit systems that monitors the bus for data and commands destined for itself, responding automatically without specific intervention by the CPU.

## Speed Up A C Compiler's **Math Operations Using A Math** Coprocessor IC

Instead, the CPU must feed it the data and instructions and retrieve the results by ported or memory-mapped I/O. Any speed advantage that an FPP may have over software arithmetic can be wiped out by delays required to convert the data format from that used by a high-level language to its own internal format, feed it the data and commands, get the results, and then convert back to the high-level language's format.

C80 and the 8231A both represent floating point variables with four bytes, but there are some differences (see comments just before label C2AMD: in Listing 3). Both have a 24-bit two's complement mantissa that is normalized to a value between 0.5 and 1. C80 saves one bit of storage by implicitly assuming the high bit of the mantissa will be 1, so the 24th bit can be used to represent mantissa sign. The 8231A retains the high bit of the mantissa, and puts the mantissa sign bit in the exponent byte. This reduces the number of bits available for the exponent to seven, so the range of numbers that the 8231A can represent is  $2^{-64}$  to  $2^{+63}$ . The more efficient storage scheme used by C80 and many other languages lets them represent numbers from 2^-128 to 2^127 with no loss of precision in the mantissa.

Despite this difference of range, the fundamental similarity of the formats meant that reasonably efficient routines

could be written to convert between them (see C2AMD: and AMD2C: in Listing 3). I first wrote these routines as functions, tested them for proper operation with a program that printed out the bit patterns for various floating point values before and after conversion. Listing 1 gives this program for the convenience of others who wish to adapt it to investigate the internal representation of floats in other versions of C, some of which do not provide such information in their documentation. Single precision floating point variables in Microsoft's FORTRAN 80, and single floats in Alcor's C, also occupy 32-bits. There is a hardware floating point library to use the 8231A with FORTRAN 80, and it might be possible to develop one for single floats in Alcor C. The 8232 (Am9512), which does both four and eight byte floating point arithmetic, might be a better choice for Alcor C, which also has a double float type. The 8232 would be the only choice for ECO-C, which uses an internal eight byte double float format in all floating point calculations.

#### PASSING ARGUMENTS & RETURNING RESULTS

The next step was to write a set of routines to pass arguments from C80 to the FPP and return the result. The C80 manual gives a rather terse description of how floating point arguments and results are passed, and suggests that interested users examine the code that is produced to figure it out for themselves.

Which I did. The intrinsic float operations (add, subtract, multiply and divide) and the *extrinsic* functions (e.g. sin(), sqrt(), or user-defined functions) all return their result in registers BCDE, but there are important differences in how they receive arguments. The intrinsic operations are called with the first argument on the stack and the second in registers

BCDE. The library routines for these elementary operations remove the first argument from the stack and return the result in BCDE.

The extrinsic functions retrieve all arguments from the stack without disturbing the stack pointer. The stack pointer is still unchanged upon return, so the calling routine must remove the arguments from the stack to prevent stack overflow. Code to preserve and fix the stack is generated automatically when the C80 compiler processes C source code. It is up to the programmer to keep track of the stack pointer and restore it as needed when writing functions in assembly language.

Although the LGFLTLIB.ASM and FLOATLIB. ASM sources provided by the Software Toolworks are uncommented, they were invaluable for tracing what happened to arguments and function results. Few other compiled languages provide the source code for their libraries, but many produce assembly code that can give useful clues to internal data formats, the names or locations of entry points for important library routines, and what source code constructions produce the most efficient object code. Such access to assembly code also offers the possibility hand-optimization of critical sections to improve speed and reduce storage requirements.

At this point, I was able to estimate the time required just to convert formats and pass data back and forth to the FPP. This process took more than 167 microseconds (usec), slow enough that it didn't seem worth the effort to replace the floating-point addition and subtraction routines. However, multiplication, division, and the other functions promised to be much faster with the FPP.

My next step was to write routines to use the FPP to duplicate but not replace C80's floating point operations. I wrote these for assembly with M80, following the general format produced by C80. Then I tested them with a program that stepped through a series of arguments, fed them to C80's original floating point library and to my special FPP routines, and compared the results to be sure they gave the same answers as their software counterparts.

#### DISSECTING THE LIBRARY

Satisfied that no errors had crept in, I now had to decide how to replace the multiplication and division routines, and where to put the functions that were previously part of MATHLIB.C. This is when I became very grateful for two facts about C80: the relocatable floating point library was in Microsoft's REL format and could be

examined by LIB; source code for the floating point routines was provided, even though it was really intended for use with the Software Toolworks assembler.

Processing FLIBRARY.REL with LIB (/L option) identified its modules and their entry points. This revealed that the module that contained the floating point multiplication and division routines was called FLTLIB.

FLOATLIB. ASM includes the source for several modules. The source for FLTLIB ends with a RET just before the label f.stak:. I isolated what looked like the FLTLIB code from FLOATLIB, added a list of ENTRY's and EXTRN's as indicated by LIB's listing of FLIBRARY.REL, and inserted DSEG and CSEG to preserve the 15 byte data area revealed by LIB. I named this NUFLTLIB.MAC and assembled it with M80 using the /C option to produce NUFLTLIB.REL and NUFLTLIB.CRF.

The cross-referenced NUFLTLIB.PRN file generated from the CRF file by CREF80 showed that the floating-point multiplication section could be excised in toto - the only entry point that was referenced by other routines was at the label fmul: However, the division routine had an entry point (div10.:) that might be called by something outside FLTLIB, so I decided not to tamper with the short section between div10.: and fdiv:

The task of modifying the floating point library would have been more difficult if the source code were not available. Some versions of C (e.g. Alcor) have a runtime package that contains all of the math routines and is linked as a complete unit into every compiled program. Alcor says they would provide information such as locations and lengths of the software math functions to help interested users implement hardware math routines.

### FLTLB - THE HARDWARE FLOATING POINT ROUTINES

I gave the hardware math module a different name than the original FLTLIB. This was accomplished with the TITLE pseudo-op (see Listing 2). The DSEG and CSEG pseudo-ops preserve data areas exactly as they were in the original, just in case they are referenced by some other part of the C80 library. The list of EXTRNs and ENTRYs was derived from LIB's output, as described above.

C80 uses a dispatch table to jump to the floating point addition, subtraction, multiplication and division routines. I replaced this with a simple JMP for multiplication and division, and commented out the two unused entries in the dispatch table located at ftab: (Listing 3). Since the dispatcher now only has to decide between addition and subtraction, further simplification is possible, but this would produce only a small improvement of speed and storage.

The actual floating point routines replace two major blocks of code. The first block contained the software multiplication routines starting with label fmult3: and ending just before label pophrt:. I decided to put everything but the hardware floating point division routine in this area. The division routine replaces the original section that started with fdiv: and ended just before mul10.:. Listing 4 gives all the new code, plus the small portion between pophrt: and the old fdiv: that remains unchanged. I have not included the absolute value or polynomial functions (fabs() and F<sub>poly())</sub> in this listing, although they are part of the MATHLIB. If you prefer to include these in your version of FLTLB, use C80 to generate the appropriate assembler code from the C source and patch the assembly code into your FLTLB before assembly.

I don't use the long data type much, but tests showed that it would be beneficial to replace the software long multiplication and division routines with hardware operations. C80 and the 8231A use the same four-byte format for longs, so this should be easy.

The new code includes routines to convert data formats, transfer data to and from the FPP, initiate the various operations, test when results are ready, and detect and handle errors. Two types of errors may occur. A software error results if C80 attempts to pass an argument that is too big or too small for the 8231A (  $< 2^{-64}$  or  $> 2^{63}$ ). A hardware error is generated by the FPP itself in case of arithmetic overflow, underflow, divide by zero, taking the log or square root of a negative number, or passing too large an argument to the exponential or inverse sine or cosine functions. If any one of these errors happens, the present code prints a message and exits to the operating system.

There are times when some hardware errors, such as underflow, could be handled more sensibly by returning a zero or some other value instead of aborting the program. Therefore I included a function fpmask() that can be used to set the error detection mask under program control. The default condition is to test for, and crash in case of, any hardware error. If any of the FPP error tests is disabled, it is up to the programmer to test for and handle such errors in a meaningful way. This might be done by writing a routine that would check the

# Super assemblers plus the world's largest selection of cross assemblers!

#### Z-80 Macroassembler

**Power for larger programs!** This 2500AD macroassembler includes:

- Zilog Z-80 Macroassembler (with the same powerful features as all our assemblers)
- powerful linker that will link up to 128 files. Com files may start at any address
- Intel 8080 to Zilog Z-80 Source Code Converter (to convert all your Intel source to Zilog Syntax in one simple step)
- COM to Hex Converter (to convert your object files to Hex for PROM creation, etc.)
- 52 page User Manual

## 8086/88 Assembler with Translator

Available for MSDOS, PCDOS, or CPM/86! This fully relocatable macro-assembler will assemble and link code for MSDOS (PCDOS) AND CPM/86 on either a CPM/86 or MSDOS machine. This package also includes:

- An 8080 to 8086 source code translator (no limit on program size to translate)
- A Z-80 to 8086 translator
- 64 page user manual
- 4 linkers included:
  - -MSDOS produces .EXE file
  - -CPM/86 produces .CMD file
  - -Pure object code generation
  - Object code and address information only

#### Linker features:

- · Links up to 128 files
- Submit mode invocation
- Code, Data Stack and extra segments
- Handles complex overlays
- Written in assembly language for fast assemblies.

## **Z-8000 Cross Development** Package

Instant Z-8000 Software! This package allows development and conversion of software for the Z8001, 8002, 8003 and 8004 based machines on a Z-80, Z-8000 or 8086 machine. This powerful package includes:

- a Z-80/8080 to Z-8000 Assembly Language Source Code Translator
- Z-8000 Macro Cross Assembler and Linker

The Translators provide Z-8000 source code from Intel 8080 or Zilog Z-80 source code. The Z-8000 source code used by these packages are the unique 2500AD syntax using Zilog mnemonics, designed to make the transition from Z-80 code writing to Z-8000 easy.

# All 2500 AD Assemblers and Cross Assemblers support the following features:

Relocatable Code — the packages include a versatile Linker that will link up to 128 files together, or just be used for external reference resolution. Supports separate Code and Data space. The Linker allows Submit Mode or Command Invocation.

Large File Handling Capacity
—the Assembler will process files
as large as the disk storage device.
All buffers including the symbol table
buffer overflow to disk.

Powerful Macro Section handles string comparisons during parameter substitutions. Recursion and nesting limited only by the

amount of disk storage available. **Conditional Assembly**—allows up to 248 levels of nesting.

#### Assembly Time Calculator—

will perform calculations with up to 16 pending operands, using 16 or 32 Bit arithmetic (32 Bit only for 16 Bit products). The algebraic hierarchy may be changed through the use of parentheses.

Include files supported— Listing Control—allows listing of sections on the program with convenient assembly error detection overrides, along with assembly run time commands that may be used to dynamically change the listing mode during assembly.

Hex File Converter, included —for those who have special requirements, and need to generate object code in this format.

#### Cross reference table generated— Plain English Error Messages—

System requirements for all programs: Z-80 CP/M 2.2 System with 54k TPA and at least a 96 column printer is recommended. Or 8086/88 256k CP/M-86 or MSDOS (PCDOS).

#### Cross Assembler Special Features

**Z-8**—User defined registers names, standard Zilog and Z-80 style support. Tec Hex output option. **8748**—standard Intel and Z-80 style syntax supported. **8051**—512 User defined register

or addressable bit names. **6800 Family**—absolute or relocatable modes, all addressing modes supported. Motorola syntax compatible. Intel Hex or S-Record format output.

**6502**—Standard syntax or Z-80 type syntax supported, all addressing modes supported.

	Z80 CP/M®	ZILOG SYSTEM 8000 UNIX	IBM PC MSDOS	IBM PC CP/M 86	OLIVETT M-20 PCOS
Z8000™	\$299.50	\$750.00	\$299.50	\$299.50	\$299.50
Z80	99.50	500.00	199.50	199.50	199.50
Z8	199.50	500.00	199.50	199.50	199.50
8086/88	199.50	750.00	99.50	99.50	199.50
80186	199.50	750.00	199.50	199.50	199.50
8748	199.50	500.00	199.50	199.50	199.50
8044/51	199.50	500.00	199.50	199.50	199.50
8080	199.50	500.00	199.50	199.50	199.50
8085	199.50	500.00	199.50	199.50	199.50
8096	199.50	500.00	199.50	199.50	199.50
68020	399.50	750.00	399.50	399.50	399.50
68000,08,10	299.50	750.00	299.50	299.50	299.50
6800,02,08	199.50	500.00	199.50	199.50	199.50
6801,03	199.50	500.00	199.50	199.50	199.50
6804	199.50	500.00	199.50	199.50	199.50
6805	199.50	500.00	199.50	199.50	199.50
6809	199.50	500.00	199.50	199.50	199.50
32000	399.50	750.00	399.50	399.50	399.50
COPS400	199.50	500.00	199.50	199.50	199.50
NSC800	199.50	500.00	199.50	199.50	199.50
6301	199.50	500.00	199.50	199.50	199.50
6501/11	199.50	500.00	199.50	199.50	199.50
6502	199.50	500.00	199.50	199.50	199.50
65C02	199.50	500.00	199.50	199.50	199.50
1802	199.50	500.00	199.50	199.50	199.50
F8/3870	199.50	500.00	199.50	199.50	199.50
NEC7500	199.50	500.00	199.50	199.50	199.50
NCR/32	399.50	750.00	399.50	399.50	399.50

Name	TO ORDER. Simply circle the product or					
Company	products you want in the price columns, and					
Address	up your order.					
City State Zip           Phone	Check one: Shipping UPS Blue Label no charge.					
Make and model of computer system	☐ Osborne \$15.00 International ☐ IBM PC per unit \$ ☐ Cartridge tape					
<ul><li>☐ COD (2500AD pays COD charges)</li><li>☐ VISA or MasterCard</li></ul>	☐ Apple (Softcard) ☐ Kaypro DSDD <b>Total Order \$</b> other formats available, please call!					
NumberExpiration Date	other formats available, please call!  Signature	220				

Subtotal \$\_

# 25004DSOFTMAREING

status register immediately after any suspect operation, branching to an error-handling routine if an error occurs.

#### RESULTS

These routines illustrate two major bottlenecks in the use of any hardware math device that is not a coprocessor. Both are related to data transfer between the CPU and the FPP. The first is format conversion, which takes a major toll: about 46usec per argument passed to the 8231, and 20usec to convert the result back to C80's format. The second bottleneck is the fact that the C80 compiler maintains intermediate results in the CPU's address space rather than leaving them in the FPP's stack. Aside from the time needed to pass and retrieve these results, this imposes extra overhead for needless format conversions. Short of rewriting the C80 compiler, the only way around this would be to modify FLTLB and manually revise critical portions of the 8080 code produced by C80 so that frequently used intermediate results stay in the FPP's stack until all floating point operations are complete.

Despite these shortcomings, the new floating point library is a definite improvement over the original. Savage's benchmark took only 16 seconds on a 4mHz Z80 with a 2mHz 8231A, producing a final result of 2327 (rounded off to the nearest integer error 2E+2). This is faster than any other 8-bit machine running at 4mHz, and about 15 times faster than C80's software floating point library. The result is slightly more precise than the software arithmetic, and just as (im)precise as any other Am9511 or Intel 8231A FPP in the list--roughly comparable to single precision FORTRAN. This is not my first choice for processing ill-conditioned matrix equations, but it is more than adequate for less demanding applications, such averaging and display transformations of data following A/D conversion.

Ted Carnevale, an assistant professor of neurology at SUNY Stony Brook NY, is involved in research on information processing in neurons. His primary use of computers is in the implementation of the following algorithm:

while not (broke or fired) {
 do\_experiments(time\_and\_money--);
 write\_papers(time\_and\_money--);
 submit\_research\_proposals\_to\_get\_\
 more\_money(time\_and\_money--);
}

#### LISTING 1

```
/* fpc.c-tests conversion to/from amd9511 fpp format */
#define MESSAGE "\nFloating-point format conversion program")
#define DASHES "\n\n-----")
/* replace the next two functions with
  your own format conversion routines as needed */
extern long c2amd();   /* link .rel file containing these */
extern float amd2c();   /* to fpc.rel */
main()
                int i;
static int sx=10;
float x;
static float dx=1.0;
                printf(MESSAGE);
printf(DASHES);
                /* a geometric series of positive values */
for (1 = 0, x = 100.0; i<=MAX; x /= sx, i++) showbits(x);
printf(DASHES);</pre>
                /* a geometric series of negative values */ for (1 = 0, x = -100.0; i<=MAX; x /= sx, i++) showbits(x); printf(DASHES);
                /* a linear series of positive and negative values */
for (i = -MAX, x=(float)(-MAX); i<=MAX; x += dx, i++) showbits(x);</pre>
/* show bit patterns used by C80 and AMD FPP floating point formats
    to represent the float n */
showbits(n)
float n;
                               float f;
long l;
/* unions are easier to use here than pointers */
                x.f=n;
                /* show C80's preconversion bit pattern */
printf("\n\nx = %e,\t\tBCDE = ",x.f);
prntlong(x.l);
/* eliminate next few lines if you just want to check the format
    used by your version of C */
    /* show AMD formatted data */
    y=c2amd(x.f);
    printf("\n\t\t\t AMD = ");
    prntlong(y);
                /* convert back to C80's format */
z.f=amd2c(y);
printf("\nz = %e,\t\tBCDE = ",z.f);
prntlong(z.1);
 /* end of C80 -> AMD -> C80 format conversion test */
 /* print bit pattern of a long, starting with the high-order bit
    of the most significant byte, working down from left to right */
prntlong(k)
long k.
                int i;
union {
long l;
char b[4];
                datum.l=k;
for (i=3; i>=0; i--) {
    prntbyt(datum.b[i]);
    printf("");
 /* print the bit pattern for a byte from left to right,
    high order bit first (does the dirty work for prntlong) */
prntbyte(i)
int i;
                 int j;
char bit;
                 for (j=0x80; j>0; j=j>>1) {
    if (i & j) bit='l';
    else bit='0';
    printf("%c",bit);
 }
```

#### LISTING 2

```
TITLE FLTLB
          PAGE 64
; Floating point library
; C/80 3.0 (7/7/83) - (c) 1983 Walter Bilofsky
;MODIFIED 8/84 to use amd9511 for floating point multiply/divide
; and MATHLIB functions as well.
Replaces modules FLTLIB and MATHLIB
  - N.T.Carnevale
; these were gleaned from LIB's listing of FLIBRARY.REL:
ENTRY Bf.Bl,Bf.Hc,Bf.Hi,Bf.Hu,Bl.Bf
ENTRY cf.eq.cf.ge,cf.gt,cf.le,cf.lt,cf.ne
ENTRY divl0.,mull0.
ENTRY dum
ENTRY errcod
ENTRY F.add,F.div,F.mul,F.neg,F.not,F.sub
ENTRY facl, facl 1,facl 2,fac,fac 1
ENTRY fadd,fadda,fcomp.,fdiv a,fdiv b,fdiv c,fdiv g
ENTRY flneg,float,flt.0,flt_pk
ENTRY fmlt 1,fmlt 2
ENTRY Hc.BF,Hi.Bf,Hu.Bf
ENTRY inxhr.
ENTRY movfm., movfr., movmf., movrf.
ENTRY pushf., qint., save , save 1, sign., zero.
EXTRN c.neg,c.sxt,eq.4,g.,Hc.Bl,Hi.Bl,Hu.Bl,L.add,L.neg
EXTRN llong., movrm., neq.4, slong.
 ; this preserves the 15 byte data area revealed by LIB:
          DSEG
facl: DB
                    0
facl 1: DB
                     0
facl 2: DB
                     0
                     0
fac : DB
fac1: DB
                     0
save : DB
                     0
fmlt1: DB
                     0
fmlt 2: DB
                     0
dum ? DB
                     0
save 1: DB
errcod: DB
                     0
fdiv a: DB
                     0
fdiv b: DB
                     0
fdiv c: DB
                     0
fdiv g: DB
                     0
           CSEG
flt pk: DS
                     0
F.add:
          XRA
           JMP
                     Dual
F.sub:
           MVI
                     A,1
           JMP
                     Dual
F.mul:
          JMP
                     fpmul
                                          ; jump to new routines
           MVI
                     A,2
                     Dual
 f.div:
           JMP
                     fpdiv
A,3
 Dual:
                     movfr.
                                   LISTING 3
Ftab:
                     fadd.
           DW
DW
DW
                     fsub
                                          ; next two addresses not used
                     fpmul
fpdiv
```

#### **LISTING 4**

```
'What follows replaces the original code in the FLTLIB section of ;FLOATLIB.ASM that started with fmult3: and ended just before pophrt:.
        EQU ODH
EQU OAH
EQU 5
EQU 0
EQU 9
CR
LF
BDOS
BOOT
         ; send message to console
PRMSG:
         PUSH PSW
         PUSH B
PUSH D
PUSH H
         MVI C, PSTRNG
CALL BDOS
POP H
POP D
POP B
         POP PSW
Port addresses
BASE
CREG
DREG
         EQU 050H
EQU BASE+9
EQU BASE+8
                            ;base address of Compupro SS1 board;location of 9511's control & data ports
          FPP error codes
ERRBITS EQU 1EH
OVRFLO EQU 2
                            ; the status register's error bits
                            overflow
UNRFLO
NEGARG
DIVZER
                            underflow
                            negative argument to sqrt or log function
                            divide by zero
arg of asin, acos, or exp too big
TOOBIG
          FPP command codes
        XCHF
FSORT
FSIN
FCOS
FTAN
FASIN
FACOS
              19H
                            ; swap top two locations in fpp's stack
FATAN
FLOG
                            ;log base 10
FLN
                            ;natural logarithm
FEXP
              OAH
                            ;ex
FPWR
              OBH
;***********************************
******************
note: timing indicated for some of the following
This block converts c80 float in BD to FPP format, then loads it into FPP.
If out of range for FPP, aborts with warning.
Data format conversion routine C2AMD--; converts c80's float to amd's fp format.
Based on suggestions by J.Shook, Electronics Lab, Dept.of Chemistry,
SUNY Stony Brook
```

```
;Floating point formats
 C80 stores floats as:
           mantissa sign in C7
mantissa = 24 bit two's complement in CDE,
with bit 23 assumed = 1.
exponent is added to 128 (80H) and stored in B.
                                 If the number is 0, B=0.
:FPP stores floats as:
           ;Call with value to convert in BD.
C2AMD:
           MOV A, B
          ORA A.B. ; 4
JZ FPPZERO ; 10—B=0 implies x=0
;take care of register B
SUI 80H ; 7—corrects exponent
;does exponent lie in FPP's range?
CPI 64
          JP EXPHI
CPI -64
JM EXPLO
                                 :10-exceeds 2^63
                                 10-smaller than 2^-64
          rexponent ok, proceed
ANI 7FH ; 7-m
MOV B,A ; 4-
MOV A,C ; 4
ANI 80H ; 7-i
                                   7--mask out hi bit of B
4-- and save til later
                                        isolate mantissa sign bit
           ORA B
                                    4-fix mantissa sign bit for FPP
           MOV B, A
                                   4-done with B
           take care of C
          MOV C,A
JMP LOADFPP
;114 t cycles @ 4mHz = 28.5usec
  PPZERO:
           XRA A
MOV C, A
          MOV D'A
MOV E'A
;a short cut, time not calculated
;fall through to next routine
            Data transfer routine
           ;LOADFPP puts BD into fpp
LOADFPP:
           MOV A,E
OUT DREG
MOV A,D
OUT DREG
MOV A,C
OUT DREG
           MOV A, B
           OUT DREG
           RET;70 t cycles = 17.5usec
            TOTAL TIME for C2AMD & LOADFPP = 46usec
·****************
            C2AMD found float to be out of range for FPP-warn & abort
EXPHI:
           LXI D, HIMSG
JMP ERREXIT
 EXPLO:
           LXI D, LOMSG
 ERREXIT:
           CALL PRMSG
           JMP BOOT
```

;bail out!


```
HIMSG: \stackrel{7}{\text{DB}} CR,LF,'float \longrightarrow FPP exponent overflow ( > 2^63)$'LCMSG: DB CR,LF,'float \longrightarrow FPP exponent underflow ( < 2^-64)$'
  *******************************
                                FID1 gets 1 float from the stack, puts it into fpp, and DOFS NOT restore stack. Called by "intrinsic"; float arithmetic operations, e.g. fpmul and fpdiv.
FID1:
                                                                                                    10-return addr for this block
                                SHLD RETADR
POP H
                                                                                                                 -return addr for calling function
                                POP D
                                                                                               :10
:10--BD = argument
                                CALL C2AMD
                                                                                                :17-convert format & load FPP
                                PUSH H
IHLD RETADR
PCHL
;104 t cycles = ;11--restore return address of calling function
;16--return to calling function
;16--r
  *******************
                                 FIGADI gets 1 float from the stack, puts it into fpp, and restores stack for c80. Called by "user-defined"; functions, not by fpmul or fpdiv.
  FLOAD1:
                                                                                                  :10--return addr for this block
                                 SHLD RETADR
                                 POP H
                                                                                                                 -return addr for calling function
                                 POP D
                                 POP B
                                                                                                    10--BD = argument
17--convert format & load FPP
                                 CALL C2AMD
                                PUSH H
PUSH H
PUSH H
                                 FUSH H
FUSH H
FUSH H
FUSH H
FUSH H
FUSH H
FUSH H
FUSH H
FUSH H
FUSH H
FUSH H
FUSH H
FUSH H
FUSH H
FUSH H
FUSH H
FUSH H
FUSH H
FUSH H
FUSH H
FUSH H
FUSH H
FUSH H
FUSH H
FUSH H
FUSH H
FUSH H
FUSH H
FUSH H
FUSH H
FUSH H
FUSH H
FUSH H
FUSH H
FUSH H
FUSH H
FUSH H
FUSH H
FUSH H
FUSH H
FUSH H
FUSH H
FUSH H
FUSH H
FUSH H
FUSH H
FUSH H
FUSH H
FUSH H
FUSH H
FUSH H
FUSH H
FUSH H
FUSH H
FUSH H
FUSH H
FUSH H
FUSH H
FUSH H
FUSH H
FUSH H
FUSH H
FUSH H
FUSH H
FUSH H
FUSH H
FUSH H
FUSH H
FUSH H
FUSH H
FUSH H
FUSH H
FUSH H
FUSH H
FUSH H
FUSH H
FUSH H
FUSH H
FUSH H
FUSH H
FUSH H
FUSH H
FUSH H
FUSH H
FUSH H
FUSH H
FUSH H
FUSH H
FUSH H
FUSH H
FUSH H
FUSH H
FUSH H
FUSH H
FUSH H
FUSH H
FUSH H
FUSH H
FUSH H
FUSH H
FUSH H
FUSH H
FUSH H
FUSH H
FUSH H
FUSH H
FUSH H
FUSH H
FUSH H
FUSH H
FUSH H
FUSH H
FUSH H
FUSH H
FUSH H
FUSH H
FUSH H
FUSH H
FUSH H
FUSH H
FUSH H
FUSH H
FUSH H
FUSH H
FUSH H
FUSH H
FUSH H
FUSH H
FUSH H
FUSH H
FUSH H
FUSH H
FUSH H
FUSH H
FUSH H
FUSH H
FUSH H
FUSH H
FUSH H
FUSH H
FUSH H
FUSH H
FUSH H
FUSH H
FUSH H
FUSH H
FUSH H
FUSH H
FUSH H
FUSH H
FUSH H
FUSH H
FUSH H
FUSH H
FUSH H
FUSH H
FUSH H
FUSH H
FUSH H
FUSH H
FUSH H
FUSH H
FUSH H
FUSH H
FUSH H
FUSH H
FUSH H
FUSH H
FUSH H
FUSH H
FUSH H
FUSH H
FUSH H
FUSH H
FUSH H
FUSH H
FUSH H
FUSH H
FUSH H
FUSH H
FUSH H
FUSH H
FUSH H
FUSH H
FUSH H
FUSH H
FUSH H
FUSH H
FUSH H
FUSH H
FUSH H
FUSH H
FUSH H
FUSH H
FUSH H
FUSH H
FUSH H
FUSH H
FUSH H
FUSH H
FUSH H
FUSH H
FUSH H
FUSH H
FUSH H
FUSH H
FUSH H
FUSH H
FUSH H
FUSH H
FUSH H
FUSH H
FUSH H
FUSH H
FUSH H
FUSH H
FUSH H
FUSH H
FUSH H
FUSH H
FUSH H
FUSH H
FUSH H
FUSH H
FUSH H
FUSH H
FUSH H
FUSH H
FUSH H
FUSH H
FUSH H
FUSH H
FUSH H
FUSH H
FUSH H
FUSH H
FUSH H
FUSH H
FUSH H
FUSH H
FUSH H
FUSH H
FUSH H
FUSH H
FUSH H
FUSH H
FUSH H
FUSH H
FUSH H
FUSH H
FUSH H
FUSH H
FUSH H
FUSH H
FUSH H
FUSH H
FUSH H
FUSH H
FUSH H
FUSH H
FUSH H
FUSH H
FUSH H
FUSH H
FUSH H
FUSH H
FUSH H
FUSH H
FUSH H
FUSH H
FUSH H
FUSH H
FUSH H
FUSH H
FUSH H
FUSH H
FUSH H
FUSH H
FUSH H
FUSH H
FUSH H
FUSH H
FUSH H
FUSH H
FUSH H
FUSH H
FUSH H
FUSH H
FUSH H
FUSH H
FUSH H
FUSH H
FU
  FIGAD2 gets 2 floats from the stack, puts them into fpp, and restores the stack for c80
  FLOAD2:
                                 POP H
SHLD RETADR
                                                                                                  ;10--return addr for this block
                                 POP H
                                                                                                                 -return addr for calling function
                                 POP D
POP B
                                                                                                              --BD = second argument
--convert format & load FPP
                                 CALL C2AMD
POP D
                                 POP B
                                                                                                               --BD = first argument
                                 CALL C2AMD
                                fix stack for c8
                                PUSH H
PUSH H
PUSH H
PUSH H
                                                                                                ;11 \times 5 = 55
                                 PUSH H
                                                                                                  restore return address of calling function
                                 LHLD RETADR
                                 LHLD RETADR ;16—return to calling function PCHL; 4— without disturbing stack;185 t cycles = 46.25usec, + 2 * 46 (for C2AMD) = 138.25usec
                                                                                                ; used by all FPP load routines
    *******************
   ***********************
                                 'fpmask() allows the user to specify which error bits are tested for error detection. The argument to fpmask
```

```
:becomes the ERRMASK that is ANDed with the status word
             to detect a hardware (FPP) error.
                                                                                                                                                   DOIT-GETIT starts an FPP operation, tests for error,
            PUBLIC fromask
fpmask:
                                                                                                                                                    send command in A to FPP
OUT CREG ;11—send command
IN CREG :10
                                      :return address
                                                                                                                                                   OUT CREG
IN CREG
ORA A
                                                                                                                                      DOIT:
             POP B
                                      ;argument
:fix stack
            PUSH B
PUSH H
                                                                                                                                                   JM WAIT ;10—until done
;11 + n*24 t cycles = 2.75 + 6n usec (X)
            MOV A,C
ANI ERRBITS
                                      ;get the user-specified error mask : and mask out all but the genuine error bits
             STA ERRTEST+1
                                                                                                                                                    A contains error code
                                                                                                                                      ERRTEST:
                                                                                                                                                                             ; 7—default = test all error bits
:10—if error found, else fall through to GETIT
                                                                                                                                                    ANI ERRBITS
JNZ FPERR
                                                                                                                                                    get top of fpp's stack into BD
            FPP Error handling routine print message according to what sort of error occurred
                                                                                                                                      GETIT:
                                                                                                                                                    IN DREG
FPERR:
                                                                                                                                                   MOV B, A
                                                                                                                                                                             10
            LXI D,EMSGO
CALL PRMSG ;pri
MOV C,A
WVI B,MSGPTR-ETYPES
LXI H,ETYPES ;M=f
                                      ;print general message
;save error code
yPES ;# of codes to check
;M=first code in the list
                                                                                                                                                   MOV C,A
IN DREG
                                                                                                                                                                             10
                                                                                                                                                   MOV D, A
             LXI D.MSGPTR
                                      : (DE) = address that contains
                                                                                                                                                    MOV E,A
                                          location of message for first error code
ERCHEK:
                                                                                                                                                    ;Fall through to AMD2C, which converts FPP format in BD
            ANA M
JMP ERMATCH
MOV A,C
INX H
INX D
INX D
                                       restore error code
                                                                                                                                                    ;AMD2C is based on suggestions by J.Shook, Electronics Lab, ;Dept.of Chemistry, SUNY Stony Brook
                                       advance to next code and message
                                                                                                                                       AMD2C:
             DCR B
JNZ ERCHEK
                                                                                                                                                    MOV A,C
ORA A
JP C80ZERO
             JNZ ERCHEK ; more codes to test; should never fall through, but if it does, will print 'huh?'
                                                                                                                                                                              :10--bit 7=0 implies value is 0
                                                                                                                                                   JP C80ZERO ;10-DIT /-0 Implies Value
;take care of mantissa sign
;A-complements bit 7 of B, among other things
ANI 80H ;7-mask out all the garbage
XRA C ;4-hi bit of C was 1 in AMD format, so this
MOV C,A ;4- sets the hi bit of C to mantissa sign
ERMATCH:
             XCHG
MOV E,M
INX H
                                       : (HL) holds address of error message
                                                                                                                                                   MOV C,A ; 4— sets ; take care of exponent sign MVI A,40H ; 7
ANA B ; 4—is expo MOV A,B ; 4
JZ POSEXP ; 10—no, set ANI 7FH ; 7— yes, MOV B,A ; 4
RET ; 10
             MOV D.M
             JMP ERREXIT
                                                                                                                                                                                    -is exponent negative?
            DB CR, LF, LF, FPP error: $'
DB 'overflows'
DB 'underflows'
                                                                                                                                                                              10-no, set hi bit to 1 (add 128)
EMSG0:
EMSG1:
EMSG2:
EMSG3:
EMSG4:
                 'sgrt or log of negative numbers'
'divide by U$'
'argument of asin, acos, or exp too large$'
'hun?$' ;should never occur!
             DB
            DB
DB
DB
                                                                                                                                       POSEXP:
 FMSG5 .
                                                                                                                                                    ORI 80H
                                                                                                                                                                              ;set hi bit for positive exponent
FMSGX:
                                                                                                                                                    MOV B,A
                                                                                                                                                    format conversion delay identical whether exponent is + or -
ETYPES: DB OVRFLO, UNRFLO, TOOBIG, NEGARG, DIVZER MSGPTR: DW EMSG1, EMSG2, EMSG5, EMSG3, EMSG4, EMSGX
                                                                                                                                       C80ZERO:
                                                                                                                                                    XRA A
MOV B,A
RET
 :short cut-no time calculated
             Next come the hardware floating point routines themselves. The multiplcation routine contains most of what the other routines use, so it is listed first. PUBLIC fpmul
                                                                                                                                                      (DOIT-ERRIEST-GETIT-AMD2C takes 156 t cycles = 39usec, + X (for operation))
                                                                                                                                                    '41 t cycles = 10.25usec, + 46 (C2AMD) + 72 (FLD1) + 39

'+ X (DOIT) = 167.25 + X usec
femul:
             Note: for fp multiply and divide, c80 passes the first arg in the stack, the second in BD. For the intrinsic multiply and divide operations, the calling program does NOT have to remove args from the stack upon return! This is quite different from the situation with user-defined functions.
                                                                                                                                        ;float sqrt(x) float x;
                                                                                                                                        sart:
                                                                                                                                                     CALL FLOAD1
                                                                                                                                                    MVI A, FSQRT
             take 2nd arg from BD, convert to amd format, and pass to fpp CALL C2AMD ;17
             take 1st arg from stack, convert format, and pass to fpp CALL FID1 :17
                                                                                                                                        ;float sin(x) float x;
             isend command, test for error, return with result in BD MVI A,FMUL ; 7; fall through to DOIT-ERRIEST-GETIT-AMD2C
                                                                                                                                                     PUBLIC sin
```

sin:

```
CALL FLOAD1
MVI A,FSIN
JMP DOIT
;float cos(x) float x;
PUBLIC cos
cos:
           CALL FLOAD1
           MVI A,FCOS
JMP DOIT
;float tan(x) float x;
tan:
           CALL FLOAD1
           MVI A, FTAN
;float asin(x) float x;
PUBLIC asin
                                 /* arc sin in radians */
           CALL FLOAD1
          MVI A, FASIN
;float acos(x) float x;
acos:
          CALL FLOAD1
MVI A FACOS
JMP DOIT
;float atan(x) float x;
PUBLIC atan
atan:
          CALL FLOAD1
MVI A, FATAN
JMP DOIT
;float log(x) float x; /* log10 */
          CALL FLOAD1
          MVI A, FLOG
;float ln(x) float x;
                               /* log e */
ln:
          CALL FLOADL
MVI A,FLN
JMP DOIT
;float exp(x) float x;
exp:
          CALL FLOAD1
MVI A FEXP
JMP DOIT
;float pwr(x,y) float x,y;
PUBLIC pwr
                                          /* x to the yth power */
pwr:
          CALL FLOAD2
          MVI A XCHF
OUT CREG
IN CREG
ORA A
                                     -send command
PWAIT:
          JM PWAIT
                                ;10-until done
          MVI A FPWR
JMP DOIT
;<<<<>></>
;</>
;briefly back to the original source for fltlib—
pophrt: POP
                    H
```



```
isince divlo.: is called by an external routine, I left it alone.

CALL pushf.
LXI B.8420H
D.0000H
            LXI
CALL
                      movfr.
           POP
fdivt:
                       В
                       D
```

;<<<<<<<<<<<<<<<<<<>the fdiv: routine is replaced by fpdiv:, and muldiv: is not needed

PUBLIC fpdiv fpdiv:

take 2nd arg from BD, convert to amd format, and pass to fpp CALL C2AMD ;17 take 1st arg from stack, convert format, and pass to fpp CALL FID: 17

SWAP FIDI STACK, CON SWAP FIDI'S A AND B registers FIDI STACK, CON TO CREG FID  STACK, -send command DWAIT:

;10-until done ;send command, test for error, return with result in BD MVI A,FDIV ; 7
MMP IOIT ;10
;takes 169.75usec + X plus delay for register swap

helps save time, money and cut frustrations. Compare, evaluate, and find products.

#### SERVICES

Programmer's Referral List Dealer's Inquire Compare Products Help find a Publisher Newslette Rush Order Over 700 products

Evaluation Literature free
 Over 700 produ
 BULLETIN BOARD - 7 PM to 7 AM 617-826-4086

#### SERVICE: FREE NEWSLETTER

Software development and AI on micros: trends, forecasts, controversies, innovations, and techniques. Plus announcement of 80 NEW tools. CALL for "Newsletter Packet.

#### RECENT DISCOVERIES

Fortran >> C - FORTRIX creates maintainable translations. MSDOS \$995

#### ARTIFICIAL INTELLIGENCE

ARITY/PROLOG-full, debug, to ASM&C, 16 Meg use, windows, strings. With compiler \$1950. MSDOS \$495

EXSYS - Expert System building tool. Full RAM, Probability. Why, serious, files PCDOS \$365

GC LISP - "COMMON LISP", Help. tutorial, co-routines, compiled functions, thorough. PCDOS Call

Insight 2 by Level 5 - backward, forward, partitions, dB2 PCDOS \$449

LISP-86- "COMMON" subset tutorial, editor, PP, trace. Best to learn. All MSDOS Only Only \$75

M Prolog - full, rich, separate MSDOS \$725 work spaces.

PROLOG-86 - Learn fast. Standard, tutorials, samples of Natural Language. Exp. Sys. MSDOS Call

TLC LISP - "LISP-machine"-like. all RAM, classes, turtle graph., 8087, Compiler. CPM-86. MSDOS \$225

WALTZLISP - "FRANZLISP" - like. 611 digits, debugger, large programs. CPM80 **MSDOS \$149** 

CADSAM FILE SYSTEM - full ISAM

Compiles full syntax of IBM, 640K,

Ask about ISAM, other addons for BASIC

**EDITORS FOR PROGRAMMING** 

BRIEF Programmer's Editor - undo.

EMACS by UniPress - powerful, multi-

file, windows, DOS, MLISP language

built in. Source: \$949 MSDOS \$299

FirsTime by Spruce - Improve produc-

tivity. Syntax directed for Turbo (\$70),

Pascal (\$235), or C (\$285).

Quick BASIC by Microsoft -

Data Manager - full source

InfoREPORTER - multiple

TRUE BASIC - ANSI

windows, reconfig.

Prof. Basic - Interactive, debug

in MBASIC source. MSDOS \$150

MicroProlog - improved

BASIC

BASICA.

**CB-86 - DRI** 

MSDOS \$229

PCDOS \$ 85

MSDOS 325

PCDOS 115

PCDOS 85

PCDOS 119

86/80 75

8086 159

95

PCDOS 179

PCDOS 119

**PCDOS** 

CPM86, MSDOS 419

PCDOS

#### **C ADDONS**

MegaMax

COMMUNICATIONS by Greenleaf (\$149) or Software horizons (\$139) includes Modem7, interrupts, etc.

supported, thorough, portable, obiects, state sys. Source MANY \$600 CIndex + -full B+Tree, vari. length field. Source, no royal. MSDOS \$359 dbVista FILE SYSTEM - full indexing, plus optional record types, pointers. Source, no royalties. MSDOS \$450 Faster C Lattice & C86 users elimi-

PC Lint - full C program checking and big, small model. All C's. MSDOS \$85

CHelper: DIFF, xref, more	86/80	135
CTree - source, no royalties	ALL	345
CURSES by Lattice	PCDOS	110
C Utilities by Essential	MSDOS	149
dBC ISAM by Lattice	8086	219
Greenleaf-200 + , fast.	MSDOS	149
PHACT-up under UNIX, addons	MSDOS	225
ProScreen - windows	PCDOS	275
Windows for C - fast, reliable	MSDOS	175

#### CLANGUAGE

C-terp Interpreter by Gimpel, full K&R, OBJ and ASM interface. MSDOS \$249 8087

INSTANT C - Interactive development - Edit. Source Debug, run. Edit to Run - 3 Secs. MSDOS \$399

"INTRODUCING C" - Interactive C to learn fast. 500 page tutorial. examples, graphics **PCDOS** 

Q/C 88 by CodeWorks with full compiler source, produces decent code, has cross & MSDOS \$295 native

Wizard C - Lattice C compatible, full sys. III syntax, lint included, fast, lib. source. MSDOS \$399

MSDOS: C86-8087, reliable call Lattice C - the standard call Microsoft C 3.0 - new 259 RUN/C - Interpreter 119 Williams - debugger, fast call 125 CPM80: BDS C - solid value MACINTOSH: Hippo Level 1 109 Consulair's MAC C with toolkit

Compare, evaluate consider other Cs

Source. Ask for Greenleaf demo. C SHARP Realtime Toolkit-well

nate Link step. Normal 27 seconds. Faster C in 13 sec. MSDOS \$ 95

CHelper: DIFF, xref, more	86/80	135
CTree - source, no royalties	ALL	345
CURSES by Lattice	PCDOS	110
C Utilities by Essential	MSDOS	149
dBC ISAM by Lattice	8086	219
Greenleaf-200 + , fast.	MSDOS	149
PHACT-up under UNIX, addons	MSDOS	225
ProScreen - windows	PCDOS	275
Windows for C - fast, reliable	<b>MSDOS</b>	175

#### FORTRAN LANGUAGE

MacFORTRAN - full '77, '66 option. toolbox, debugger, 128K or 512K. MAC \$369 ASM-out option

RM/Fortran - Full '77, BIG ARRAYS. 8087, optimize, back trace MSDOS \$429 debug.

Ask about Microsoft, Supersoft, others.

MS FORTRAN-86 - Improved. MSDOS 239 DR Fortran-86 - full '77 8086 249 PolyFORTRAN-XREF, Xtract PCDOS 149

#### LANGUAGE LIBRARIES

MultiHALO Graphics-Multiple video boards, printers, rich. Animation, engineering business.

ANY MS language, Lattice, C86 \$195, for Turbo \$95.

Screen Sculptor - slick, thorough, fast, BASIC, PASCAL. PCDOS \$109 GRAPHMATIC - 3D, FTN, PAS PCDOS 125 MSDOS 199.

File MGNT: BTrieve - all lang. Micro: SubMATH - FORTRAN full 86/80 250 MetaWINDOW - icons, cup PCDOS 119 PANEL - many lang., terminals MSDOS 209

#### OTHER LANGUAGES

239

Professional Pascal - for performance; extensions like "packages"; "Iterators"; 5 memory models; 64 bit 8087; strings. Space vs. speed optimization options. MSDÓS \$895

SNOBOL4 + -great for strings. MSDOS \$ 85 patterns. MacASM - full, fast, tools MAC 99

Assembler & Tools - DRI PC FORTH - well liked 8086 149 MSDOS 89

#### SUPPORT PRODUCTS

PLINK 86 - a program-independent overlay linker to 32 levels for all MS languages, C86 and Lattice. \$299

Multilink - Multitasking PCDOS 265 Pfinish - Profile by routine MSDOS 299 MSDOS 85 Polylibrarian - thorough PolyMAKE PCDOS 85 ZAP Communications - VT100. PCDOS 85 TEK 4010 emulation, full xfer.

#### COBOL

Microsoft Version II - upgraded. Full Lev. II, native, screens, MSDOS \$500

CPM, MSDOS 475 Macintosh COBOL - Full. MAC 459 MicroFocus Prof.-full PCDOS call Rvan McFarland-portable MSDOS 695

Call for a catalog, literature, and solid value

THE PROGRAMMER'S SHOP™

128M Rockland Street, Hanover, MA 02339 Mass: 800-442-8070 or 617-826-7531 1085 Note All prices subject to change without notice Mention this ad Some prices are specials Ask about COD and POs All format's available UNIX is a trademark of Bell Labs

#### XTC - multitasking DEBUGGERS

PMATE - powerful

VEDIT - well liked

C Screen with source

Epsilon - like EMACS

PCDOS 149 Advanced Trace 86 Symbolic Atron Debugger for Lattice, MSFTN PCDOS 369 Periscope Debugger -PCDOS 269 Pfix Plus Debugger MSDOS 299 TRACE86 debugger ASM MSDOS 115

MEX-PC **Full-featured** modem software for your IBM-PC (Versions also available for Tandy 2000 and most CP/M machines). Now can be menu driven • Fully programmable function keys • Simple built-in programming language applications custom development . Choice of 8 background/foreground colors • All popular protocols (KERMIT available Dec. 85) • Automatic repeat dialing • Runs DOS commands and programs while on-line "Clones" customized versions.

**REO** — REmote Operation module with password security. This inexpensive add-on module adds remote access capability to your MEX program. It allows you to call up your office computer from home — or your home computer from your office — and swap data or text files, even programs. Download a spreadsheet, rework it at home, then send it back, updated, to your office. Password security keeps unauthorized persons from gaining access to sensitive files.

TEM — Intelligent terminal emulation add-on module for MEX-PC. As shipped, MEX emulates an ADM-3A equivalent terminal. TEM expands MEX to emulate either a Televideo 925 or DEC VT52/VT100.

**TEM** is full-function emulation, allowing you to use remote text processors and spreadsheet programs running on mainframes that require a specific terminal interface. Simple installation. Fully documented.

NightOwl Connection multi-user on-line service that provides you with round-theclock access to MEX support, plus all the latest and best in public domain and user-supported software. The Connection features 36 megabytes of free software - some of it exclusive to Connection subscribers — including 18 megabytes worth of programs for the IBM-PC and compatibles. MEX-PC owners can download all updates to their communications program free of charge!

**\$100/yr.** (\$50/yr. renewal)

\$59.95

\$29.95

\$29.95

All MEX products have a 30-day, money-back guarantee.

# MEX 'n' Match

		Cross-		
FEATURE	MEX-PC	talk®	PC-Talk <sup>®</sup>	Symphony <sup>®</sup>
"CLONE" customized versions	YES	NO	NO	NO
Run DOS commands & programs	YES	YES	NO	NO
Repeat dialing	YES	YES	NO	NO
List dialing	YES	NO	NO	NO
Maximum baud rate	57,600	9,600	1,200	9,600
"Interactive" script files	YES	YES	NO	YES
Programmable keys	40	10	10	***
Modem-7 batch transfers	YES	NO	NO	NO
CompuServe transfer protocol	YES	NO	NO	NO
Price (suggested retail)	\$60	\$195	\$35	\$695

\*\*\* Symphony supports keyboard "macros."

MEX and MEX-PC are trademarks of NightOwl Software, Inc.  $\bullet$  CROSSTALK is a registered trademark of Micro Stuf  $\bullet$  SYMPHONY is a trademark of Lotus Corporation  $\bullet$  PC-TALK is a trademark of Headlands Press, Inc.

NightOwl Software Inc., Rt. 1, Box 7, Ft. Atkinson, WI., 53538

#### MEX PACK.....\$99.95

As a special introduction to our remote operating module and terminal emulation system, we're offering an all-in-one package for a limited time only. MEX-PACK is a complete communications package that includes: MEX-PC (version 1.50); REO remote operating module; TEM intelligent terminal emulation module; and a six-month subscription to the NightOwl Connection. Purchased individually, the items in this package would cost you \$144.85 — a savings of almost \$45!

Give us a toll-free call at 1-800-NITEOWL In Wisconsin, 1-414-563-4013







S-100 BUS
Mainframes
With Patented
cooling, and
constant voltage
power supplies



Disk Drive
Enclosures for
Floppy disk,
Hard disk, Tape
Backup or
Combinations.

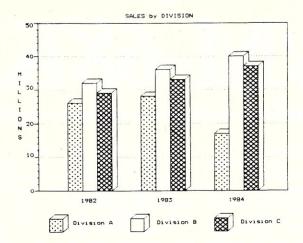
PARA DYNAMICS builds a variety of modern, efficient, trouble-free expandable housing systems for most S-100 BUS configurations. Whether a rack mount, desk top, or stand alone, our patented superefficient heat dissipation system can end your board-level failures due to high temperatures. Please call today for full details. (602) 991-1600 PARA DYNAMICS CORPORATION • 7895 EAST ACOMA • SCOTTSDALE, AZ 85260

**\*49** 95

\$69<sup>95</sup>

CP/M-80

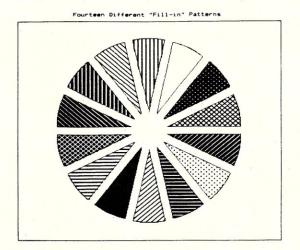
MS-DOS / PC-DOS

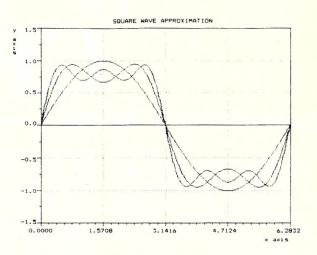


the complete BUSINESS and SCIENTIFIC printer graphics program

#### BUSINESS APPLICATIONS

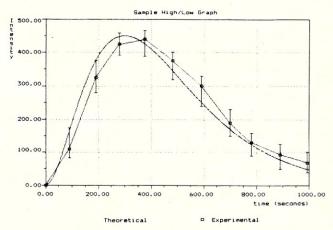
- \* display floating point data directly from spreadsheets, data bases, and word processors (or the keyboard) in a wide variety of bar, pie, line, and scatter plots
- \* plot and group up to 6 different variables on a single graph, distinguished by up to 14 different "fill-in" patterns and 8 different point-plotting symbols
- menu driven operation supporting automatic graph scaling, labeling, and legend creation
- \* program default values may be set once and for all





#### SCIENTIFIC APPLICATIONS

- \* simple interface allows plotting floating-point data obtained from all popular programming languages
- \* plot any number of curves (e.g. experimental data vs. theoretical values) on the same graph, choosing from 8 different plotting symbols.
- \* automatically created legends distinquish variables
- \* add up to 5 different-density grid lines, and choose from a wide variety of numerical labeling options
- \* high/low graphs are supported directly



TERMS: We ship via first class mail. The above prices include \$5.00 for s/h. (Orders outside USA require additional \$5.00 for postage. NJ residents add 6% tax.) When ordering you MUST state your computer and printer make and model. We support MS-DOS (PC-DOS) version 2.0 or later on computers with at least 192k RAM, and CP/M-80 version 2.2 or later on 280 computers (other than Apple) supporting a TPA of at least 54k (requires 64k of RAM). Most soft-sector disk formats are available. (If you can read several formats, please send us a list.) GRAF 3.0 works with any printer fully compatible with one of the following: Epson FX, RX, LX, MX (with GRAFTRAX), or LQ-1500; C. Itoh Prowriter; NEC 8023A, Star Micronics Gemini 10X, 15X, SG-10, SG-15, IBM Graphics Printer, Okidata 192, and earlier Okidata models equipped with the 'IBM Plug 'n' Play' chips. (If you have an Okidata printer, other than the 192, the Plug 'n' Play chips are required!)

GRAF 2.0 Update Policy: Returning your original GRAF 2.0 disk to MSC entitles you to \$20.00 off the above prices.



27 Forest Avenue

Port Jefferson Station

New York 11776-1820

CP-M - DRI. MS-DOS - MicroSoft

# Bringing Up CP/M-68K

by J.L. Calaway & Ben Hill, Jr.=

A few months ago, we were developing an idea for a new product. As the investigation proceeded, it became apparent that the real-time processing requirements would exceed the capabilities of an 8-bit processor by a wide margin. It was time to look into the world of 16 bits.

We currently manufacture equipment based on the S-100 bus and it was decided not to change buses in midstream. We knew we needed speed and most of the 16-bit processors seemed to have plenty. Programming ease and flexibility loomed large in our decision, as well as hardware multiply and divide capability along with plenty of room for expansion. These basic requirements can be met by several 16-bit processors, but the Motorola 68000 was given the edge for its extended, linear addressing facility, along with its programming similarity to the DEC PDP-11, a minicomputer with which we have had past experience.

With the choice of processor settled, the next order of business was to find some compatible hardware and software. Since CompuPro markets an S-100 68000 processor card and we have used a number of their boards, we felt this would solve the hardware problem nicely. For software, we decided to go with Digital Research's CP/M-68K.

Anxious to press on after the delivery of the hardware and software, we now devoted our attention toward finding a Z80/68000 cross-assembler to work with our existing Z80 computer. Avocet Systems and Quelo have such software. We opted for the Quelo version, but the Avocet cross-assembler should work as well.

#### **GETTING THE SYSTEM TOGETHER**

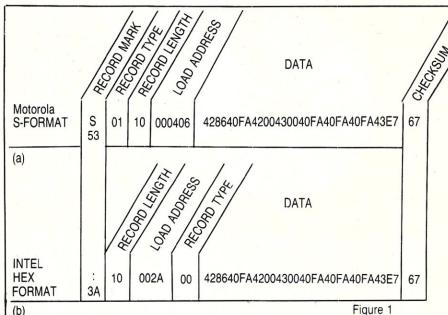
A swift appraisal of the Digital Research documentation disclosed that the BIOS listing required the use of a Tarbell double-density disk-controller! Oh, no time like the present to replace our old, single-density model. A panic call was placed to our dealer (pusher?), Patio Computer, in Los Angeles. For-

tunately for us, they rounded up a controller in record time. Yea Patio! Now we could begin work in earnest.

A thorough reading of all the documentation was the next item of business. The new CP/M-68K manuals are several light years ahead of the old, turgid, CP/M-80 manuals. Its a good thing, too, because it turned out that we would get no additional help from Digital Research. We tried to contact them several times during the painful (and expensive) start-up process. Each time, the customer service desk promised to have someone call back on the problem, but nobody ever did.

We used the sample assembly language, BIOS listing in the the CP/M-68K manual as a guide. Unfortunately, while the mnemonics and the

logic in the listings are correct, in our copy of the manual, some of the assembled op-codes were incorrect. Things like this are not especially helpful when implementing something new, complex and unfamiliar. However, things could be worse - and they quickly got that way. The operating manual provided for the 68000 CPU was typical CompuPro documentation - exasperatingly brief. At one point, in response to our call for technical assistance, we were informed by CompuPro that they would not give us any assistance. We would only be able to get the information secondhand, from the distributor! The distributor didn't know the answer, of course. In contrast, we are happy to report, the people at Quelo not only



Motorola S-record format (a), is similar to, but not interchangeable with, INTEL hex format (b). It has a variable size load-address which may be 2, 4 or 6 bytes depending on data type. The type is a hex number (0 - 9), depending on whether record is for file housekeeping, actual program data or an end-of-file record. INTEL format has a fixed,

2-byte load-address, and currently, all record types are 00. Data portions of both records are 8-bit words represented by two ASCII HEX characters. The checksum is negative sum of all the bytes after the record mark. Thus, ignoring carries, the sum of all the bytes plus the checksum equals

answered several questions about their cross-assembler's operation by phone, but have twice updated the assembler, sending along a new disk at no cost,

each time. Yea Quelo!

Further reading of the CP/M documentation disclosed the fact that CP/M-68K is configured to run with the Motorola EXORmacs development system for the 68000. Since we didn't have one of these systems, another approach had to be used. CP/M for the 68000 is similar in concept to the old 8080 CP/M. You have the CCP (Command Control Processor) that handles commands from the system terminal, the BDOS (Basic Disk Operating System) that processes all the disk activity, and the BIOS (Basic Input/Output System) that handles all the interfacing with the printer, terminal, disks and other peripherals.

#### **MODIFYING THE SOFTWARE**

The CP/M68K system file (SR400.SYS) contains the CCP and the BDOS. This file is a Motorola S-record format file and contains no BIOS. Since the BIOS is hardware dependent, it must be written to fit the system in use. A listing of a sample BIOS is provided by Digital Research in an assembly language file called ERGBIOS.S. This listing can be used as a starting point for creating your own. The Motorola S-file (figure 1a), is an all ASCII file. Everything in the file is in hex code. It serves the same purpose as the familiar INTEL hex format (figure 1b), and allowed us to read the file data.

It was obvious at this point that we would have to do a bit of work on the software to accomplish the following:

- Modify the CP/M BIOS to work with the hardware and cross- assembler.
- Work out a method of downloading the HEX S-files from the 8" standard CP/M release disk into the 68000's system.
- Provide a method of displaying and changing the 68000's memory.
- Provide a method of jumping to and executing code stored in the 68000 memory to check out the BIOS modifications and start the system running.

Modifying the BIOS was not too difficult. We had a cross-assembler and a good bit of experience with CP/M BIOS requirements from earlier systems, so it was a matter of copying the CP/M supplied sample into our Z-80 system in order to modify some of the lines of code to work with our 68000 hardware. We did find that some of the listed code in the sample BIOS wouldn't assemble with the Quelo cross-assembler, but this was simply a syntax problem and a minor wording change here and there

readily converted the code so it would assemble properly.

A few Input/Output addresses required changing in order to resolve the difference between the way the CP/M-68K BIOS and the CompuPro board sees I/O addresses. The Godbout CPU uses the top 64K of memory for I/O addresses. There are no IN or OUT instructions in the 68000. Instead, it sees everything as being memorymapped. For example, address of FF0001H is converted to port 1 by the CPU board. The top 64K address of 'FF' identifies it as a peripheral access address/instruction. The sample BIOS, on the other hand, expected to see an address of FFFF01H for the same port, so it was necessary to change the listed BIOS address to FF0001H. All the diskaccess ports were changed as well as the console data and status ports.

Another BIOS change necessary was an adjustment in the step-rate value loaded into the disk controller board. The disk I/O board uses the bus clock for timing. If this clock is too fast, the disk stepping motor won't be able to keep up. The step-rate is a software-loaded variable that may be changed to get proper stepping-motor action. The Tarbell disk-controller manual lists the byte that has to be changed in the BIOS to adjust the rate.

The final change was to insert the address of the Command Control Processor (\_\_ccp), into the BIOS. This is the address location the system will jump to on a warm-boot command. The BIOS label is 'WBOOT:', and the required \_\_ccp address is supplied with the CP/M-68K release notes. After the BIOS changes were thought to be correct, it was assembled to give us a hex S-file ready to be down-loaded into the 68000 system.

#### **DEVELOPING A 68000 SYSTEM MONITOR**

We needed a simple monitor that we could burn into a prom that would allow us to download, display, change and execute programs and data. We looked about for just such a program, but couldn't find it, so we decided to do our own. The results are shown in listing 1. This simple tool is an invaluable aid when struggling with programming at the machine level in an unfamiliar system. The listing is heavily commented and should prove interesting to those of you who haven't had a chance to see much 68000 assembly language software. In our development system, we had the convenience of two terminals. One for the Z-80 and the other dedicated to the 68000. If you haven't the luxury of two terminals, the alternate, shown in figure 2, works as well.

There are three commands in the monitor, S (Substitute), L (Load), G (Go). While there is virtually no error checking in the program, it does the job. Once the monitor has been burned in a PROM and inserted into the 68000 system it is ready for use.

To change the data at memory location 1000H (hex), for example, type:

\$1000 < RETURN > The display will show:

00001000 XX where XX is hex data at that location. Enter the desired data change in hex, followed by a < RETURN>. The new data will be entered at the displayed memory location. For no change, just hit < RETURN>. To return to the monitor command mode, type a PERIOD (.). The monitor prompt, (also a PERIOD), will re-appear.

To start a program at location 1000H type:

G1000 < RETURN>

The program will jump to that location and execute. In essence, the 'G' command acts as a jump-to-subroutine. If the code at the jump location ends with a return instruction, control returns to the monitor and the prompt reappears. The 'G' command is great for checking things like altered BIOS routines. To download an S-format hex file, enter the 'L' command. This starts the 68000 monitor program running. The Z-80 BIOS is altered slightly so that PIP can call PUNCH (or any unused IOBYTE label) to output characters to the RS-232 port connected to the 68000 (figure 2). The monitor program loops while waiting for data to appear on this line. When it does, the monitor strips off the non-data portion of the incoming S-file, converts it to binary machine-code and loads it into consecutive memory locations. The command sequence is:

L < RETURN > on 68000 system.

PIP PUN: = ERGBIOS.HEX < RETURN > on Z-80 system.

This command sequence downloads the file ERGBIOS.HEX byte-by-byte into the 68000. At the conclusion of the loading process, control returns to the monitor as indicated by the monitor prompt.

#### **BIOS TEST PROGRAM**

With our monitor working we tested our altered BIOS. To make that little job as simple as possible, we wrote a short program called BTEST (see listing 2) to give us some test data for the BIOS. This program allows the loading of data in registers D0, D1 or D2, jumping to a segment of code in the BIOS and returning with the data stored in a memory location labelled 'RESULT' (00201CH). The process allows section-by-section testing and lets you know if the program is work-

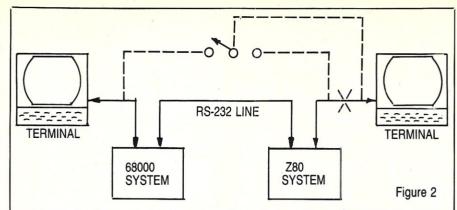
ing correctly. This approach is better than trying to run a whole new BIOS and wondering where the problem is if it doesn't run.

To test the console keyboard inputroutine, for example, load the altered BIOS and the BTEST program into the 68000 system. The CP/M read-consolecharacter routine is Function 3, so using the SUBSTITUTE command of our monitor, load 03H into register D0, (location 002000H), and enter G2000 < RETURN > . The system starts running at address 002000 and loops, waiting for a typed character. When a key is pressed, the monitor prompt reappears as the system exits the loop. Using the SUBSTITUTE command again examine the contents of location RESULT (202CH). If all is well, the hex value of the pressed key should be found there. If it isn't, something in the CONIN section of the BIOS isn't quite right. In a similar manner, all the functions - at least the ones that return a value - can be tested. In our case, we were fortunate enough to get all the right answers with no further changes.

#### IN CONCLUSION

Now that we had the BIOS checked out and working, things got easier. Using our monitor, we downloaded the SR400.SYS file along with the BIOS hex file. One final patch remained to be made at this point. Since this was the first time everything has been put together, the BDOS section of the system did not know the address of the new BIOS. Using the SUBSTITUTE command of our monitor, we inserted the BIOS INIT (initialization) address, into the required location in the BDOS. The BDOS address for this entry was provided with the CP/M-68K documentation. In our case the address was 004F97H. After completing the patch, at long last, everything was ready. Since the start address of the SR400.SYS is 0400H, we typed in G400 and hit < RETURN > . The reward for all our effort was synthesized in a twocharacter message displayed on the terminal screen: A>, the CP/M prompt.

Testing from this point on was merely a matter of making certain all the normal CP/M functions work. PIP, DDT, ED, DIR, etc., all the standard functions should be operational. Most users will want to continue on to develop an auto-loading, boot-up CP/M-68K system. The CP/M documentation supplied is fairly explicit about the additional steps necessary to accomplish this, but if there is sufficient interest perhaps we'll do another article on the procedure.



Z-80 to 68000 development system. each system has its own terminal and the two are connected through one RS-232 line operating at any convenient baud rate. Data and program output from Z-80 will be transmitted to 68000 via this line. A simple, PROM-based

monitor running in 68000 system controls loading and handling of incoming data. An alternative connection (dashed lines), allows single terminal to do same job by using a 3-pole, double-throw switch across RS-232 line to connect terminal to either system.

Although this project was somewhat trying, don't let it discourage you. The information in this article should do much to ease the pain if you decide to follow in our footsteps. It is actually more difficult to describe than to do. We feel that the 68000 chip is going become a defacto standard in the world of 16/32 bit microprocessors and as such, will have a long and productive life. As more companies come on-line with 68000 related products and software, system implementation will get easier.

Jack Calaway is an engineering consultant specializing in hardware and software systems for the television broadcast and post-production industry.

He has extensive experience with many types of computers, peripherals and videotape editing systems. His special interest in software is assembly languages and C, but he has an avid interest in other computer languages as well. When his schedule permits, his hobby is flying. His equipment ranges extensively from a PDP/11 to an IBM/PC with a 4 disk-drive S-100 system in between.

Ben Hill is president of Teleshows, Inc, a company that provides television production services to the broadcast industry. He has a special interest in computer business applications and uses Cobol extensively. His equipment is a three-disk, S-100 system. As a hobby, he is an avid photographer.

#### LISTING 2 \* BTEST A PROGRAM TO TEST THE BIOS CHANGES IN 68000 SYSTEM. WRITTEN BY J. L. CALAWAY, 03/17/85 \* ENTER THIS TEST PROGRAM WITH A CALL AFTER FIRST PATCHING THE \* REQUIRED VALUES IN REGISTERS DO, D1, AND D2 WITH THE MONITOR. ORG. L \$002000 MOVE.L #\$0000000, DO \* MOVE PATCHED DATA #\$00000000, D1 MOVE . L #\$00000000, D2 HOVE . L \* READ CONSOLE CHAR IN TRAP \* RETURN FROM TRAP WITH MOVE.L DO.RESULT \* DATA IN 'RESULT' REGISTER RTS # DO; SAVE IN MEMORY LOCATION RESULT: DC.L \$0 END

```
LOAD
                                                                      * THIS ROUTINE WILL DOWN LOAD AN S-FILE INTO THE 68000 MEMORY *
    A MONITOR FOR THE MOTOROLA 68000 MICROPROCESSOR TO ENABLE *
  LOADING PROGRAMS, CHANGING DATA VALUES, AND BEGIN EXECUTION *
AT ANY MEMORY LOCATION. 68000 ASSEMBLY LANGUAGE LISTING *
                                                                      LOAD:
  Copyright (C) 1985, Jack L. Calaway. All rights reserved.
                                                                               BSR
                                                                                       CRLF
                                                                                                                 * WE ARE HERE
                                                                      * FIND THE S-RECORD HEADER
                                                                      LOAD1:
* EQUATES
                                                                               CLR.B
                                                                                       04
                                                                                                  * D4=LENGTH FLAG
DATA
        EQU. L
                 $0FF0010
                                  * CONSOLE UART DATA
                                                                               BSR
                                                                                       GCHR
                                                                                                  # GET CHARACTER
                                                                               CMPI.B #$053,DO * IS IT AN 'S'?
STATUS
       EQU. L
                 $0FF0011
                                  * CONSOLE WART STATUS
                                                                               BNE.S
                                                                                       LOAD1
SDATA
        EQU. L
                 $0FF0020
                                  * DOWN LOAD WART DATA
                                                                                                  * IF NOT, TRY AGAIN
                                                                               BSR
                                                                                       GCHR
SSTAT
        EQU. L
                 $0FF0021
                                  * DOWN LOAD WART STATUS
                                                                              CMP1.B
                                                                                       #$030, DO # CHARACTER EQUALS ZERO
STACK
        EQU.L
                 $0000300
                                  * STACK BELOW CP/M-68K
                                                                                       LOAD1
                                                                               BEQ.S
                                                                                                  * TRY AGAIN IF SO
                                                                               CMPI.B
                                                                                       ##039,DO * CHECK FOR FILE END, (9)
        ORG
                 $0FD0000
                                                                               BEQ. S
                                                                                       LOADX
                                                                                                  # DONE IF SO
                                                                               CMPI.B #$032,DO # 4, OR 6 BYTES OF ADDRESS
* START UP CODE FOR GODBOUT CPU
                                                                               BEQ. S
                                                                                       LOAD3
                                                                               ADDQ. B #$001, D4 # PUT 1 IN LENGTH FLAG
   ON HARDWARE RESET, PROMS ON CPU BOARD ARE GLOBAL
                                                                      * GET BYTE COUNT
        DC.L
                                  * FIRST INSTRUCTION ADDRESS
                 $8
                                  * INITAL STACK VALUE
        DC.L
                 STACK
                                                                      LOAD3:
                                  * SWITCH PROMS TO REAL ADDRESS
        JSR. L
                 INIT
                                                                               BSR
                                                                                       GHEX
                                                                                                  # GET RECORD LENGTH
                                                                                                  * SAVE IN COUNTER
                                                                               MOVE.B DO, D2
                                                                                                 * ADJUST COUNT, AND TEST
* AND TEST FOR LONG OR SHORT ADDRESS
                                                                                       #$03,D2
                                                                               SUB1.B
* DO INITIALIZING TASKS
                                                                               TST.B
                                                                                       D4
                                                                                       LOAD4
                                                                                                  * SHORT
                                                                               BNE . S
                                                                               SUBQ. B #$001, D2 # LONG, SUBTRACT ONE MORE
INIT:
                                  * SET STACK POINTER
        MOVEA. L #STACK, A7
                                                                      * GET LOAD ADDRESS OF RECORD
                                  N OUTPUT A CR/LF PAIR
        BSR
                 CRLF
                                                                      LOAD4:
        MOVEQ
                #$04D, DO
                                  * THEN LOAD AND OUTPUT
                                                                               BSR
                                                                                       GADR
                 OUTCH
                                  # THE MONITOR SIGN-ON
        BSR
        HOVEQ
                #$036,DO
                                  * MESSAGE: M68K
                                                                      NOW GET FILE DATA
                 OUTCH
        BSR
        MOVEQ
                 #$038,DO
                                                                      LOAD2:
        BSR
                 OUTCH
                                                                                                  # GET BYTE OF DATA
                                                                               BSR
                                                                                       GHEX
                #$04B, DO
        HOVEQ
                                                                                                  * STORE IN MEMORY
                                                                               MOVE. B
                                                                                       DO, (AO)+
        BSR
                 OUTCH
                                                                                       #$001,D2
                                                                                                  * DECREMENT COUNT
                                                                               SUBQ. B
                                                                                       LOADS
                                                                                                  * CONTINUE
                                                                               BNE.S
                                                                                                  * SKIP CHECKSUM
                                                                               BRA.S
                                                                                       LOAD1
* BEGIN PROCESSING COMMANDS. THE PROGRAM
* RETURNS TO THIS POINT BETWEEN COMMANDS
                                                                      LOADX:
                                                                               RTS
                                                                                                  * RETURN FOR NEW COMMAND
START:
                                  * RESET STACK POINTER
        MOVEA. L #STACK, A7
                                                                      * GET TWO ASCII CHARACTERS FROM SERIAL PORT
                                  * NEXT LINE
                 CRLF
                                                                      * AND CONVERT TO ONE BINARY BYTE
                                  * OUTPUT THE MONITOR
        MOVEQ
                 #$02E,D0
                                                                      * RETURNS THE DATA IN THE DO REGISTER
                                    PROMPT CHARACTER:
        BSR
                 OUTCH
                                                                      # D1 IS CLOBBERED
                                  # GET A COMMAND
        RSR
                 INCH
        CMPI.B
                #$0D, DO
                                  * IGNORE CARRIAGE RETURN
                 START
        BEQ. S
                                  # ECHO THE CHARACTER
                                                                      GHE X:
        BSR
                 OUTCH
                                                                                                    * CLEAR TEMPORARY
                                  * 'S' = SUBSTITUTE
                                                                               CLR. B
                                                                                       D1
        CMPI.B
                #$053,DO
                                  * NOT 'S', TRY NEXT COMMAND
* ON 'S' GO TO SUBSTITUTE
                                                                                                    * GET HIGH NIBBLE
                                                                               JSR
                                                                                       CAHEX
        BNE.S
                 START1
                                                                                                    * SHIFT TEMPORARY LEFT
                                                                               ASL.B
                                                                                       #$4, D1
        BSR
                 SUBST
                                  * ROUTINE.
                                                                                                    * 'OR' WITH D1
                                                                               OR.B
                                                                                       DO . D1
                 CRLF
                                                                                                    * GET LOW NIBBLE
                                  # BACK TO START
                                                                               JSR
                                                                                       CAHEX
        BRA. S
                 START
                                                                                                    * POSITION HIGH NIBBLE
                                                                               ASL.B
                                                                                       #$4.D1
                                                                                                    * COMBINE LOW AND HIGH
START1:
                                                                                       D1, D0
               #$047,D0
                                  # IF COMMAND IS A 'G'
                                                                                       #$0000FF, DO
        CMPI.B
                                                                               ANDI.L
                 START2
                                  * JUMP TO GOTO AND BEGIN
         BNE . S
                                                                               RTS
                                  * EXECUTION
                 GOTO
        BSR
         BSR
                 CRLF
                 START
                                                                      * CONVERT ASCII TO HEX
         BRA. S
START2:
                                  # ON 'L' COMMAND, JUMP
         CMP1.B #$04C,D0
                                                                      CAHEX:
                 START
         BNE.S
                                  # TO THE LOAD ROUTINE
                                                                               BSR
                                                                                                    * GET CHARACTER
                                                                                       GCHR
                 LOAD
         BSR
                                                                               SUB1.B #$030,00
                                                                                                    * REMOVE ASCII
                                                                                                    # A-F?
         BSR
                 CRLF
                                                                               CMP1.8 #$00A, DO
                                  * NONE OF THE ABOVE
         BRA.S
                 START
                                                                               BLT.S
                                                                                       CAHEXI
                                                                                                    * NO
                                                                                                    * YES, SUBTRACT 7
                                                                              SUB1.B #$007, DO
                                                                      CAHEX1:
                                                                               RTS
                            GOTO
  THIS ROUTINE WILL JUMP TO INPUT ADDRESS AND BEGIN EXECUTION #
                                                                       * GET LOAD ADDRESS FROM SERIAL PORT
                                                                       * RETURNS WITH THE ADDRESS IN REGISTER AO
                                                                        WORKS JUST LIKE GHEX, BUT DOES 2 OR 3 BYTES
GOTO:
        BSR
                 INADR
                                           * GET THE ADDRESS
                                                                        RATHER THAN JUST ONE
        JMP
                 (AO)
                                           * JUMP TO IT
```

```
INADR:
GADR:
                                                                         CLR.L
       CLR. L
                                                                                               * TEMPORAY = 0
               D3
                                   * TEMPORARY=0
                                                                  INADR1:
       BSR
                GHEX
                                                                          BSR.S
                                                                                 INCH
                                                                                               * GET ASCII CHARACTER
        ASL.L
               #$08.D3
                                   * MAKE ROOM FOR NIBBLE
                                                                          CMPI.B #$OD.DO
                                                                                               # CR=END?
        OR.L
                DO. D3
                                                                          BEQ. S
                                                                                 INADRX
                                                                                               * YES
        BSR
                GHEX
                                                                         BSR
                                                                                 OUTCH
                                                                                               # SHOW
       ASL.L
               #$08.D3
                                                                         SUB1.B #$030,00
                                                                                               * STRIP ASCII
        OR.L
               DO. D3
                                                                         CMPI.B #$OA, DO
                                                                                               # O-9
        TST.B
                                   * LONG OR SHORT ADDRESS?
                                                                         BLT.S
                                                                                 INADR2
       BNE.S
               GADRX
                                   * SHORT
                                                                         SUB1.8 #$07,00
                                                                                               # FOR A-F
        BSR
               GHEX
                                                                 INADR2:
       ASL.L
               #$08,D3
                                   * LAST BYTE
                                                                         AND1.L #$0000000F, DO * CLEAR
        OR.L
               DO, D3
                                                                         ASL.L #$04,D1
                                                                                              * POSITION HIGH NIBBLE
                                                                         OR.L
                                                                                 DO, D1
                                                                                               * MAKE ONE BYTE FROM TWO NIBBLES
GADRX:
                                                                         BRA.S
                                                                                 INADRI
       MOVE.L D3, AO
                                                                 INADRX:
       RTS
                                                                         MOVE.L D1, AO
                                                                                               * ADDRESS TO ADDRESS REGISTER
                                                                         RTS
# GET SERIAL CHAR
                                                                 * PRINT ADDRESS
                                                                 * (AO) = DATA
GCHR:
       ANDI.B #$02,SSTAT
                                   * ANY WAITING?
       BEQ. S
               GCHR
                                  * NO
                                                                 PADR:
       MOVE.B SDATA, DO
                                  # GET IT
                                                                         MOVEQ #$04, D2
                                                                                               # PRINT EOUR BYTES
       AND1.B #$07F, DO
                                   * STRIP HIGH BIT
                                                                         MOVE.L AO, D1
                                                                                               * COPY ADDRESS
                                                                 PADR1:
                                                                         ROL.L
                                                                                               * SHIFT BYTES
                                                                                #$08,D1
*********
                                                                         HOVE . B D1 . DO
                                                                         ANDI.B #$OFF, DO
                      SUBSTITUTE
                                                                         BSR.S
                                                                                PHEX
                                                                                               . PRINT BYTE
* THIS ROUTINE WILL SUBSTITUTE DATA AT ANY MEMORY LOCATION *
                                                                         SUBQ. B #$001, D2
                                                                                               * COUNTER -1
                                                                         BNE.S
                                                                                 PADR1
                                                                                               * MORE TO PRINT
                                                                         RTS
SUBST:
       BSR
                INADR
                                   # GET ADDRESS
       BSR
               CRLF
                                   # CLEAN UP
                                                                * PRINT HEX
                                                                 * DO=DATA
SUBST1:
                                                                 PHEX:
       BSR
               CRLF
                                   # FOR NEW LINE
                                                                         MOVE.B DO,-(SP)
                                                                                              * SAVE LOW NIBBLE
       BSR
               PADR
                                   * PRINT ADDRESS
                                                                         ROR.B #$04,D0
                                                                                              * PRINT HIGH NIBBLE FIRST
        MOVEQ
               #$020,D0
                                   * SPACE
                                                                         BSR.S
                                                                                PHEX1
                OUTCH
                                                                         MOVE.B (SP)+, DO
                                                                                              * GET LOW NIBBLE BACK
        MOVE . B
               (AO), DO
                                                                PHEX1:
        BSR
               PHEX
                                   # PRINT CURRENT DATA
                                                                         ANDI.B #$OF, DO
                                                                                              * CLEAR LOW NIBBLE
        MOVEQ
               #$020, DO
                                                                        CMP.B
                                                                                              # A-F?
                                                                                #$0A, DO
        BSR
                OUTCH
                                   * SPACE
                                                                        BLT.S
                                                                                PHE X2
                                                                                              # NO
       RSR
                INCH
                                   * GET KEYBOARD CHAR
                                                                                #$07,D0
                                                                        ADD. B
                                                                                              # YES - CORRECT
               ##*OD, DO
       CMPI.B
                                   * NEXT ADDRESS?
                                                                PHEX2:
       BEQ. S
               SUBST4
                                   * YES
                                                                        ADD. B
                                                                                #$030,D0
                                                                                              # MAKE ASCIT
                OUTCH
        BSR
                                   # ECHO
                                                                         BSR.S
                                                                                OUTCH
        CMPI.B
               #$02E, DO
                                   # PERIOD EQUAL DONE?
                                                                        RTS
               SUBSTX
        BEQ. S
                                   # YES, EXIT
                                                                 * CRLF TO CONSOLE
* INPUT NEW BYTE OF DATA
                                                                CRLF:
       CLR.B D1
                                   # CLEAR REGISTER
                                                                         HOVEQ
                                                                                #$0D, DO
                                                                                              # CR
                                                                         BSR.S
                                                                                 OUTCH
* CONVERT 1 OR 2 ASCII CHARACTER
                                                                         MOVEQ
                                                                                #$OA. DO
* TO BINARY BYTE
                                                                 # PRINT CHAR IN REG DO TO CONSOLE
SUBST2:
        SUB1.B #$030,D0
                                   * STRIP ASCIL
        CMPI.B #$0A,DO
BLT.S SUBST3
                                                                OUTCH:
                                                                         ANDI.B #$01, STATUS # BUSY?
        SUB1.B #$07,00
                                                                                OUTCH
                                                                         BEQ. S
                                                                                              # YES
SUBST3:
                                                                         MOVE.B DO, DATA
                                                                                              # SEND
        ANDI.L #$000000F, DO
        ASL.L
               #$04,D1
        OR.L
                DO, D1
        RSR
                INCH
                                   * NEXT
                                                                 # INPUT CHAR FROM CONSOLE
        CMP1.B #$0D, DO
                                   * DONE?
        BEQ. S
               SUBST5
                                   * YES
        BSR
                OUTCH
                                   # NO
                                                                 INCH:
        BRA.S
               SUBST2
                                                                         ANDI.B #$02, STATUS * WAITING
SUBST5:
                                                                         BEQ. S
                                                                                LNCH
                                                                                              # NO
        MOVE. B D1, (A0)
                                                                         MOVE.B DATA, DO
                                                                                              # GET IT
                                   # STORE NEW DATA
SUBST4:
                                                                                              * CLEAR HIGH BIT
                                                                         AND1.8 #$07F,00
        ADDQ. L #$001, A0
                                  * NEXT MEMORY ADDRESS
        BRA.S SUBST1
SUBSTX:
                                                                 RTS
                                   * FINI
                                                                          THAT'S ALL FOLKS
* INPUT ADDRESS FROM CONSOLE
* EXIT WITH AO=ADDRESS
```

END

# Products

Now Available! FULCRUM'S New...

STATIC RAM


Battery Back-Up

8/16 Bit Transfers
24 Bit Extended Addressing \$495

Designed For Speed & Flexibility.

#### MPUZ CPU

This NEW MPUZ CPU utilizes the Z-80 8MHz uPas a basis for its 8MHz CPU for S-100 systems, and has been



carefully designed to meet the requirements of the IEEE -696 standard. The quality and performance this CPU provides is rarely found in \$-100 products, and you can see why... only \$299

- ► 4 or 8MHz clock rate
- ► Two RS-232 serial ports
- Centronics printer ports ► Real time clock with bat-
- tery back-up
- ▶ Vectored interrups to any block location in memory
- ▶ Programmable timer
- ► ROM monitor

- ► Power on Jump
- On board wait states
- ► 2K of RAM space
- ► 24-bit extended addressing
- ▶ Latched Status
- Front panel compatibility
- ► MPM support

#### Best Value In Disk Controllers.

#### **OMNIDISK**

Now the FULCRUM OMNIDISK offers S-100 systems users a unique marriage of component compatability and



technological innovation. These together produce features not found in any conventional disk controllers made today. See for yourself what tomorrow looks like... only \$299

- ► Simultaneous support of both 51/4" and 8" floppy disks and hard disks
- ► Complete 24 bit DMA
- Power on boot for 51/4" and 8" floppy and hard disks
- ► Power on boot PROM
- On board de-blocking to save RAM space over BIOS
- Interfaces with the WD 1001 hard disk controller
- ► Supports 13 devices simulatneously
- Full track buffer allows controller to recall entire track
- ► DMA'S at 10 MHz
- Supports MS DOS
- 10K on board buffer saves two K of TPA

So before you buy another S-100 component, call or write for our FREE catalog. And see how your system can benefit from -the FULCRUM difference.=

\*CP/M \*2.2 configured for OMNIDISK \$60. \*Trade mark of Digital Research FREE U.P.S. ground shipping on prepaid orders. Shipping is added to VISA, M/C, and C.O.D. orders. CA residents, please add sales tax



Also in FULCRUM'S Family: OMNIRAM 64K memory board. Serial I/O 2-2 & Video I/O Interface boards, Relay board, I-8080, 8015 and 8035 main frames with 21 slot mother boards. CPA front panel and A/D board.

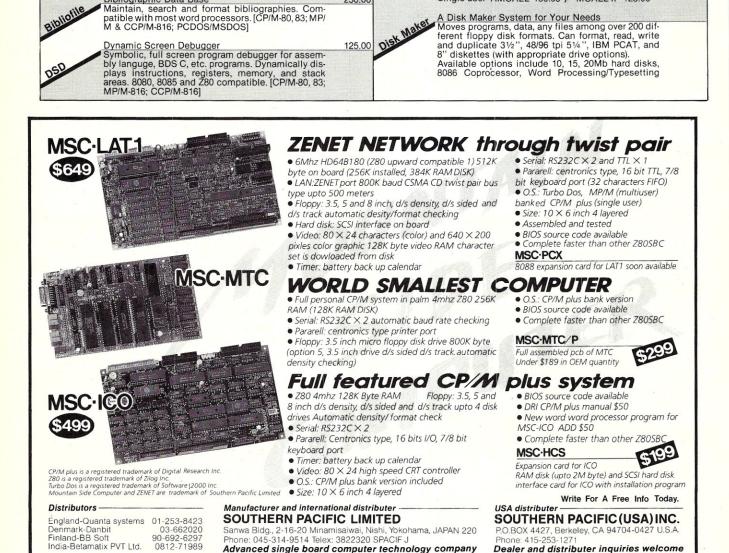
#### **Products for the Expanding Universe** 1800 Michael Faraday Drive, Suite 206, Reston, VA 22090 (703) 471-5598 Order Line (800) 368-3359 Price UNIX-like Commands for CP/M Fast command (submit) files, I/O redirection, command line editing, auto disk and user searches. (Usable under CCP/M). [CP/M-80] 125.00 Fast Hard Disk Backup (16 bit version 30-100% faster than PIP), handles ran-dom files, files larger than a floppy disk, backup only changed files (86 version only), selective restore. [CP/ M-80, 83; MP/M-816; CCP/M-816] 150.00 Sorting, searching, print formatting, file differences, vertical cut/paste, etc. [CP/M-80, 83; MP/M-816; CCP/ Learn C on your PC Complete, comprehensive introductory course in C with a C interpreter to run your programs as you write and change them. [PCDOS 2.0] Named Directory Areas Hierarchical file directories and utilities. Permits named directory areas under CP/M, MP/M 816 with: 99.00 change/make/list/remove directories, rehame, copy and show directory tree. [CP/M-80, 83; CP/M-86; MP/M-816; CCP/M-816; CP/M-68K] Full 16-bit C Compiler Computer Innovations' fast, optimized, 16-bit full C compiler. With source code for all library functions, 8087, small/big model support, comprehensive manual. We use it for all 16-bit programs; it's great! Multiuser Utilities 99.00 Schedule and time commands, printer setup, disk utility (DU-like: unerase, view, change, etc.), write to terminals, electronic mail and others for CompuPro

Concurrent CP/M systems.

Bibliographic Data Base

Text Control System

Multiple versions of text files—source code, letters, spread sheets, contracts, any text. Keeps record of changes allowing any version to be recovered. Twenty revisions normally only require three times the disk storage space. [CP/M-80, 83; MP/M 816; CCP/M-816; PCDOS/MSDOS, Macintosh, Lisa]



195.00

250.00

New GENERATION SYSTEMS

Telex: 750417 NEW GEN SYS UD.

The Original—Still Fastest!
Ultrafast C compiler for CP/M-80 with symbolic debugger, full library and run time source code. Large

Multiuser Modem Program
Both AMCALL and MCALL-II specially configured for CompuPro 816, CompuPro 10, or Gifford MP/M, CCP/M or MC-DOS Multiuser systems. Supports 7 file transfer protocols with the Hayes 300/1200 Smart-Modem. Baud rates to 19,200.

Single-user AMCALL 150.00 / MCALL-II 125.00

public domain library of programs available.

Price

195.00

95.00

349.00

140.00

300.00

#### NOW AT THE SBC MART

#### HARD DISKS



complete
 10MB Kit

- special, only \$460

- complete internal ½-high 10MB kit, incl. controller and cables, special \$460
- complete 10MB kit with low-power 3-1/2" half-high drive, fits 5-1/4" slots, \$495
- ★ 3-½" 10MB Winchester drive alone HD-3 just \$395
- ★ 20MB half-high drive HD-2 now \$455

#### **ADD-ON CARDS**

- multifunction 384K, clk/cal, S, P, with 0K save \$50 Model MFC-4 \$145
- ★ monochrome graphics card runs 1-2-3 graphics, w/printer port, 720×348, hi-res monochrome TTL output Model MGC-1 now \$145
- floppy controller for 1-4 48 or 96tpi drives, w/cable save \$25 Model FDC-2 now \$74
- color adapter w/light pen port, RGB and composite outputs reg \$140 Model CC-1 now just \$116
- hard disk controller for 1-2 ST-506/412 drives reg \$220 Model HDC-1 only \$160

#### SOFTWARE SPECIALS

- ★ Microsoft Macro assembler BEST PRICE \$107; MS BASIC interpreter regularly \$340, now \$280; BASIC compiler reg \$385, just \$285
- Ellis/Utah COBOL or PASCAL compilers, BASIC interpreter, or EDIT each with bound tutorial textbook only \$37 each
- Open Systems Business BASIC interpreter, reg \$180, Sale \$155
- Lattice C compiler (from Lattice) regularly \$475, \$349
- Borland Turbo Pascal (3.0) list \$70, reg \$49, now \$42

SPECIAL BONUS Norton Utilities Ver 3.0 Reg \$90, only \$60 w/purchase of any disk drive. IBM PC-DOS 3.1 (the real thing) Reg \$65, only \$40, w/purchase of motherboard.

#### **MOTHERBOARDS**



- full IBM PC/XT compatibility
- 8 I/O slots
- runs IBM's PC-DOS 3.1
- BASIC interpreter available
- great foundation for business or personal system
- 1 year warranty

The ideal foundation for complete business, personal, and workbench PC's. Complete with a manual that will please novice thru expert.

motherboard w/256k RAM installed save \$97 now ONLY \$248, w/0K Reg \$295, now \$220

#### HARDWARE SPECIALS

- ★ keyboard 5150 style regularly \$125, Model KB-3 only \$90
- memory nine 150ns DRAMs Set ID-64 64K reg \$10, now \$6; Set ID-264 264K reg \$55, now \$39
- no better DS/DD drives anywhere, Sanyo 48tpi F-4 \$99; F-9 96tpi \$129
- ★ super IBM PC look alike case Reg \$95, now \$69

#### **POWER SUPPLY**

- 135 Watts
- side switch
- top quality
- one year warranty
- standard cables for 4 disk drives
- Model PS-135 power supply regularly \$129, now only \$95

Shipping and handling: drives/mother boards/cases/power supplies \$4.50 ea, software \$2.50 ea, cards \$2 ea, keyboards \$4. CA residents add 6% sales tax.

#### Visa/MC/AmEx ORDERS: (619) 375-5744

The SBC Mart, 821 Commercial St., P.O. Box 1296, Ridgecrest, CA 93555

#### Sidekick for CP/M!

### Write-Hand-Man

Desk Accessories for CP/M
NEW! Now with automatic screen refresh!

Suspend CP/M applications such as WordStar, dBase, and SuperCalc, with a single keystroke and look up phone numbers, edit a notepad, make appointments, view files and directories, communicate with other computers, and do simple arithmetic. Return to undisturbed application! All made possible by Write-Hand-Man. Ready to run after a simple terminal configuration! No installation required.

Don't be put down by 16 bit computer owners. Now any CP/M 2.2 machine can have the power of *Sidekick*.

Bonus! User extendable! Add your own applications.

**\$49.95** plus tax (California residents), shipping included! Volume and dealer discounts.

Available on IBM 8 inch and Northstar 5 inch disks. Other 5 inch formats available with a \$5.00 handling charge. CP/M 2.2 required; CP/M 3 not supported.

COD or checks ok, no credit cards
Poor Person Software

3721 Starr King Circle Palo Alto, CA 94306 tel 415-493-3735

Write-Hand-Man trademark of Poor Person Software, CP/M trademark of Digital Research, Sidekick trademark of Borland International, dBase trademark of Ashton-Tate, WordStar trademark of Micropro. SuperCale a trademark of Sortim.

# **PORT-A-SOFT**

# Aardvark to Zorba

We Can Handle It



13 OPERATING SYSTEMS
WORD PROCESSORS TOO!!

OVER **400** COMPUTERS!

Prices From \$7.00 Per Disk Software and Hardware So You Can Do Your Own

Call or write today for your FREE CATALOG

P.O. BOX 1685 555 S. STATE, STE. 12 OREM, UT 84058 (801) 226-6704

# The Peak 68K8-CP

by Dave Hardy & Ken Jackson

Peak Electronics' 68K8-CP Coprocessor card offers the S-100 user a fast and painless way to upgrade to the world of high-speed, high-powered multi-processing. Using the MC68008 (8-bit bus version of the 68000) processor at 8 or 10MHz, the IEEE-696 compatible 68K8-CP can be installed in just about ANY S-100 system in less than five minutes, and will coexist with that system's current processor.

Software provided with the 68K8-CP allows the user to switch between the system's original processor and the 68000 with just a simple command, and full source for the board's firmware is available for those users who prefer to "roll their own" operating systems.

#### THE HARDWARE

The 68K8-CP is a standard single-height S-100 board, well made, solder-masked, silk-screened, and fully socketed. A spare DIP socket is available for those who wish to perform any circuit modifications. All options are either switch or jumper selectable, so no soldering is necessary for user configuration.

Naturally, the 68K8-CP is fully IEEE-696 compatible (after all, Peak's president, Don Pannell, is one of the authors of the IEEE-696 standard), including the ability to do full bus arbitration and act as an IEEE-696

temporary bus master.

Communication between the master processor and the 68K8-CP is performed via two S-100 ports that provide the ability for the two processors to exchange commands and status information. This is really the key to the operation of the 68K8-CP. Each processor can talk to the other via this simple I/O interface for commands and status, but the 68K8-CP actually takes over the S-100 bus (via its TMA ability) to perform data transfers, or use other S-100 bus resources. Because the

# An easy-to-install 68000 S-100 Co-processor card

IEEE-696 standard allows for up to 16 processors to exist on a single S-100 bus in this manner, it is actually possible for up to 16 68K8-CP's to live in a single S-100 frame.

Our 68K8-CP came "out of the box" with 8K of ROM and 128K of RAM on board, and with an 8MHz clock, although other configurations are available, as mentioned above. The documentation provided gives information on configuring the board for several different types of EPROMS and RAMS, and even gives information for reconfiguring the addressing PLA. Interestingly, in spite of the 8 or 10MHz clock speed, no wait

Features:

Works as a temporary bus master with full bus arbitration and TMA ability

MC68008 8 or 10MHz CPU Fully IEEE-696 compatible

128K on-board RAM, expandable to 512K

8K on-board EPROM, expandable to 128K

Two on-board serial ports (requires daughter boards)

On-board parallel printer port and sense switch

Polled or interrupt-driven port communication with master processor (used only to S-100 I/O ports)

Eleven on-board interrupts On-board timer

Easy to configure for most S-100 systems

states are needed for any of the on-board RAM or EPROM.

The serial I/O, timer, and on-board interrupt handler are all contained in the same versatile IC, an MC 68681 DUART, which requires only the addition of RS-232 or current-loop driver (daughter) boards, if serial I/O from the 68K8-CP is desired.

The parallel printer port is actually just a simple latched output port with strobe and acknowledge lines. The input port at the same address serves as the sense switch input that is used at power-up to read configuration information into the 68K8-CP.

#### THE SOFTWARE

The 68K8-CP is currently available with software to allow the user to boot directly from CP/M 2.2 into CP/M 68K, although a proficient 68000 programmer could program the board to do most anything else, since it is basically an S-100 peripheral device. In fact, the manual gives several ideas for alternate uses of the 68K8-CP, including a numeric processor, and a high-speed data buffer. Although they were not ready at the time of this writing, 68K8-CP firmware is also available for use as a printer buffer and a RAM disk.

We were impressed with the implementation of CP/M-68K, especially due to the fact that the CP/M-68K system could be loaded and executed from CP/M 2.2 with just a single command. Eight single-density 8" standard CP/M format disks are provided with the 68K8-CP, along with a demo disk that contains some simple "C" programs and a benchmark program. (Because the 68K8-CP uses the host system's disk drivers after it boots up, it can read any disk that the host system can read, so transferring data files from CP/M-80 to CP/M 68K requires no additional work at all.)

Disk #1 is the CP/M 68K boot disk,

which contains all of the files necessary to run CP/M 68K, along with the files "CPM68K.COM" and "RETURN.68K," which are used to boot CP/M 68K from CP/M-80 and to return to CP/M-80 from CP/M 68K. All of the usual CP/M utilities are present with CP/M 68K, like STAT, DDT, ASM, etc., along with a few new ones. Not surprisingly, the BIOS is written in "C."

#### **DOCUMENTATION**

The 68K8-CP comes in a ring-binder containing four separate parts: the Introduction, the Hardware manual, the Software manual, and the Firmware manual.

The introduction section comes with two very important pieces of information. First, it lists the factory-shipped configuration and serial number of the 68K8-CP. Second, and most importantly, it contains a one-page mini-manual called "How to bring up your new 68K8-CP card in 5 minutes." We tried it, and it works, except that it actually takes only about 3 minutes if you have already removed the cover from your S-100 machine.

The Hardware manual is a complete little book about the 68K8-CP, including an overview of the entire board, precise explanations about how the board works and how to configure it, appendices, an index, and complete schematics. Also included are instructions on how to set up the 68K8-CP for use in older non-IEEE-696 S-100 machines.


The Software manual is only about 10 pages long (any source listings provided are on the floppy disks), and briefly covers how to use the CPM68K.COM program and how to set up a system configuration file.

The Firmware manual was not yet available at the time of this review.

#### INSTALLATION

In most cases, installation of the 68K8-CP should take only a few minutes. We installed the board in more than a dozen different S-100 machines with virtually no trouble at all. As shipped from the factory, the board is set up to use S-100 I/O ports 0C0H and 0C1H for data and status exchange, but it is easily reconfigurable to any other port addresses by just changing a few switch settings and editing the system configuration file to indicate the new port addresses.

Our technical staff took great delight in plugging the 68K8-CP into every S-100 machine it could find, including everything from dinosaur IMSAI's to multi-processor TurboDos-based frames, and never had



ANY problems at all. The 68K8-CP contains nine user configurable jumpers and three user configurable switches, although it can usually be installed using factory settings. The user configurable jumpers are:

J1 - Wait States for RAM, EPROM or I/O

J2 - Type of parallel I/O IC used (74LS374 or 74LS273)

J3 - Off-board RAM paging size J4 - EPROM type (2764, 27128, 27256, 27512)

J5 & J6 - S-100 Vectored Interrupt number (VI0-VI7, NMI\*, INT\*)

J7 - Ground/CPU DSB for use with older front-panel machines

J8 - pSTVAL\* transfer disable (for old non-IEEE-696 machines)

J9 - sM1 disable (for old non-IEEE-696 machines)

The user configurable switches are: S1 - 8-bit sense switch (used to determine serial I/O speed at boot-up)

S2 - 4-Bit TMA priority number (needed for bus arbitration)

S3 - S-100 I/O address

#### **TESTS**

Our usual benchmark tests were of little use with the 68K8-CP, since they are meant primarily for testing other processors in stand-alone configurations. However, we did duplicate the manufacturer's tests (using the Sieve of Erotosthenes "C" language benchmark provided), and the results were:

68K8-CP @ 8MHz: 32 seconds Z80 @ 4MHz: 141 seconds

These results are largely meaningless, except they do demonstrate the 68000's increased efficiency. The 68K8-CP could yield some very attractive time savings' in a system that could off-load number-crunching from a Z80 master processor.

#### CONCLUSION

The 68K8-CP is a fast and easy way

to expand an existing S-100 system into a multiprocessing machine, or at least a painless way to bring up a powerful 68000-based system. Although the 68K8-CP is currently only available with CP/M 68K, other operating systems (like UNIX) are almost certainly going to be available in the future.

The price of the 68K8-CP with an 8MHz CPU and 128K of RAM is \$995. The 10MHz version with 512K of RAM costs \$1545, and various other configurations are available. CP/M 68K is available for \$350, and source code for the 68K8-CP programs is available for an additional \$50 with the purchase of a board.

For more information, contact: Peak Electronics Box 700112 San Jose, CA 95170

# Disk Sale Dysan 
Jan	Mull	R
	CORPORATION	
TYPE	BOX OF 10	
5"-SS/DD-	48 TPI <b>19.50</b>	
5"-DS/DD-	48 TPI <b>25.50</b>	
5"-SS/DD-	96 TPI <b>29.50</b>	
5"-DS/DD-	96 TPI <b>37.50</b>	
5"-DS/DD-	IBM/AT <b>52.95</b>	
8"-SS/SD-	48 TPI <b>23.95</b>	
8"-SS/DD-	48 TPI <b>25.50</b>	
8"-DS/DD-	48 TPI <b>29.95</b>	
3.5"-SS/D	S 32.95	
	Soft or Hard Sector	
	Case Add 1.25/Box	
	Tax & Shipping a, Mastercard, COD -	
9 <del>-77</del>	Systems Corp.	
	Longmire Drive	
College S	tation, TX 77840	
(409	764-8017	

# TAKE THE PAIN OUT OF BACKUP

# Famous Excuses For Not Doing Backups

Backing up a Winchester onto multiple floppies takes forever.

PIP makes you remember what you changed — too much trouble.

Disk failures only happen to the other guy.

#### Floppy-To-Floppy Incremental Backup For Only \$40.

Like PIP but copies just the files that have changed.

Order Qbax1.

#### The Remedy: Copy Just What's New — Automatically!

Qbax2 will:
Split files bigger than one floppy.
Track all the pieces.
Tell you which floppy it needs and when.
Give you a built-in catalogue.
Reclaim wasted floppy space.

#### Qbax2 only \$95 from:



Amanuensis, Inc. R. D. 1, Box 236 Grindstone, PA 15442 (412) 785-2806

For CP/M 2.2 on 8" SSSD and popular  $5\frac{1}{4}$ " formats. Shipping: \$2 U.S. and Canada, \$4 overseas. Qbax TM Amanuensis, Inc. CP/M® Digital Research.

#### FOR EVERYONE WITHOUT A DISPENSATION FROM MURPHY'S LAW

# ATTENTION Z-80\* CP/M\* USERS NOW A NEW IMPROVED VERSION OF ZDM AND ZDMZ

ZDM/ZDMZ is a complete Z-80 debugger and monitor designed to replace DDT in CP/M systems for Z-80 and 8080\* software development and general program debugging. ZDMZ displays 100% ZILOG mnemonics for disassembled code. ZDM is identical except for displaying extended 8080 mnemonics (similar to TDL). ZDM/ZDMZ include the following features:

- · Automatic terminal installation file created
- · Will not crash when loading large files
- All DDT commands implemented except "A"
- Ten additional commands including:
- Alternate register display/alter/exchange
- Hex and ASCII string search
- I/O port addressing
- Trace option to break at branch points only
- User interrupt control
- Thirty-four unique command functions
- Upper/lower case keyboard input
- Complete manual including ZILOG/ZDM mnemonics table
- Guaranteed immediate delivery and customer support


ZDM and ZDMZ are available together on standard 8-inch disk and most 5½-inch disk formats. Entire package still only \$50.00 shipped postpaid in U.S. California residents please add 6.5% sales tax.

RD SOFTWARE 1290 Monument St., Pacific Palisades, CA 90272 Tel: (213) 454-8270

CP/M is a registered trademark of Digital Research Corp.
 Z-80 is a registered trademark of ZILOG Corp.
 8080 is a registered trademark of INTEL Corp.

# M68000

#### SINGLE BOARD COMPUTER



On board 6-10 MHz CPU, 20K RAM, 32K EPROM, two RS-232, 16-bit port, 5-counter/timers expandable via Memory/FDC Board.

M68K CPU (bare board)
M68K CPU A&T (6MHz)
MD512K Memory/FDC (bare board) \$ 89.95
MD512K Memory/FDC (128K)
FDC/Hard Disk interface option
M68KE Enclosure w/power supply\$249.00
M68K Monitor EPROM's
M68K Macro Cross Assembler
4XFORTH OS w/assembler, editor \$295.00
CP/M 68K OS w/''C'' compiler

**EMS** 

Educational Microcomputer

P.O. Box 16115 Irvine, CA 92713 (714) 854-8545

# EXTRA

with Relocatable Z-80
Macro Assembler
FROM MITEK

#### It's a real bargain! Here's why:

- Only \$49.95 plus shipping
- 8080 to Z-80 Source Code Converter
- Generates Microsoft compatible REL files or INTEL compatible hex files
- Compatible with Digital Research macro assemblers MAC & RMAC
- Generates Ditigal Research compatible SYM files
- Full Zilog mnemonics
- INCLUDE and MACLIB files
- Conditional assembly

- Phase/dephase
- Separate data, program, common and absolute program spaces
- Customize the Macro Assembler to your requirements with installation program
- · Cross-reference generation
- Supports Hitachi HD64180 additional instructions
- Z-80 Linker and Library Manager for Microsoft compatible REL files available as a total package with Macro Assembler for only \$95.00 plus shipping; manual only is \$15

NEW
for
Turbo Pascal
Users
Mitek's Relocatable z-80
Macro Assembler will also:

- Generate Turbo Pascal in-line machine code include files
- Include files provide Turbo Pascal compatible machine code with assembly language mnemonics as comments

TO ORDER, CALL TOLL FREE: 1-800-367-5134, ext. 804 For information or technical assistance: 1-808-623-6361


Specify desired 5%" or 8" format. Personal check, cashier's check, money order, VISA, MC, or COD welcomed. Include \$5 for postage and handling.

Z-80 is a trademark of Zilog, Inc. MAC, RMAC, and ZSID are trademarks of Digital Research, Inc. Turbo Pascal is a trademark of Borland International, Inc.

MITEK

P.O. Box 2151 Honolulu, HI 96805

# SLICER—THE SYSTEM THAT GROWS TO FIT YOUR NEEDS



#### THE SLICER

Real 16 Bit Power on a Single Board — Featuring the Intel 80186 (C) Step CPU

- Complete 8 MHz 16-bit microprocessor on a 6" x 12" board
- 256K RAM, plus up to 64K EPROM
- SASI port for hard disk controller
- Two full function RS232C serial ports with individually programmed transmission rates —50 to 38.4K baud
- Software compatibility with the 8086 and 8088.
- 8K of EPROM contains drivers for peripherals, commands for hardware checkout and software testing
- Software supports most types and sizes of disk drives
- Source for monitor included on disk
- Bios supports Xebec 1410 and Western Digital WD 1002 SHD controller for hard disks

Fully assembled and tested only \$895

# THE SLICER 1-MByte EXPANSION BOARD For expanded memory, additional ports, and real time clock

- 1-MByte additional dynamic RAM
- 2 RS232C asychronous ports with baud rates to 38.4K for serial communication
- 2 additional serial ports for asynch (RS 232) or synch (Zilog 8530 SCC) communication
- Real Time Clock with battery backup
- Centronics type parallel printer port Fully assembled and tested only \$750

SLICER/1MByte EXPANSION COMBO The Slicer (without RAM or RAM controllers) with Full 1-MByte NEW Memory Expansion

Kit form only

\$1295

# THE SLICER PC EXPANSION BOARD Gives your Slicer high performance video capability

- IBM compatible monochrome video
- Video memory provides 8 pages of text or special graphics capability
- 2 IBM type card slots for color video, I/O expansion, etc.
- IBM type keyboard port

Fully assembled and tested only \$600 All boards available in kit forms The SLICER Bulletin Board (300/1200 baud) 612/788-5909

Runs MS DOS generic software; PC DOS program operation not guaranteed

Also available: The µSlicer 188 \$700; 8087 Math Co-Processor Bd. (call); 10 MB Hard Disk \$700; W.D. 1002-SHD H.D.C. Bd. \$200; Enclosures, Power Supply, and Support Hardware.

CP/M 86 \$85, CCP/M \$250 (Digital Research, Inc.); MS DOS \$175 (Microsoft Corp.)

MasterCard, Visa, Check, Money Order, or C.O.D. Allow four weeks for delivery. Prices subject to change without notice.

QUALIFIED DEALER INQUIRIES INVITED



Slicer Computers Inc. 2543 Marshall St. N.E. Minneapolis, MN 55418 612/788-9481 Telex 501357 SLICER UD

# **Program Interfacing To MS-DOS**

by William G. Wong =

UNIX-style file functions were first included in DOS V2 along with the hierarchical directory structure. Although these tools provide a more powerful and flexible environment the functions are actually easier to use than the CP/M-style file functions. For this reason, new applications tend to use the UNIX-style file functions exclusively.

I will first discuss what a subdirectory is for those unfamiliar with their use, then deal with file names and handles since they differ significantly from the CP/M-style file function parameters. The file functions themselves are covered after this.

Another unique feature of the UNIX-style file functions is the ability to redirect the data transfer of a particular file to another file including built-in files such as the console. This process will be covered in the section on file redirection.

Finally, a simple file copy program example will be presented to show how simple it is to use the UNIX-style file functions at the assembly language level

#### SUBDIRECTORIES & DEVICES

One of the more advanced features found in UNIX is the hierarchical file system. It allows files to be organized in a multi-level tree structure. The basic hierarchical file structure has been incorporated into all versions of DOS except V1.

The top-level collection of files on a disk is called a directory. Files in the directory may be data files or a special file called a subdirectory. The subdirectory works and looks just like the main directory. Subdirectories may also contain data files or subdirectory files. Subdirectories always contain at least two special files named '.' and '..'. The first is the current subdirectory and the second is a reference to the parent directory. The latter allows access to files in higher level directories.

File names and subdirectory names still retain the CP/M-style syntax with an eight character file name and an optional three character file type. The file name and type are separated by a period. For example: NAME.TYP or A-NAME. A file name alone refers to a

## Part IV -Basic File Access

file in the current subdirectory. Like the current disk, the current subdirectory allows simple file names to be used without having to explicitly include drive or path information.

A path is a list of subdirectories. This is presented in text form as the file names of the subdirectories separated by a backslash, '\'. The last name in the list is the reference file. Some examples are:

\SOURCE\LIST.ASM \SYSTEM\FORMAT.COM \LEVEL.1\LEVEL.2\LEVEL.3\DATA C:LEVEL.2\LEVEL.3\DATA ..\PARENT.DAT \A-FILE

The path name can be viewed as directions on how a file is to be found and the current subdirectory information as preliminary search information. A current subdirectory is assocaited with each drive. The current subdirectory information is used only if the first character of the path is not a backslash, otherwise, the search is started from the main directory (on the current disk, if none is specified). The last example listed above (\A-FILE) shows how a file in the main directory is referenced while in a subdirectory.

Subdirectories could, in theory, be created ad infinitum. However, DOS does restrict a path name to 64 characters. This translates to 30 levels of subdirectories if single character subdirectory file names are used and 4 levels if full size file names are used at each level.

Special file names have been delegated to devices because the UNIX-style file functions allow devices to be treated as files. These names may be used in the file open function. The following table lists device names and descriptions.

Device	Description
CON	Console/Display
AUX	Same as CONM
COMI	First serial port
COM2	Second serial port
PRN	Same as LPT1
LPT1	First printer port
LPT2	Second printer port
NUL	Always end of file on input
	Throws away output

#### **FILE NAMES & HANDLES**

The CP/M style File Control Block (FCB) contained a file name which was parsed into a special format. Extending this mode of operation would be tedious at best. Instead, the UNIX-style file functions use zero terminated strings and a 16 bit value called a file handle. A program no longer needs to keep an FCB around for each open file.

A file name is stored as an ASCII string with the same syntax for a path name, as described in the previous section. It must not contain any spaces and is followed by (terminated) with a NULL character (a decimal 0). An assembly language constant would be defined as:

#### db '\LEVEL.1\LEVEL.2\DATA',0

A pointer to this type of string is normally passed in the DS:DX register pair with the UNIX-style file functions. The file open and create functions return a file handle as a result if a file exists or is created. This handle is then used in subsequent operations such as read, write, and close. The file name string area can changed after a file handle is acquired since it is not used by DOS unless, of course, the file name is used in a subsequent operation.

A set of predefined handles is provided by DOS. These files are open by default when a program starts and may be used with the read and write functions by using the handle value specified in the following table:

Handle	Description
0 1 2 3	Standard input device Standard output device Standard error device Standard auxiliary device Standard printer device

#### **UNIX-STYLE FILE FUNCTIONS**

The UNIX-style file functions return their result in the AX register. The carry bit is set if an error has

occurred. Pointers to file names are passed as parameters in the DS:DX register pair. Additional parameters are passed the specified name. Otherwise, it truncates an existing file to a length of zero. Read and write access is always enabled for a newly created file.

```
MOV DX,OFFSET FNAME ; DS:DX := file name MOV CX,0 ; CX := file attrib MOV AH,3CH ; AH := create opcode
INT 21H
                                        ; create a file
```

#### FNAME: DB '\SUB-DIR\FNAME',0

The file open operation works in a similar fashion except the file attribute parameter is not required but the file access method is passed in the AL register. The file access method may be any of the following:

Access Method	Description
0	Read-only Write-only
2	Read and write

Here is an example of the file open function.

```
MOV DX,OFFSET FNAME ; DS:DX := file name MOV AX,3D02H ; AH := open opcode
                                    ; AL := r/w access
; open a file
```

There are four operations which can be done using the file handle returned by the create or open functions. These are: closing a file, reading from the file, writing to the file, and changing the value of the file's read/write pointer.

The close operation takes an open file handle in the BX register and an opcode of 3E hex in the AH register. All buffers associated with the file are written to disk.

The parameters for read and write operations are:

Register	Description
АН	Opcode: 3FH = read
BX CX	40H = write File handle Buffer size in bytes
DS:DX	Buffer address

The number of bytes transfered is returned in the AX register. This value will be less than or equal to the buffer size. A value less than the buffer size on a write indicates an error. On a read, it indicates the end of a file has been reached. On character devices it indicates a partial record. For example, a keyboard input file returns one line at

All file data transfers occur from the current file position which is initially 0 for the start of the file. The position is adjusted by the number of bytes transfered by a read or write operation. Random access to data in a file is done using the file seek function. This function should be called before a read or write operation. The parameters and results for the seek function are:

Register Description 42H, seek opcode Seek method AL 0 = from beginning of file 1 = from current position
2 = from end of file File handle Offset in bytes BX CX:DX

Parameters

Results	3		
Registe	er	Description	
DX:AX		file position is the most significant pa	art)

The most commonly used operations are movement to the start or end of the file. It can also be used to move forward or backward from the current file position allowing access of the next or previous record. The function can also be used to determine the current file position by using method 1 with an offset of 0.

The remaining functions deal with maintenance of files contained within a directory. The first two functions are used to get the names of files within a directory. These functions used the Disk Transfer Area (DTA) used with the CP/M-style functions. The set DTA function must be used before the two UNIX-style file functions are used. The first function is used to find the initial file. The address of the file name string is passed in the DS:DX registers and the search file attribute is passed in the CX register. The latter is the same as the attribute search byte used in the corresponding CP/M-style file function. The file name string may contain wildcard characters (\* and ?) in the file name portion. The DTA is filled with the following information if a matching file is found.

Description	
Reserved by DOS File attribute File time stamp File date stamp File size (least significant byte first)	
	Reserved by DOS File attribute File time stamp File date stamp File size

The file name in the DTA is a zero terminated string containing the name of the first file which matches the path given as the parameter. It does not OLD: DB 'OLD.NAM', O contain the path or drive names.

The subsequent file function is used to find additional file names which are in the directory selected by the initial search path. The opcode value is 4F hex and it requires no parameters. The results are the same as the initial function. The DTA used by the first function should be selected. Subsequent file names which match are placed into the DTA file name area. The file names should be used (copied) before doing subsequent search operations. Listing 1 shows a simple example of a directory search program which collects all the matching file names in the buffer FNBUF. The file names are zero terminated and the end of the list is marked by a zero length

Changing a file's attributes after it (CX is the most significant part) is created is done using the following code:

```
MOV DX,OFFSET FNAME ; DS:DX := string addr
MOV CX,0 ; CX := attrib
MOV AL,1 ; AL := set attrib
MOV AH,43H
INT 21H
                                        ; AH := set opcode
; set file attrib
```

A file's current attribute can be returned in the CX register by changing the AL register to 0 instead of 1. The value in the CX register before the INT 21H is ignored. See the previous article for a description of the file attribute

A read-only file cannot be deleted. Use the set file attribute function first to enable reading and writing to a file. Then use the following code to delete the file.

```
MOV DX,OFFSET FNAME ; DS:DX := string index MOV AH,4lH ; AH := delete opcode INT 2lH ; delete file
```

The file name may contain a drive and path name but not wildcard characters (\* or ?). This function only works with data files. See the first part of this section to see how subdirectories are deleted.

Renaming a file is almost as easy as deleting one except that some additional rules must be followed. First, the strings containing the old name and the new name must have the same drive specification. Do not explicitly use drive A: in one name and drive B: in the other. Also, do not explicitly use drive A: in one name and specify no drive in the other when the current disk is not A:. Second, all subdirectories listed in the old and new file names must exist. No directory creation is performed.

Files may be moved from one subdirectory to another. This is the same as copying the file and deleting the source but it is much quicker. As mentioned before, files cannot be renamed across disks.

```
NEW: DB 'NEW.NAM', 0
```

```
; DS:DX := old name
MOV DX,OFFSET OLD
MOV AX, DS
MOV ES, AX
MOV DI, OFFSET NEW
MOV AH, 56H
                          ; ES:DI := new name
                          ; AH := rename opcode
INT 21H
                          ; rename file
```

Finally, there is the matter of the file time and date stamps. DOS keeps track of these values and initializes them when the file is created. The values can be examined using the directory search functions or the values can be returned using the following code.

```
MOV DX,OFFSET FNAME; DS:DX := string index
MOV AH,57H ;AH := stamp opcode
MOV AL,0 ;AL := get opcode
INT 21H ;get time/date stamp
```

The time and date stamps are returned in the CX and DX registers respectively. These values are the same as described in the previous article except the bytes are reversed. That is, CH and DH contain the least significant portion of the stamp.

#### **FILE REDIRECTION**

One very useful operation which can be performed using the UNIX-style file functions, but not the CP/M-style file functions, is redirection. This allows a program to change where data is transferred even though a specific routine uses a predefined file. For example, the standard output device is normally attached to the console. Redirection allows this to be changed to the printer or a disk file.

Two functions are provided by DOS to support the redirection feature. One creates a duplicate file handle given a previously opened file handle. The other forces one file handle to refer to another.

The duplicate file handle function takes the open file handle in the BX register and returns a duplicate in the AX register assuming the additional file does not exceed the file open limit. Both handles may be closed independent of the other. However, the file read/write position is the same for both files. Moving the file position using one file changes it for the other file. The following is an example of the code used to make a duplicate file handle.

```
HANDLE: DW 0 ; place open handle here

MOV BX,HANDLE ; BX := open file handle

MOV AH,45H ; AH := duplicate opcode

INT 21H ; AX := duplicate handle
```

Although this function is useful in creating a file which can be closed twice (once via each handle). It is most often used to keep a copy of a file so the duplicate handle can be used with the redirection facility.

The redirection file function requires two open file handles. The second file is closed and first file handle is duplicated such that the second file handle is the duplicate. The duplicate follows the same restrictions as duplicates created using the previous function. The following example shows how the standard output can be directed to the printer.

```
MOV BX,4 ; BX := printer handle
MOV AH,45H ; AH := duplicate opcode
INT 21H ; AX := duplicate handle
MOV BX,AX ; BX := a printer handle
MOV CX,1 ; CX := standard output
MOV AH,46H INT 21H ; use printer for output
```

Redirection is not restricted to device files. Either file handle may refer to a device file or a disk file.

#### FILE COPY EXAMPLE

A simple file copy program is shown in listing 2. This uses constant file names and creates a new file with the default attribute settings. The error result is not specific, either the file copies or it does not. It uses the file create function so any existing destination file is removed.

More sophisticated error handling,

programmable file names, and status output can be added using functions listed in this and previous articles.

#### **SUMMARY**

The UNIX-style file functions are an obvious improvement over the CP/M-style file functions in power and ease of use both from the programmers and users point of view. The UNIX-style file functions also provide redirection facilities which cannot be duplicated with the CP/M-style file functions.

Subdirectories can be used to organize a large disk into meaningful sections. The UNIX-style file handles and variable length data records also simplifies programming.

```
LISTING 1: DIRECTORY SEARCH
```

```
SFNAME: DB 'C:\SYSTEM\*.*', 0
                                               ; search name
 FNBUF:
            DB 8096 DUP (?)
                                               ; name buffer
   Setup loop parameters
 ; Assumes data is in the DS segment
       MOV DX,OFFSET SFNAME
       MOV AX, DS
       MOV ES, AX
MOV DI, OFFSET FNBUF
       MOV CX,0
 ; DS:DX = search string address
; ES:DI = file name buffer
; CX = search attribute
                           ; save file buffer index
       PUSH DI
PUSH DS
                           ; save string index
        PUSH DX
         MOV AX,CS ; set
MOV DS,AX
MOV DX,OFFSET SDTA
MOV AH, 1AH
INT 21H
                           ; set local DTA
        POP DX
        POP DS
                           ; DS:DX := string index
                           ; AH := search opcode
; search for first name
        MOV AH, 4EH
INT 21H
       POP DI
       POP ES
                           ; ES:DI := buffer index
LOOP:
       JC ENDLOOP ; skip if no file found MOV SI,OFFSET SRESULT
CLOOP:
       LODSB
                           ; AL := character
; add to string
; check for end of string
; loop until done
       STOSB
       TEST AL, 0
JNZ CLOOP
       PUSH ES
       PUSH DI
                           ; save buffer index
; AH := search next opcode
        MOV AH, 4FH
INT 21H
                           ; search for next name
       POP DI
POP ES
                           ; ES:DI := buffer address
; loop until all found
       JMP LOOP
ENDLOOP:
       MOV AL, 0
                           ; AL := terminator
       STOSB
                           ; add to buffer
       RET
SDTA:
       DB 21 DUP (0)
                          ; reserved area
SATTRIBUTE:
      DB 0
                           : file attribute
STIME:
      DW 0
                           ; file time stamp
SDATE:
      DW 0
                           ; file date stamp
SSIZE:
      DW 0
                           ; file size
SSIZEL:
      DW 0
                           ; most significant part
SRESULT:
      DB 13 DUP (0) ; file name
```

```
; Copy file program
; Open files
        MOV DX,OFFSET SOURCE
MOV AH,3DH
                                             ; DS:DX := file name index
; AH := open file opcode
; AX := file handle
        INT 21H
        MOV DX,OFFSET ESOURCE
JC PRINT
                                               DS:DX := error message
skip if open failed
        PUSH AX
MOV DX,OFFSET DEST
MOV AH,3CH
                                                      source handle
                                               DS:DX := file name index
AH := create file opcode
         INT 21H
                                               AX := file handle
        POP BX
                                               BX := source handle
skip if create failed
        JC ECREATE
                                               CX := destination handle
       MOV CX, AX
LOOP:
        PUSH BX
                                             : save handles
       PUSH CX
PUSH CX
MOV DX,OFFSET BUFFER
MOV CX,512
MOV AH,3FH
INT 21H
                                            ; DS:DX := buffer address
; CX := buffer size
; AH := read opcode
; read from source file
       POP CX
        JC BAD READ
                                             ; skip if error
        TEST AX, 0
JZ DONE
                                               zero := end of file
skip if end of file
save buffer size
        PUSH AX
        PUSH BX
                                               save handles
        PUSH CX
         MOV BX,CX
                                               BX := destination handle
         MOV DX,OFFSET BUFFER
MOV CX,AX
MOV AH,40H
                                               DS:DX := buffer address
CX := bytes to write
AH := write opcode
       INT 21H
POP CX
POP BX
POP DX
                                               write buffer to file
                                             ; restore handles
                                            ; DX := read size
; skip if error
; zero := write successful
; skip if disk full
; loop until file copied
        JC BAD WRITE
        CMP AX, DX
        JNE BAD WRITE
; Close files and show transfer complete
DONE:
        CALL CLOSE
                                               close files
       MOV DX,OFFSET MDONE
                                            ; DS:DX := done message
; DS:DX = string index
PRINT:
                                            ; AH := print string opcode
; print string
       MOV AH, 9
INT 21H
 ; Close source (BX) and destination (CX) files
CLOSE:
       PUSH CX
MOV AH, 3EH
INT 21H
POP BX
MOV AH, 3EH
                                               save destination handle
                                               AH := close opcode
close source file
                                               BX := destination handle
                                               AH := close opcode
        INT 21H
                                               close destination handle
 ; Handle destination create error
                                            ; BX = source handle
ECREATE:
       MOV AH, 3EH
INT 21H
                                             ; AH := close opcode
; close source file
       MOV DX, EDEST
JMP PRINT
                                            ; DS:DX := error message
; print error message
; Handle error while reading source file
BAD READ:
        CALL CLOSE
                                            ; close both files
       MOV DX,OFFSET EREAD
JMP PRINT
                                            ; DS:DX := error message
                                            ; print error and exit
; Handle error while writing source file
                                            ; close both files
; DS:DX := error message
       CALL CLOSE
       MOV DX, OFFSET EWRITE
       JMP PRINT
                                            ; print error and exit
; File names (In data segment)
              DB 'SOURCE',0
              DB 'DEST',0
DEST:
; Data buffer for copy operation
BUFFER: DB 512 DUP (?)
; Error and status messages
              DB 'Cannot open source file.$'
DB 'Cannot create destination file.$'
DB 'Error reading source file.$'
DB 'Error writing destination file.$'
ESOURCE:
EDEST:
EREAD:
EWRITE:
MDONE:
              DB 'Copy done.$'
```



### **PUBLIC DOMAIN SOFTWARE**

Our public domain software library:

- now in excess of 1000 disks
- over 30,000 programs
- includes the complete CP/M UG, SIG/M, PCSIG libraries
- 20-40 new volumes added per month
- supporting over 200 CP/M computers (including Northstar and Apple) and all major IBM type computers (including DEC)

#### Available In One of Two Ways Via Modem

- online directly from one of our 11 remote RCP/M, RBBS or FIDO Host systems
- 24 hours per day, 7 days per week
- limited access, restricted membership
- access fee only \$35 Can (\$30 US) covers one year access
- supporting 300/1200 and 2400 baud modems
- telenet access also available

#### By Mail

- all software available by mail on over 200 different disk formats
- priced by disk, from \$10 Can (\$8 US) per disk
- all major user groups available

#### Canadian Users

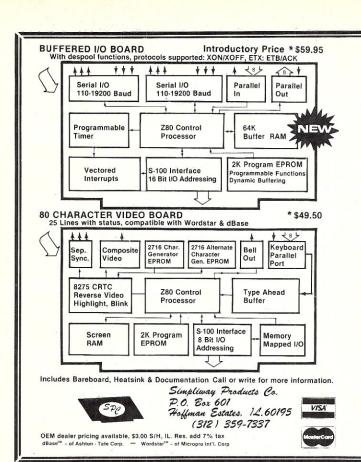
- a full line of commercial software available
- 12 different brands of modems including the US Robotics 300/1200 baud Password and the US Robotics 300/1200/2400 baud
- Echelon and Night Owl software available directly from us



For a free minicatalog, call (416) 239-2835 or write:

#### CANADA REMOTE SYSTEMS LTD.

4691 Dundas Street West Islington, Ontario, Canada M9A 1A7



#### **NEW PRODUCTS**

#### SERIAL ADAPTER FOR THE VDB-A2-

· Plugs into keyboard socket

- Direct connect to Keytronic (IBM) serial ASCII keyboard
- Internal speaker for BEEPER
- Tx port for non VDB-A2 use
- Hardware programmed Rx & Tx
- Dual baud-rate generator
- Bare-board OR assembled

#### DOUBLE-HEIGHT S-100 PROTOTYPING-

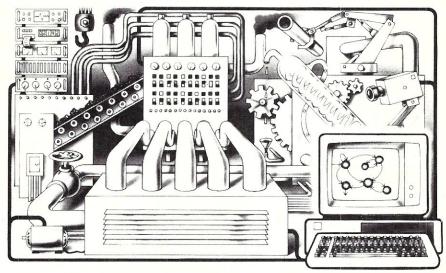
- Oversized heatsinks for HI-CURRENT reg's: +5, +/-12 V.
- Use with wire-wrap sockets OR direct solder connections
- GOLD plated edge connector
- NO PLATING CUTS required
- NO wasted address decoding

## WATCH OUR ADS FOR OTHER PRODUCTS COMING SOON

- MODEM ADAPTER FOR THE BIO-1
- 256K RAM SOFTWARE FOR BIO-1
- HIGH FEATURE DISC CONTROLLER
- Z80 C.P.U. / MEMORY MANAGER
- 1 MEGABYTE DRAM BOARD

Specifications subject to change without notice

## **Csharp Realtime Toolkit**



Realtime on MSDOS? Csharp can do it! Get the tools without operating system overhead. Cut development time with C source code for realtime data acquisition and control. Csharp includes: graphics, event handling, procedure scheduling, state system control, and interrupt handling. Processor, device, and operating system independent. Csharp runs standalone or with: MSDOS, PCDOS, or RT11. Csharp runs on: PDP-11 and IBM PC. Csharp includes drivers for Hercules and IBM graphics boards, Data Translation and Metrabyte IO boards, real time clock, and more. Inquire for Victor 9000, Unix, and other systems. Price: \$600



Systems Guild, Inc., P.O. Box 1085, Cambridge, MA 02142 (617) 451-8479

# SOMETIMES GOOD IS JUST NOT GOOD ENOUGH.

Frankly, there's a lot of good development software on the market today. But when your programming project is on the line, good isn't good enough. You need the best.

Because we're an independent publisher and distributor, we can pick and choose. We've been selling to microcomputer programmers since 1976, so we know quality when we see it. Lifeboat offers each of the following popular software development tools and more... When we offer a product, you know it is the very best in its class.

## MARK WILLIAMS C PROGRAMMING SYSTEM" New!

When programming, it takes an incredible amount of time just to get the code written. Then comes debugging, which can take even longer. *Mark Williams C Programming System* combines a C compiler with an easy-to-use debugger to make C programming simpler.

One-step compilation produces an executable file with a single command.

Options include object file in MC- or MS-DOS formats or ROMable code.

Full UNIX capabilities, with large library of more than 100 routines

Debugging facilities allow setting tracepoints at source level; windowing enables source to be viewed while debugging; optional assembly listing

MWC compilers are available for 8088/8086, 80186, 80286, 68000, Z8000, and PDP-II. Vax cross compilers are available.

RUNCLITE" New!

Learn C the natural way with the *RUN/C Lite* introductory package. Over 100 sample programs are included on the disk to coincide with the thorough and professionally written C reference manual. *RUN/C Lite*'s user interface is similar to that of the BASIC interpreter with easy familiar commands such as LOAD, LIST, SAVE, EDIT, and RUN. Debug with TRON, TRACE, and PRON. Try your hand at graphics with easy-to-learn functions like PUT, GET, CIRCLE, LINE, SCREEN, and DRAW. Lighten up on the time it takes to learn C with *RUN/C Lite*.

## RUNC PROFESSIONAL New!

All of RUN/C Lite's features, plus powerful enhancements for program development. LOAD and RUN, your favorite library functions (GSS Drivers\*, Multi-Halo\*, Panel\*, Lattice Window,\* etc.) from within your RUN/C\* interpreted code. Polish program modules before compiling. New source code debugging facilities allow you to set multiple breakpoints, single step through a program, and view and change variables during execution.

## BetterBASIC" New!

BetterBASIC is just what it sounds like. Better than the BASIC you got with your PC. What's better about it? Just about everything.

Fast. Programs run fast. Each line of code is compiled as it is entered into memory.

Big. Break the 64K barrier. Use the full memory of your PC to write

Powerful. Windows and graphics, DOS and BIOS calls, chaining, overlays, local and global variables, recursions and more.

Interactive. Responds to user commands in immediate mode.

Structured. Write structured programs using functions and procedures.

**Modular.** Create re-usable "library" modules for more efficient programming. Easy interface to assembly language.

BetterBASIC Runtime System, 8087/80287 Math Module, and Btrieve Interface also available.

#### Lattice® C Compiler

The best selling C compiler!

- Lattice C produces fast and compact code.
- The widest selection of C support tools is available to the *Lattice C*
- Choose from four memory models for optimum efficiency.
- Full compatibility with the C implementation established by Kernighan and Ritchie assures portability.
- Superbly written documentation augments the lengthy list of reasons why software developers continue to choose *Lattice C*, the industry standard.

## GSS PRODUCTS New!

Industry leading graphics software based on a commitment to standardization. Device independence and source code portability are assured with these powerful software tools.

GSS DRIVERS\*—Provide a standard VDI interface between your PC and a wide variety of peripherals.

GSS\* Bindings—The language binding provides an interface between the language source and the VDI. Bindings to Lattice C and the following MicroSoft languages are available: Fortran, Assembler, Pascal, Basic Compiler.

#### GSS-TOOLKITS\*:

**Kernel System**—Subroutine library provides quality graphics for computer aided design and engineering. This toolkit adheres to standard described in Level 2b of the ANSI Graphical Kernel System (GKS) specifications.

Plotting System—Device independent subroutine library of two dimensional plotting functions for creating programmer-specified charts efficiently and easily.

Metafile Interpreter—Reads any standard metafile and converts it to graphic output commands.

Lifeboat, The Source for Software with Full Support, and Lifeboat logo are trademarks of Lifeboat Associates.

BetterBasic, Runtime System, 8087/80287 Math Module and Btrieve Interface are trademarks of Summit Software Technology, Inc.

RUN/C Lite, RUN/C Professional and RUN/C—The C Interpreter are trademarks of Age of Reason Co.

C Programming System is a trademark of Mark Williams Co.

Lattice is a registered trademark of Lattice, Inc.

GSS, GSS-TOOLK1T, and GSS DRIVERS are registered trademarks of Graphic Software Systems, Inc.

For immediate delivery or more information, call: 1-800-847-7078 In NY: 212-860-0300

or write: LIFEBOAT" ASSOCIATES

1651 Third Avenue New York, NY 10128



The Source for Software with Full Support™

© 1985 Lifeboat Associates

## The Scientific Computer User

by A.G.W.Cameron=

Editor's Note

We expect "The Scientific User" to be a regular column in Micro/Systems Journal appearing in every other issue. Initial feedback from reader study we are conducting indicates to us that a very large percentage of our readers are scientists and engineers using computer systems in their work. Hence, we feel there will be a great deal of interest in this column. We would appreciate hearing reader reactions to the column. And, we aresure the author would also like to hear from readers.

In discussions of computer workstations, the computer-related press has made the most of the business-oriented aspects of the uses of IBM PCs and similar machines. Spreadsheets and data bases and word processors. Bar graphs and pie charts. Links to mainframes. This is not the world of the scientist and the engineer. Nevertheless, the scientist and engineer have much to be thankful for in these developments. They have made the PC workstation affordable for other uses.

Technical people have been working with mainframes and minicomputers for quite a long time now, time-sharing number crunching and data analysis and whatnot. Recently very powerful resources have been put at the disposal of individuals, particularly for such applications as CAD-CAM. Some aspect of system sharing has usually remained, but names such as Apollo and Sun and Masscomp denote very capable workstations, costing typically \$10,000 to \$20,000 for each such station. I shall not be dealing with these, other than as prototypes toward which the IBM PC style of workstation

I am a theoretical astrophysicist, and I have been interested for some time in transferring all of my scientific activities to workstations at a lower level of sophistication, the \$2,000 to \$5,000 range represented by IBM PCs and their clones and emulators. The performance of hardware and software that is particularly useful to me in this endeavor has been rapidly improving, and will continue to do so, although most of it is not nearly as well publicised as business-oriented items. This seems to be a useful time to take

## A Look At Scientific Workstations

stock of where we are and where we are going.

#### PROCESSING SPEED

Most technical people want to crunch numbers in some form. A fairly commmon phenomenon recently has been the University departmental DEC VAX 11/780, which I will henceforth simply call a VAX. It is a time-shared resource. At one time at the Center for Astrophysics, when we had only one VAX to handle all our computing, we held the world's record for the number of terminals tied to ports on this VAX, well over 100. I hardly need award you a prize for guessing what response times were like in the middle of the afternoon. Now there are two VAXes tied together, which helps a little, and soon there will be lots of DEC Microvax II's around (a small machine of similar performance costing in the range \$20,000 to \$40,000). So I will use the CPU speed of the VAX with floating point accelerator as a basis for comparison with microcomputer floating point computation speeds.

benchmark comparisons which have been been made at the Center for Astrophysics by those with IBM PCs have shown that the PC runs close to ten percent of the speed of the VAX, using the 8087 and Microsoft Fortran. This was a highly cost effective number in favor of the PC until recently, but DEC has managed to scramble back onto this new cost-performance curve with the Microvax II. I had hoped for a large improvement in computation speed with the advent of the IBM AT. Indeed, the AT proved capable of moving bytes around (a typical business use) at about three times the rate of the PC. But it is a computational disgrace. Benchmarks carried out by Avram Tetewsky of Draper Labs have shown that for number-crunching intensive jobs the IBM XT and AT compute at the same speed! The reasons appear to be the

following. The XT uses the Intel 8088 and 8087 running at 4.77 megahertz with an 8-bit bus. The AT uses the Intel 286 with a 16-bit bus, allowing it to move bytes around twice as fast per clock cycle; it uses a faster clock, and it performs CPU functions in fewer clock cycles than the 8088 or 8086. The problem lies with the 287 numeric coprocessor. This is divided into two parts, a communications part running at the same 6 megahertz clock speed as the 286, and a 4 megahertz computation part that is not enhanced over the 8087. So what advantage the AT gains in communication speed is lost in a slower computation speed.

The lesson for the technical person interested in fast computation is clear. For the near term, it is better to enhance the speed of the PC or look-alike than to invest in an AT. Following this logic, a few months ago I invested in a Number Smasher board from Microway. This runs at 9.54 megahertz (twice the PC clock rate), and it uses on-board 8086 and 8087 chips that have been designed for 8 megahertz and tested at the slightly higher speed. It has an on-board 16-bit bus into which up to 640 kilobytes of memory can be plugged. This board plugs into the 8088 and 8087 sockets on the PC mother board and interacts with all other hardware services through the regular 8-bit bus. With this board I find that I can crunch numbers at 25 percent of the VAX speed.

For certain specialized problems, the PC technical person can do still better by using array processor insert boards. These achieve a faster computational throughput by using pipeline techniques and a faster numeric processor. However, so far these are very limited by 32-bit floating point arithmetic, and I have not been personally interested in them. For more general-purpose computations we must await the (presumably soon-to-be announced) 64-bit array processors using very fast Weitek numeric coprocessor chips.

However, it is already apparent that the Motorola 68020 CPU teamed with the Weitek coprocessor can strongly outperform the VAX. I am indebted to Steve Ward of the Center for Astrophysics engineering staff for giving me the following preliminary benchmark numbers. For a double

precision floating multiply, the VAX with floating point accelerator takes 3.40 microseconds. The 68881 (the Motorola numeric coprocessor for the 68020) takes 4.00 microseconds at 16.67 megahertz and 5.33 microseconds at 12.5 megahertz, so it is slower than the VAX. The National Semiconductor 32081 (coprocessor for the 32016) takes 6.20 microseconds at 10 megahertz and 7.75 microseconds at 8 megahertz. According to trade journal reports, the Weitek 1164+1165 numeric coprocessor chip set takes 0.60 microseconds! This chip set clearly has a very promising future.

Is this the road for future upgrades by the PC workstation user? Does this mean a totally new personal computer architecture or will we get these Weitek chips as parts of insert boards for PCs? In that case what will the software situation be? Or will the IBM commitment to the Intel line mean that we should expect to use the Intel 386 and 387 chips and to migrate our present software base? The answers to these questions may not be clear but the existence of the questions suggests that the individual desktop workstation will continue a rapid evolution in capability.

#### **STORAGE**

There are two types of storage of vital interest to the workstation user, RAM and permanent storage.

The business PC user has been demanding larger and larger spreadsheets and data bases, and this has spurred several important technical developments. The 640 kilobyte limitation of DOS, which once seemed much more than adequate, has lately been seen as a serious straightjacket. For a while the solution seemed to be to go to the 286 chip, which can address 16 megabytes, but not when it is running DOS. If this were to be the solution, then we would all migrate to XENIX as an operating system. But the large installed base of PCs has brought forward an alternative solution, and since the processing enhancements described above at least temporarily make the PC superior to the AT as a hardware base, it is possible that the new memory developments will maintain DOS as a viable alternative for some considerable time.

The recent announcement of a new proposed hardware and software standard for bank switching of memory by Lotus jointly with Intel is of considerable interest to the scientific workstation user, because many of the Fortran programs that he may have been using on mainframes exceed the 640 kilobyte limit. The Intel

AboveBoard will have many clones and variants which will bring multimegabyte memory resources to our disposal, once our language compilers and linkers have been brought up-to-date to use them. However, I am aware of other technical developments which are in progress, and it may be premature to conclude that the AboveBoard implementation of memory management will turn out to be the best for the scientific workstation user.

The 360 kilobyte floppy disk remains a useful medium of backup storage and program and data exchange, but it is seriously cramping the style of the workstation user who develops big programs. For example, Microsoft Fortran 3.2 creates intermediate compiler files that are serious memory hogs, leading to a lot of floppy shuffling for those with floppy-only systems. Fortunately, the price of 10 megabyte hard disks has come down very dramatically in the last year, and the new 20 megabyte disks tend to cost only an additional \$300. Many of my colleagues say they have passed the point of no return; having invested in a hard disk, they will be both unable and unwilling to go back to a floppy system, and I feel that way myself. A couple of years ago ten megabytes seemed more than adequate, but with some of the memory

# Instant- $\mathbb{C}^{\mathbb{T}}$ : The Fastest Interpreter for C

## Runs your programs 50 to 500 times faster than any other C language interpreter.

Any C interpreter can save you compile and link time when developing your programs. But only *Instant-C* saves your time by running your program at compiled-code speed.

**Fastest Development.** A program that runs in one second when compiled with an optimizing compiler runs in two or three seconds with *Instant-C*. Other interpreters will run the same program in two minutes. Or even ten minutes. Don't trade slow compiling and linking for slow testing and debugging. *Only Instant-C will let you edit, test, and debug at the fastest possible speeds.* 

**Fastest Testing.** *Instant-C* immediately executes any C expression, statement, or function call, and display the results. Learn C, or test your programs faster than ever before.

**Fastest Debugging.** *Instant-***C** gives you the best source-level debugger for C. Single-step by source statement, or set any number of conditional breakpoints throughout your program. Errors always show the source statements involved. Errors always show the source statements involved. Once you find the problem, test the correction in seconds.

Fastest Programming. Instant-C can directly generate executable files, supports full K & R standard C, comes with complete library source, and works under PC-DOS, MS-DOS, or CP/M-86. Instant-C gives you working, well-tested programs faster than any other programming tool. Satisfaction guaranteed, or your money back in first 31 days. Instant-C is \$495.

Rational Systems, Inc.

P.O. Box 480 Natick, MA 01760 (617) 653-6194 demands that I will discuss below, I would ordinarily counsel the investment in 20 megabytes.

Of course, there are various hard disk technologies from which to choose. Hard disks tend to come with random access times close to either 30 or 80 milliseconds, and the slower ones are a lot cheaper than the faster ones. I tend to think that for the scientific user larger capacity is more important than a faster access time, and one's investment strategy should be governed accordingly, but there will obviously be situations where the reverse is true. But fast access time can often be

achieved with the use of RAM disks, particularly if one uses a specialized RAM disk board such as the JRAM-2 from Tall Tree Systems, which can hold up to 2 megabytes for this purpose.

An entirely different set of options becomes available when one thinks of hard disks with removable media. Unfortunately these still tend to be rather expensive. In a class by itself is Iomega's Bernoulli Box, a unique technology which is not only safer to use but is also an excellent way to store off-line data bases or other specialized materials in a form that can easily be loaded into the computer. It is also an excellent form of backup medium, more reliable and faster than magnetic tape. There are also more conventional types of hard disks which are removable or have a removable platter.

Coming up are the laser disks, initially write-once read-many-times, but eventually read and write at will. These will represent another large step upward in storage capacity, and once again we will have the pressure of the business market to thank for driving the development. I think these will be extremely useful to the scientific workstation user. Not only will they enable specialized scientific data bases to be distributed for his use, but it seems likely that one of the outcomes of artificial intelligence research will be knowledge-based expert systems with a convenient prompting system that the user can assemble in modules as needed. This is the kind of development that is likely to be available for workstations compatible with business systems much sooner than for the more expensive and specialized types of workstations mentioned at the beginning of this article.

#### BUILD YOUR OWN IBM XT & Save IBM AT COMPATIBLE SYSTEMS

-Why Pay More-Build Your Own With Ease-Have Fun-Save a Fortune-Introducing Super XT-16 Self-Assembly Kit Assembled in Less Than 1 Hour with Screw Driver at SUPER LOW COST

 Including 256K XT-16 CPU Mother Board, Color Graphic Card or TTL Monochrome Card, Floppy Disk Controller Card, One 1/2-height DS/DD Drive, Flip-Top Case, 135W Power Supply, Keyboard, Assembly Instruction and

ONLY \$775.00



\$Call AT-32 Self-Assembly Kit

IBM PC/AT Fully Compatible

#### XT, AT CASE

User's System Manual.

- Same Dimension as IBM PC/AT
- For IBM PC/AT Compatible Mother Boards \$Call
- · Flip-Top For Easy & Quick Access to Inside ONLY \$70.00



#### XT, AT MOTHER BOARD

- XT-16 CPU Mother Board \$209-\$229
- IBM PC/XT Fully Compatible, Run all Popular IBM Softwares
- 8088 Microprocessor
- w/8087 Optional • 8 I/O Slots
- Up to 640K Memory on Mother Board
- · Fully Assembled & Tested AT-32 CPU MOTHER BOARD
- IBM PC/AT Fully Compatible
- 80286 Microprocessor w/80287 Optional
- 640K Standard, Upgrade to 1 MB on Board
- On Board Clock Calendar
- 8 I/O Slots

\$Call

#### XT, AT POWER SUPPLY

XT-135W \$115.00 AT-200 W \$Call

#### XT, AT KEYBOARD

XT-LED for Cap Lock & Num. Lock

84 Keys



AT-Same Layout as IBM PC/AT

#### PC/AT ADD-ON CARD

- AT 1 MB Memory Card ....... AT 1.5 MB Multifunction Card . . \$Call AT 1.2 MB Floppy Disk Controller \$Call

#### PC/XT ADD-ON CARD

- PCP-128 Eprom Programmer ... \$179 384 Multifunction Card - Serial. Parallel, Clock, Game, w/Cables .. \$137
- \$137 Version II Hi-Res (Lotus 1 2 3) . Color Graphic Card w/Manual . \$109
- Monochrome TTL Card ...... 512K RAM Card ØK w/Manual . \$ 75 Floppy Disk Controller w/Cable
- (handle 4 drives) . . . . . . \$ 65 RS232C Card w/Manual . . . . \$ 45 Parallel Printer Card ...... \$ 35 Game Card (supports 2 Joy Sticks) ...... \$ 25

All Cards Fully Tested, Assembled & Warranteed / School & Institutional P.O. Accepted OEM Dealers Welcome - Please call for our Special Dealer Prices

#### ATLAZ COMPUTER SUPPLY

522 Burnside Ave. / Inwood, NY 11696 • Mail Order Hotline 516-239-1854 (IBM is a trademark of International Business Machines Corporation)

#### LANGUAGES

Fortran remains the workhorse language for most of the scientific and engineering community. Fortran has had its vociferous critics in the computer sciences community, and just about all the nasty things they have said about the language are true. Despite that, it remains my favorite computational language. Why is that so? Partly from familiarity, but mainly because of the large software base associated with it.

Until quite recently, the version of Fortran generally available was the 1966 ANSI standard, usually with some extensions. This lacked the structure of the better modern languages and resulted in what is often called "spaghetti code", a tangled mess of GO TO's. Now on IBM PC's and nearly everywhere else the Fortran available is the 1977 ANSI standard. This still lacks most of the usual control structures, but it does have IF...THEN...ELSE, and you can do nearly everything you want with that. A few years ago I started using a Fortran preprocessor called RATFOR, which introduced C-like control structures into the way one writes code, and which is compiled into standard Fortran. The extra compilation procedure was certainly a nuisance, so I learned to write structured Fortran by mimicking the results of the translation procedures used by RATFOR. Now I simply use IF...THEN...ELSE.

At last count there were some seven Fortran packages being offered for the IBM PC. Avram Tetewsky of Draper Labs recently ran some benchmark comparisons of the three Fortrans that seemed to be most capable. In decreasing order of execution speed these were the Fortrans prepared by Ryan McFarland (IBM Professional Fortran), Microsoft, and Digital Research, Inc., all of which have nearly transparent procedures for utilizing the full amount of memory available under MSDOS. Under ordinary conditions IBM Professional Fortran would therefore be the preferred choice for most number crunching tasks. However, Microsoft Fortran has been out longer, and there are many libraries of auxiliary routines for various purposes that are designed to link to it, but so far very few of these have released versions that link to Professional Fortran. Thus in many practical cases the Fortran of choice becomes that from Microsoft.

Probably the most useful of the Fortran add-on packages are those that support computational functions that are not included with the standard Fortran. There are in general much more extensive packages that have been produced for Fortran than for

other languages.

First (to my knowledge) in the field was a package called MicroSUB:MATH sold by Foehn Consulting. This has a useful set of procedures and routines, but one often wants to change the Fortran source code, and the source code for this is rather expensive.

Then recently the FORTRAN Scientific Subroutine Library, a package from the Professional Software division of John Wiley, the book publisher, appeared. This was a more extensive package which did not

provide source code.

On mainframes the most extensive package of subroutines and procedures is from IMSL, who have just brought out subsets of these FORTRAN libraries for the IBM PC. The source code for this is a closely guarded secret, and this limits the usefulness of the package. I have heard that the source code for the IMSL package is quietly circulating "underground" among some IBM PC users.

Probably the most useful package is one that has not yet appeared, a book entitled "Numerical Recipes" (by W.H. Press, B.P. Flannery, S.Teukolsky, and W.T. Vetterling) to be published by Cambridge University Press this fall, and to be accompanied by source code disks which may be obtained in either Fortran or Pascal. In order to include the source code and

examples of its use on two disks, the authors have stripped out all the commented statements, so that this is a package to be used hand-in-hand with the textbook. The authors have provided a separate summary in Pascal code because of its extensive use in teaching programming, but all the illustrations in the main part of the text are in Fortran. They hope to provide C source code later.

In the last few years I have transported a fair amount of Fortran code from mainframes to minicomputers and from there to IBM PC compatibles. This procedure has turned out to be relatively painless, with most of the effort involved in translating the system calls. It is here that the limitations of MSDOS cause

the most grief. For example, it is frequently painful not to have a Fortran procedure for opening a file for appending. There remains a clear need for more extensive Fortran utilities for dealing with the operating system.

A fair number of scientific and technical people are now using C in laboratory environments for interfacing with equipment, for which it is well adapted and Fortran is not. Not much use of other languages has come to my attention. Some of my colleagues have used Pascal a little bit. Opinions on it are divided. On the positive side, some people like the strong typing in the language, because "it won't let you make a mistake." Others dislike the strong typing in the language because "it is a royal pain." Such people would



### Do you know where your bugs are?

This C programmer is finding his bugs the hard way...one at a time. That's why it's taking so long. But there's an easier way. Use

#### **PC**—Lint

PC-Lint\* analyzes your C programs (one or many modules) and uncovers glitches, bugs, quirks, and inconsistencies. It will catch subtle errors before they catch you. PC-Lint resembles the Lint that runs on the UNIX\* O.S., but with more features and some awareness of the 8086 environment.

- Full K&R C
- Supports Multiple Modules—finds inconsistencies between declarations and use of functions and data across a set of modules comprising a program.
- Compares function arguments with the associated parameters and complains if there is a mismatch or too many or too few arguments.
- User-modifiable library description files for most major compilers.
- All warning and information messages may be turned on and off globally or locally (via command line and comments) so that messages can be tailored to your programming style.
- All command line information can be furnished indirectly via file(s) to automate testing.

- Use it to check existing programs, programs about to be exported or imported, as a preliminary to compilation, or prior to scaling up to a larger memory model.
- All one pass with an integrated preprocessor so it's very fast.
- Has numerous flags to support a wide variety of C's, memory models, and programming styles.
- Price: \$139.00 MC, VISA (Includes shipping and handling) PA residents add 6% sales tax. Outside USA add \$10.00
- Runs under MS-DOS\* 2.0 and up, with a minimum of 128Kb of memory. It will use all the memory available.

Trademarks: PC—Lint (Gimpel Software), UNIX AT&T), MS-DOS (Microsoft)).

## GIMPEL SOFTWARE

3207 Hogarth Lane • Collegeville, PA 19426

(215) 584-4261



Z Operating System, an 8-bit OS that flies! Optimized HD64180/Z80 assembly language code — full software development system with proven linkable libraries of productive subroutines — relocating (ROM and RAM) macro assembler, linker, librarian, cross-reference table generator, debuggers, translators and disassemblers — ready to free you!

High performance and flexibility! Productivity results from dynamically customized OS environments, matching operator, tasks and machine.

Real-time control kernel option allows quick software development for industrial control applications, other tools and utilities for office desk-top personal computing functions, local area networks to Ethernet, AppleTalk, Omninet, ArcNet, PC-Net (Sytek) — from micro to mainframe command, control and communications. Distributed processing application programs are easily developed.

- · Extreme organizational flexibility, each directory another environment
- · Multiple Commands per line
- Aliases (complex series of commands known by simple names) with variable passing
- Named Directories with absolute password security
- Full-screen command line editing with previous command recall and execution
- Shells and Menu Generators, with shell variables
- Command-file search Paths, dynamically alterable
- Screen-oriented file manipulation and automatic archiving and backup
- 512 megabyte file sizes, 8 gigabyte disks handled
- Auto disk reset when changing floppies
- TCAP database handles characteristics of over 50 computers and terminals, more easily added
- Tree-structured online help and documentation subsystem
- 76 syntax-compatible support utilities

Your missing link has been found — ZI Now fly with eagles! Fast response, efficient resource utilization, link to rest of computing world — shop floor to executive suite, micro to corporate mainframe. Call 415/948-3820 for literature.



Echelon, Inc. 101 First Street • Suite 427 • Los Altos, CA 94022 • 415/948-3820

rather use C. Perhaps there will be a drift away from Fortran in coming years as other languages build up a base of mathematical and physical supporting software, but I suspect that any such motion will resemble that of a glacier. It is also likely that Fortran itself will undergo further evolution.

#### **PLOTTING**

There is an incredible number of software programs now available for plotting with IBM PCs. Most of them have been developed for business use. These tend to be screen oriented and pen-plotter oriented, and usually offer a set of utilities for providing bar graphs and pie diagrams and that sort of thing. Very few provide a facility for doing

the kinds of drawings that most scientific people want, with lines and curves and isolated points, perhaps showing least squares fits or spline interpolations. Fewer still provide a decent facility for using a dot matrix printer for plotting (most just do screen dumps with very poor resolution).

For quite a long time I have been looking for a plotting package that will provide a library of Fortran plotting routines and which will use the full resolution of the FX-80 printer. The closest I have yet found is Plot88 from Plotworks. This provides a good set of Fortran plotting routines and supports several Hewlett-Packard pen plotters, the IBM color graphics monitor, the Tektronix 4025, and Epson dot matrix

printers. Unfortunately the FX-80 is only supported for a vertical resolution of 72 dots per inch, one-third of its capability, but it does support up to 240 dots per inch horizontally. That means that you must still use a pen plotter to prepare a reasonably good publishable graph.

There is no fundamental reason why we cannot get plotting programs which make better use of rasterized devices. The need for these will accelerate when cheap laser printers become available and are desired also for plotting uses.

#### **EDITING AND TEXT PROCESSING**

Everyone seems to have a favorite word processor, and arguments about the superior qualities of some other word processor fall on deaf ears. Scientists are no different. However, at least some scientists prefer an editor with extremely powerful macro command capabilities, and that preference is unlikely to be shared by the average person. Many of my colleagues and I share this preference, and our editor of choice is PMATE, distributed by Phoenix Software Associates. Some of my colleagues are interested in little more than the direct entry of text, and they prefer a wide variety of other word processors.

Those word processors that try to integrate editing with spelling checking and hyphenation and text formatting tend not to do any or all of those things as well as other programs do individually. Personally I have for a long time preferred to do such operations separately. Some years ago I started using a hardware text formatter called a Retroscroller, which consisted of a Z80-based board that was inserted into a Diablo 1620 daisy wheel printer. This could be fed text prepared with any editor and it produced better scientific output than any software available at the time. This has evolved into a medley of programs for the IBM PC called the PS Technical Word Processor, and sold by Scroll Systems, Inc., which includes PMATE. In fact, PMATE is merged into the package through the use of about 9 kilobytes of permanent macro commands which give it menus and make it considerably more user-friendly. Until very recently, this combination was unsurpassed for technical text output by any combination short of a minicomputer-driven phototypesetter. Even with this set of programs I still preferred to use The Word Plus from Oasis Systems for spelling checking and also for hyphenation. Although PS does hyphenation, I consider the algorithm used by The Word Plus to be superior.

The situation has very recently been changed by the advent of TEX on the IBM PC. There are two vendors for this: Addison Wesley (MicroTEX) and Personal TEX (PCTEX). TEX is a very elaborate program designed for mathematical typesetting; it has developed a devoted following and is now available on a considerable variety of mainframes and minicomputers, it has been adopted by the American Mathematical Society, and it has its own users' group. The PC implementation does not come cheaply; you can get a minimal working version with 512 kilobytes of RAM, but you are much better off with 640 kilobytes. Right now the principal output device supported by both versions of TEX for PCs is the Epson FX-80, and the storage of the necessary fonts will take 4 to 6 megabytes of hard disk space, depending on the version that you have. This is a very slow output device, and PC TEX users will certainly look forward to obtaining a supported laser printer for output which will also produce superior quality characters. My own expectation is that I will use PS for ordinary material and TEX for very technical material until such an inexpensive laser printer is available, and then I will switch entirely to TEX. However, I am likely to continue to use PMATE with PS macros to prepare text for TEX output.

#### **OVERVIEW**

In this discussion of the scientific workstation I have not attempted to discuss control of laboratory equipment or analysis of the data that results, since I have not had any experience in this area. Nevertheless, that is an important area of scientific workstation activity. I expect this to be even more important in the future. Large data bases of scientific and technical information have become available both within government agencies and on the on-line information resource networks, and PCs can be used for data retrieval from these. I expect laser disks to become available as cheap distribution media for specialized scientific and technical data bases, sort of the on-line technical encyclopedia, and these will be invaluable both for those workstations that are used for laboratory control and for those that are not.

From a general point of view what is important is probably not the specifics of the moment, but the sense of a field rapidly evolving both in the hardware and software senses. Much of the momentum for these changes comes from the business community, but there is also a growing constituency on the technical side. We would not

## VENDORS MENTIONED IN THIS ARTICLE

Addison-Wesley Publishing Co. Inc., Jacobway, Reading MA 01867 (617)944-3700-X2677

Cambridge University Press, 32 East 57th St, NY NY 10022

Digital Research, Inc., Box 579, Pacific Grove CA 93950 (408)649-3896

Foehn Consulting, Box 5123, Klamath Falls OR 97601 (503)884-3023

IBM Corp., Personal Computer, Box 1328-C, Boca Raton FL 33432

IMSL Inc., NBC Bldg, 7500 Bellaire Blvd, Houston TX 77036 (800)222-IMSL

Intel Corp., 3065 Bowers Ave., Santa Clara CA 95051

Iomega Corp., 1821 West 4000 South, Roy UT 84067 (800)556-1234-X215

Lotus Development Corp., 55 Wheeler St, Cambridge MA 02138 (617)492-7171

Microsoft Corp., 10700 Northup Way, Bellevue WA 98004 (800)426-9400

MicroWay, Inc., Box 79, Kingston MA 02364 (617)746-7341

Oasis Systems, 2765 Reynard Way, San Diego CA 92103

Personal TEX, Inc., 20 Sunnyside, Suite H, Mill Valley CA 94941 (415)388-8853

Plotworks, Inc., Box 12385, La Jolla CA 92037 (619)457-5090

Phoenix Software Associates, 1416 Providence Highway, Suite 220, Norwood MA 02062 (800)344-7200

Scroll Systems, Inc., 6930 East Acoma Pl., Tucson AZ 85715 (602)885-1633

Tall Tree Systems, 1032 Elwell Ct., Suite 124, Palo Alto CA 94303 (415)964-1980

Wiley Professional Software, 605 Third Ave., NY, NY 10158 (212)850-6788

have seven versions of Fortran to choose from if that were not the case. Since the scientific and technical community forms a substantial market for workstations in the \$20,000 to \$40,000 class, the market will become very large indeed when all of those functions can be provided for \$5,000. The components of that workstation are rapidly becoming available.

A.G.W. Cameron is Professor of Astronomy at Harvard University, Center for Astrophysics, 60 Garden St. Cambridge MA 02138.

## Of course, POWER!™ saves your Bad Disk.



#### EVERYTHING YOU ALWAYS WANTED TO DO, BUT WERE AFRAID TO TRY

keep your disk in line.

Unlike some utility programs that are a headache to use, POWER! is engineered to spoil you with 55 features, simple and uniform commands, and utter simplicity of use. POWER! automatically alphabetizes and numbers your files. You select by the number and never type file names again. Need to [COPY], [RENAME], [ERASE], or [RUN] programs? Just type in their menu number! POWER! also locks out your disk's bad sectors [TEST] without destroying files—a critical difference from other utilities that search and destroy, without informing you what they've done, leaving you to wonder why your programs won't run. (And POWER! still has 50 commands to go!)

#### POWER! ONE PROGRAM DOES IT ALL!

You may own a few utility programs for your computer housekeeping, each with its own commands to memorize. POWER! has all the programs rolled into one 16K integrated package, so you do things you've never tried before—every day. Save sensitive data from prying eyes with [PASS] word protect, move a block of memory [MOVE], look for data [SEARCH] or compare files [CHECK]. POWER! also makes easy work of patching, [DISPLAY/SUBSTITUTE], customizing software [LOAD/SAVE]. Among the other commands are [SIZE], [STAT] [LOG], [DUMP], [TYPE], [JUMP], [FILL], [SET], and the CP/M version lets you restore erased files—even when you don't remember the filename—at a flick of the POWER! [RECLAIM] command. (Still 31 commands to go!)

#### POWER! NOW FOR IBM's PC-DOS AS WELL AS CP/M

We first developed POWER! for CP/M two years ago, and a stack of testimonials from FORD to XEROX testify to its excellence. For IBM-PC™ users, special features like managing sub-directories, [CHANGE], and a separate creation of up to 8 simultaneous, on-screen [WINDOWS] have been added.

#### MONEY-BACK GUARANTEE AND A 10 DAY TRIAL

POWER! has the Seal of Approval from the Professional Software Programmers Association, and you, too, must be happy with POWER!—or your money back! For only \$169 you can now really be in control of your computer. Call Computing! at (415) 567-1634, or your local dealer. For IBM-PC or any CP/M machine. Please specify disk format.

The company that earns its exclamation point.

## COMPUTINGS



IBM and IBM-PC are registered trademarks of International Business Machines Corporation.

### C Programmers: **File System Utility Libraries**

Source Code Included, No Royalties, Powerful & Portable.

#### BTree Library

- High speed random and sequential access.
- Multiple keys per data file.
- Up to 16 million records per file.
- Full documentation and example programs included.

#### ISAM Driver

- Works with the BTree Library.
- Greatly speeds application development.
- Combines ease of use of database manager with flexbility of programming language.
- Supports multi key files and dynamic index definition.
- Very easy to use; fully documented; example programs included.

#### **Both products**

Are written entirely in K&R C. Come with complete source code. Are free of any royalty charges.

+ \$3.00 Shipping & Handling Charge.


For more information call:

Credit cards accepted.



1277 Pallatine Drive Oakville, Ontario, Canada L6H 1Z1 (416) 844-2610

Dealer inquiries invited.



68K8-CP

The World's First 68000 Coprocessor

Peak Electronics' 68K8-CP is a high performance processor card designed to function as one of several CPU elements within a multiprocessor S-100 system. This card features the MC68008<sup>th</sup> (8-bit object code compatible version of the industry renowned 68000), up to 512K bytes of RAM and 128K bytes of EPROM, two serial ports and a parallel printer port.

The true power of the 68K8-CP card is shown with its ability to be plugged into any existing S-100 system running CP/M®-2.2 and to be running CP/M-68K within minutes without any change in existing hardware or software. This card does not replace your current pro-cessor. All of the original system's devices (RAM, disks, and other peripherals) are immediately available to the user of CP/M-68K, files can be accessed by whichever operating system is currently active.

#### Features:

- Peatures:

  Does not replace your current CPU card
  IEEE-696-1983, S-100 Compatible

  MC68008 8 or 10 MHz CPU

  128K bytes of RAM expandable to 512K

  8K bytes of EPROM expandable to 128K
- No wait state access to on board RAM and EPROM
   Two high speed serial ports (up to 38.4K BAUD)
- Supports CP/M-68K and Concurrent-68K
   Onboard 16-bit counter-timer
- Includes printer buffer and RAM disk
- firmware

\$99500, includes CP/M-68K



P.O. Box 700112 San Jose, CA 95170-0112 (408) 253-5108

## **EUREKA**



In Greek it means "I found it". In CP/M it means you'll never lose it again! Eureka! is the premier CP/M disk cataloger. It puts the critical information about your library of disks and files in one place and allows you to quickly and easily retrieve any of the information. Never again will you have to wonder what disk that letter SMITH37.LTR. is on - or what it is for ... Eureka! can tell you in a snap. Lawyers, writers, programmers and many others save time with Eureka!. Haven't you suffered long enough without it ???

"We finally chose EUREKA!"... largely because it has the ability to read comments directly from a file ... EUREKA! is easy to learn and use, has more access and report choices, finds files by many different ways, and has an attractive price. T. Bove & C. Rhodes, USER'S GUIDE No. 11

EUREKA!, the popular CP/M® disk cataloger

Unprotected version Protected version Additional Licenses

Mendocino Software Company, Inc.

Dept. M - 5 P.O. Box 1564 Willits, CA 95490 (707) 459-9130

VISA & MasterCard accepted

A EUREKA! package is designed to run on only a single system

add \$2.50 shipping Calif. residents add 6% sales tax

EUREKA! is a trademark of Mendocino Software Company, Inc.
CP/M is a registered trademark of Digital Research, Inc.

### Now available with 8087 Support!

**Basic Compiler** 

#### Features:

Multi-line functions Multitasking No runtime fee Windowing Handles interrupts Interactive

Fast native code Compiles in seconds

MTBASIC is easy to use since you can write programs in an interactive environment and then compile them using only one command. MTBASIC has many advanced features like multitasking, random file access, formatted I/O, assembly language calls, and ROMable code.

The MTBASIC package includes all the necessary software to run in interpreter or compiler mode, an installation program (so any system can use windows), demonstration programs, and a comprehensive manual.

#### Ordering

MTBASIC is available for CP/M, MS-DOS, and PC-DOS systems for \$49.95.MTBASIC with 8087 support is available for MS-DOS for \$79.95. Shipping is \$3.50 (\$10.00 overseas). MD residents add 5% sales tax. MC, Visa, checks and COD accepted.



P.O. Box 2412 Columbia, MD 21045-1412 301/792-8096

# PUBLIC DOMAIN SOFTWARE

#### Complete SIG/M and CP/M-UG Libraries Available in 5-1/4" Formats—

The complete SIG/M and CP/M User Group libraries are now available from Dusch Computer Services in nearly all 5-1/4" disk formats. Disks are \$7.00 per volume including UPS Ground or First Class Mail. Add \$3.00 per order for UPS Blue Label. Foreign shipments: \$10 per volume, including Air Mail. A \$1.00 copying charge will be paid to SIG/M-ACGNJ for each disk copied. Specify computer and format.

#### **PC-Blue Library**

The complete PC-Blue Library is now available. Disks are \$7.00 per volume including UPS Ground or First Class Mail. Add \$3.00 per order for UPS Blue Label. Foreign shipments: \$10 per volume including Air Mail. A \$1.00 copying charge will be paid to PC-Blue/NYACC for each disk copied. Specify computer and format.

Maximum 2 Day Shipping Time from Receipt of Order

Order From:

Dusch computer services 405 East 6th Avenue Roselle, NJ 07203 201-241-0719

# POWER

100,000 software developers can't be wrong.\*

UNIX is the chosen operating system for more than 100,000 software developers because it has the power they need. But developers aren't the only people who need computing power. Any business that wants multi-users to access the same files at the same time or wants to simultaneously run multi-task operations . . . needs UNIX. At Dynacomp, we offer UniPlus + ® System V by UniSoft Corp. For \$1495. U.S. dollars you can run UNIX on the CompuPro®

816/E<sup>™</sup> ... a powerful 68K S-100 bus computer system that\_ maximizes its memory for multi-user/multitask operations.

UniPlus + includes all the standard UNIX System V features PLUS performance enhancements found only in UniPlus +. These features increase the portability, flexibility, and performance of UNIX, allowing an affordable operating system for program development, text preparation, and general office use.

If it's time for you to upgrade to UNIX, call your local Full Service CompuPro System Center in the United States or call

Dynacomp in Canada for complete details.

210 W. Broadway Vancouver, B.C. V5Y 3W2 (604) 872-7737



46-6535 Mill Creek Dr. Mississauga, Ont. L5N 2M2 (416) 826-8002

\*AT&T estimates that there are more than 100,000 people currently developing software under UNIX. Dynacomp serves all of Canada and parts of Asia and the Pacific Rim. Call us for details and information on our full product line including Plexus. • UNIX is a trademark of Bell Laboratories, Inc. CompuPro is a registered trademark and System 816/E is a trademark of Viasyn Corp. UniPlus + is a registered trademark of Unisoft Corp. AT&T is a registered trademark of AT&T Information Systems.

#### For \$100 bus by S. C. Digital, Inc.



#### MODEL 256KB



MODEL FDC-1



MODEL 8086 CPU



#### 256 K/1M DYNAMIC RAM Board Model 256KM-512 \$375

- 256K/1M bytes using 64K or 256K DRAMs 8/16b data 24b Address
- Parity per byte
   175nsec access time
   will run Z80/Z8000 to 6mhz, 8086, 80186, 68000 to 8mhz without wait states
   transparent refresh, unlimited DMA
- with 512KB using 256K drams.

#### 256K/1M DYNAMIC RAM Board Model 256KB-256 \$325

- 256 K/1M bytes using 64K or 256 K DRAMs 8b data 16 or 24b address
- $\bullet$  with 256KB using 256K drams, expandable to 1 mega byte, less memory mapping  $\bullet$  add \$20 for memory mapping.

#### FLOPPY DISK CONTROLLER Board Model FDC-1 \$325

- $\bullet$  Single or double sensity, sides, in any combination of up to four  $8^{\prime\prime}$  or  $51\!\!/\!\!4^{\prime\prime}$  drives
- Digital phase-locked loop
   DMA data transfer with cross 64K bountaries, 24b address, DMA arbitration
   built in monitor/boot EPROM that accomodates two different processors
   serial port to 19.2Kbaud
   uses 7654/8272
   with CPM bios programs

#### 8086 CPU Board Model 8086 CPU \$325

8/4 (or 10/5) mhz SW selectable
 8087 interface
 provision to fun two processors on a bus such as our Z80 CPU
 convertable to 10, 12mhz clock
 optimized for DRAM boards
 specify clock speed.

#### 80286 CPU Board Model 80286 from \$350

● 8/4 mhz switchable ● 80827 interface ● provision to run two processors on a bus ● convertable to 8mhz ● separate built in colck for 80287 ● optimized for DRAM boards.

#### Z80 CPU Model Z8CPU \$249

• 6 or 8mhz, specify • memory mapping in 16K blocks, addressable four M bytes.

#### SUPPORT Board Model Support-1 \$325

◆ 4 serial, full handshakes, two with software programmable baud rates ◆ Centronics ◆ SASI interface ◆ Real/interval times ◆ Calendar-clock with battery backup ◆ expandable interrupt controllers for 8086 or 8080/Z80 ◆ CPU switching to run 2 processors on a bus such as our 8086 or 80286 and Z80 CPU boards.

#### I/O Interface board Model 3SPC-N \$229

- 3 serial RS-232C with switch selectable baud rates, 110 to 19.2kbaud.
- 1 parallel.

#### 128K STATIC RAM/EPROM Model 128KS \$349 NO RAM \$169

128K bytes four 6264 Ram or 2764 Eproms, can be mixed ● 8/16 b data ● 16/24 b address ● bank select, RAM shadowing, etc. ● ROM simulation in RAM, battery back-up provision.

#### S-100 COMPUTER 'System 16' \$3200

8086 based at 8mhz, with 512kb, 5 serial ports, 1 centronics, 1 SASI, battery backed calendar clock, real time clock, interrupt driven, 10 slot card cage, two 5.25" floppy drives with 500 kb transfer rates and 1.2 mbyte storage each, with CPM 86 operating system (Concurrent Dos available soon). Cabinet has room for full size 5¼" hard disk

Operating Systems available: CPM 2.2, CPM 3.0, CPM 86, MSDOS.

\*CPM is registered trade mark of Digital Research Inc. Z-100 is registered trade mark of Zeith Corporation.

Please call for latest prices.

Prices subject to change without notice.

#### S.C. DIGITAL, INC.

1240 N. Highland Ave., Suite 4 • P.O. Box 906, Aurora, Illinois 60507 Phone: (312) 897-7749

# The UNIX File

by Ian F. Darwin :

This column discusses the UNIX operating system. If you have comments or questions about UNIX, or this column, please write to Ian Darwin, Box 603, Station F, Toronto, Ontario, Canada M4Y 2L8. If you have access to the uucp network, mail "ihnp4!darwin!ian". I can't always answer immediately, but I will get back to you; electronic mail gets answered first!

This UNIX File tells how to get the source for a hacker's operating system, shows how to tune programs, and tells about upcoming UNIX conferences.

#### HACKER'S OPERATING SYSTEM

Many hackers dream of getting the source to the UNIX system. The GNU system has been promised for some time, but to date GNU has only released an EMACS-like editor. Here's a UNIX-like system that you can get the complete source for. The system is XINU. Its author, Douglas Comer, wrote an excellent book *Operating System Design: The Xinu Approach* (Prentice-Hall, 1984, ISBN 0-13-637539-1; also available via M/SJ-see "The Book Mart"). The book describes how Xinu works, rather than enumerating ways an OS might work.

Xinu is not a complete UNIX-like system. As a teaching/learning tool it consists of a kernel with some UNIX functionality. One important function to be added before you would have working timesharing system is the ability to dynamically load new programs. Instead, your application is linked with Xinu, and the combined module loaded and run. Comer alludes that it would not be hard to add this facility. You'd still have to add a shell and utilities before you'd have full UNIX functionality.

The OS source is included, and a dedicated hacker could type it in. Tom Hartnett (electronic address ihnp4!nvuxd!th), did so and is willing to make the part he typed in available by UNIX electronic mail (or put you in touch with someone near you to whom he's sent it). Tom is setting up a uucp system so you can dial in and pick up his version of the source files; contact him for details. As important, Tom is running an electronic news letters for people playing with Xinu, getting it up on different machines, etc. The first issue summarizes the work needed to port Xinu to a new machine.

# A Hacker's OS & Tuning Unix Programs

Alternately, you can get the complete source on nine-track magnetic tape from the book's publishers for under a hundred dollars. Information on how to get the source tape is not included in the book, so here it is. To order the tape, contact James F. Fegen, Jr., College Editorial, Prentice-Hall, Englewood Cliffs, NJ 07632, phone (201)592-3122. We got our tape with no problems, and have even received minor corrections made since the tape was written.

What it means is that there's an OS that you can get the source for, hack at, and (maybe) expand to a working timesharing system. The operating system, like UNIX, is written in C with an underpinning of assembly language. The real machine on which it's running is the ubiquitous LSI-11 micro. Tom Hartnett has it running on a 68000, and through his electronic newsletter you may find it running on other machines by now.

#### **NEED TO OPTIMIZE?**

How much execution time are you willing to trade off for programmer time? How much can you slow down a small system and still consider it usable? There are no hard answers for such questions, of course. But there are techniques for improving execution time of C programs.

Before you even think about optimizing, think about several things. First, the importance of making it right before you make it faster. There's no point solving an equation quickly if you get the wrong answer! This often overlooked aspect of program efficiency is emphasized in The Elements of Programming Style by Kernighan and Plauger, a book I recommend for all programmers.

Second is the degree of use the program gets. To shave one second off the run time of an accounting program that's used once daily, and at 2 AM at that, is to make an utter waste of your

life's work. The improvement is so useless compared to a day's worth of CPU time that nobody will ever notice. But shave that same second off *grep* or *cat* or some frequently-used user program, and you will contribute some fraction of a percent of CPU time back to system throughput. Two UNIX tools that give numerical data on program performance are *Time* and *prof. Time* tells how long a program takes to execute for a given set of inputs. You just say, for example,

time cat /unix >/dev/null

to see how long the particular *cat* takes to run. *Time* reports three numbers, which are the wall clock time (elapsed time you would see with a stopwatch), the program CPU time, and the amount of CPU time the kernel spent processing requests on behalf of the program.

The sum of the user and system CPU times is what timesharing services conventionally use to bill for *CPU time*. The real or elapsed time must always be greater than (just possibly equal to) the sum of the user and system CPU times. Elapsed time varies with system load. If you had the system to yourself, the elapsed time should be close to the CPU time; if not, there may be time lost waiting for disk swapping, system-provided processes, etc.

Prof is used to print an execution profile of a running program. You compile the program with the -p option specified to the compiler for each module you want to examine, and for the final cc command that loads the modules together. This option causes inclusion of code in your compiled program to indicate where time is being spent, and to write the results to disk at exit for later analysis by prof itself (note that if your program is interrupted or dumps core, the counts do not get written).

For example, I have a Research-UNIX-like version of cat i.e., no options such as -s, -n, -vb, -vd (cat is a program to copy files to the standard output; its most common uses are printing files at the terminal and concatenating files together). My version lives in two source files, main and process, each containing one function with the same name as the file. A testing sequence might look like this:

\$ make			
cc -0 -r	-c main.c		
cc -0 -r	-c process	C	
cc -0 -r	o -c process	Cess 0 =	o cat
\$	marine pro		o cac
\$ time ./cat /et	c/grow 3/d	I fun/val	
, ,, ,	c, group //c	cv/ nail	
real 2.3			
user 0.0			
8.0 Eva			
\$ prof cat			
memccpy100.00%	0.02sec		
	0.00sec	1	0.00ms
	0.00sec	1	0.00ms
s -		-	0.00112
\$ - \$ ./cat /unix >/	flun/wah		
\$ prof cat	acv/ nail		
memccpy 78.63%	1.61sec		
fgets 9.92%	0.20sec		
fputs 6.11%			
_fstat 2.29%	0.13sec 0.05sec		
		,	21 25
process 1.53%	0.03sec	1	31.25ms
filbuf 0.76%	0.02sec		
profil 0.76%		1	0 00
\$ -	0.00sec	1	0.00ms
Y			

The command make rebuilds the program. Then I run my newly-made cat against a short file, and run prof to look at the profile. The columns are function name, percent of CPU time, CPU time, and for some modules the number of calls and msec/call. In this case, every measureable bit of CPU went into a routine called memccpy that is called from inside the stdio (standard I/O) library. As its name suggests, memccpy copies data in memory, presumably copying the input buffer to the output buffer.

If you don't know about stdio, suffice to say, that there are two sets of calls for doing I/O in UNIX; the system calls (open, read, write) and the 'standard IO' or stdio routines. The system calls pass control to the operating system to carry out some request, but system calls only read blocks of data (or read one byte at a time, which is very inefficient). For byte at a time processing, or line-at-a-time processing, you almost invariably should use the *stdio* routines (fopen, fread, fwrite, etc) since they take care of buffering, lines that are stored across block boundaries on disk,

When I run the program on a larger file, although *memccpy* is still the largest component of time (at only 79% of the total CPU), a number of other functions show up with measurable CPU time.

As a general principle of program tuning, you need to run a program like this with one small file, with several files, and with one or more large files. Often this will show different parts of the code dominating the CPU usage.

The first version of process was written using stdio routines fgets and fputs. Noticing that stdio routines and subordinate library routines dominate the CPU usage, I rewrote the process function to use the read and write system calls. Here's what happened:

\$ make	_			
CC	: -0 -p	-c process.c main.o proces at /etc/passwo	s.o ¬	o cat
	i de la constantion	ac , 000, passing	. ,,	.,
real	5.1			
sys	0.9			
	of cat			
process		0.00sec 0.00sec	1	0.00ms 0.00ms
		ix >/dev/null		O. Coms
real	9.1			
user	0.0			
sys \$ prof ./c	2.8			
process		0.00sec	1	0.00ms
main		0.00sec	1	0.00ms
\$ time ./c	cat /un	ix >/dev/null		
real	11.5			
user	0.0			
sys \$ prof car	2.7			
processi		0.06sec	1	62.50ms
main	800.0	0.00sec	1	0.00ms
\$ <b>-</b>				

The change was so dramatic I ran it several times to be sure. User CPU time was not measurable. Once on copying a large file (/unix), the system noticed 62 msec (0.06 sec) of CPU time in the program; on the other two runs, the system did not notice any user CPU time. I have since installed this version of cat in /bin on my system.

Now this is not to argue that one should not use *stdio* in general. A good intermediate would have been to use the *fread()* and *fwrite()* library calls. But *cat* is a program that by design does not need to transform or even look at the data it is reading, so it's appropriate to use *read()* and *write()* here. Most programs would want to examine the data in some way; for such programs, *stdio* is definitely the way to go, despite the apparent CPU overhead of using *stdio*. The programmer overhead saved is worth it.

I've shown some quick examples of using time and prof. These are two main tuning tools that every UNIX/C programmer should know. There are many fancier tools on some versions of UNIX and some that are available as proprietary add-ons; I have limited the discussion to two tools that I can be sure every real UNIX system has. For an alternate method of studying the CPU program usage, see Dynamic Instruction Counting by Peter J. Weinberger, AT&T Bell Labs Technical Journal, October 1984, Vol 63, No 8, Part 2, p 1815.

I hope you find this discussion useful; please let me know if you are interested in a similar discussion of standard debuggers or other programming aids.

#### r - 8-----

CONFERENCES

USENIX has scheduled its 1986 winter technical conference for January 15-17, in Denver, Colorado, three weeks before /usr/group's UniForum

show February 3-7, in Anaheim, California. The two groups couldn't put together a joint conference this year, but continue to cooperate with each other and may do so again at some point in the future.

This USENIX will be different from previous USENIXes, consisting of three one-day technical workshop sessions with a new topic each day, namely UNIX and Window Systems, UNIX on Big Iron, and UNIX and Ada. This is obviously an experiment; if it works well USENIX will probably continue the 'workshop' organization; if not, they may try other approaches or revert to the standard multi-stream conference.

UniForum, in February, will be a conventional conference and commercial trade show, including a day of Tutorials (I will be presenting a one-day tutorial on Effective UNIX Programming) and a program of technical and commercial papers. USENIX will also hold a traditional Summer technical conference in Atlanta, Ga., June 9-13.

For more details, contact *USENIX* Association, Box 7, El Cerrito CA 94530, (415)528-UNIX (528-8649), and /usr/group, 4655 Old Ironsides, #200, Santa Clara CA 95054, (408)986-8840. Hope to see you there!

For European readers, or those who like to go there, the European *UNIX User's Group* (EUUG) holds conferences periodically. The September 1985 conference was in Copenhagen in September. They planned talks on many topics including the long-awaited 4.3 BSD. I always seem to hear about EUUG gatherings just a little too late to tell you in this column; if you're planning to attend future EUUG conferences, you might write to EUUG, Helen Gibbons, Owles Hall, Buntingford, SG9 9PL, Great Britain, phone +44 763 73039.

That's all for this month. I welcome cards and letters and electronic mail on these and other topics. Cheers!

# Eureka

#### by Robert Hazelwood =

Ever had a bad case of DIR:itis? When you forgot which disk a badly-needed file was on and you wear out your fingers inserting disk after disk and typing DIR: over and over again! Well, I may have found an answer for those of you out there who were like me. It's called Eureka, a program that lets you catalog and list all the necessary information about your floppy disk collection. My problem started out just as, I guess, everybody's does. I never tried to catalog my growing disk collection because I never thought it necessary, until I discovered it had grown to over a hundred disks with, at best, scanty comments on the labels. I first tried using index cards, then printing out each disk directory but these methods were too difficult to update and didn't help with duplicate file names.

What I needed was a series of comments for each file and a master alphabetical listing of all the disks. I then tried a few experiments with some of the public domain software for disk catalogs, but was never quite satisfied with the results. I could set up an index file on each disk and place comments in it, but still had to search each listing either manually or use the FIND program to search a cobbled-together, master catalog of all the disks. Then I saw an ad in Microsystems for a catalog system called Eureka by Mendocino Software Inc. I got a copy of Eureka and tried it.

#### **DOCUMENTATION**

The first thing that impressed me about the program was the manual. It was eighty pages of detailed instructions on installation, operation, and explanations about the program. I was so fascinated with the manual that I actually read it before I installed the program!

The manual was well thought out and had an index, table of contents, and several appendices, one of which listed all of the error messages, that were used by the program. With the listing of the error messages there is a set of explanations telling you when you would normally encounter these errors and what probably caused them. The manual is very user friendly!

## A CP/M-80 Disk Cataloging Program

#### INSTALLATION

I then followed the step-by-step installation instructions. You must use their program (M-COPY.COM) to install the program on your system as the normal copy programs, pip etc... will not properly copy the program. This made me curious, but I followed their instructions and used M-COPY to copy over EUREKA.COM.

When finished copying Eureka to the work-disk the installation program (M-INSTALL) is run. First pick a terminal from the selection which includes most terminals in use. If yours is not on the list, you will have to answer a few questions about your terminal, i.e. its screen width, height, and the code used to clear the screen.

Next are the questions about your printer, i.e. the width and number of lines-per-inch it prints. If your printer cannot handle the ASCII form feed code, you will have to set the printer parameters differently than if your printer used form feeds, but Eureka will work either way.

To try to prevent BDOS errors from dumping you out of Eureka, the program checks for valid drive names. So in the installation you will need to specify all of the valid drive names you have on your system.

When I installed my copy of Eureka, I had to decide which files I didn't want cataloged. As shipped, Eureka will not catalog any file with the attribute \$\$\$, BAK, or HEX. To this you can add two more types or change any of the original three for a maximum of five types that can be excluded. All files that are declared to be system files are not cataloged and this cannot be changed from the install program. The remaining installation consists of selecting default toggles for the ACCESS menu. Most of these toggles can be changed from the ACCESS

menu and they affect how the catalog information is presented on the screen and the printer. I left mine with the default settings. The instructions were very easy to understand and I did not have any problems with installation.

#### **SETTING UP THE CATALOG**

Next I had to design a cataloging method for my disk collection. It should be well thought out as you will have to live with it for quite a while. A file containing the contents of each disk's directory is given a name. This "volume label" is preceded by a hyphen and is in the same format as a file name under CP/M, except you are allowed one less character due to the hyphen. Eureka searches for this file when it catalogs a disk, so there can be only one file of this type on the disk at a time. Eureka uses this file as the name of the disk that is stored in the master catalog.

#### **USING THE CATALOG**

The program itself is very easy to use, as it is menu driven with the selections self-explanatory to the point that you should not really need the manual after you have used Eureka a few times. If you get stuck and cannot find a menu selection that helps, hit the escape key to return to the previous menu.

A key feature of Eureka is that you can add comments to your catalog listings in two ways. The first (recommended in the manual) is to add the comments to the files on your disk. Eureka searches the first 256 bytes of each file and looks for the four identifiers that are part of its cataloging system. These are Desc:, Date:, Vers:, and Auth:. If these are placed in the first 256 bytes of the file, Eureka will read them and insert them in the catalog file for that disk. Only the first two of these must be exactly as they are listed. The last two can be any four letters followed by a colon. They must be four letters in length and if the identifier is less than that, you must fill in with blanks to the colon. The first two identifiers can be changed using the install program.

Eureka looks only for its special identifiers which can be hidden inside of the file using whatever method will work with that language or program. Comments inserted in various types of programs look like this:

FORTRAN

C Desc:Fortran program to calculate distance C Date:04/27/83 C Vers:3.34

C Auth: R. Hazelwood

Basic 10 REM Desc:Calculations program Date:04/27/83 Vers:3.34 Auth:R.Hazelwood

Pascal

(\* Desc:Calculations program \*)

(\* Date:04/27/85 \*) (\* Vers:3.34 \*)

(\* Auth:RHH \*)

The manual shows several other methods for other types of programs.

The second method of adding comments to your program is to insert them into the disk name file that was created on the disk. If Eureka searches the disk files for comments and fails to find any, it checks the catalog file to see if there are any comments there. If it finds any, it uses these comments. If you have comments in both places, it uses only the comments inserted in the file itself. These comments are formatted in a slightly different way than the rest of the file so that you can insert comments into files you wouldn't ordinarily be able to comment, such as COM files. Each file name must be on a line by itself and preceded by an asterisk. Then on the following lines the comments are inserted just as before.

\*FOXTAG.ASM Desc:New improved game program Date:04/27/85 Vers:3.99 Auth:R.H & C.K.

Eureka's nicest feature is available under the ACCESS menu. "T(ext)" allows you to selectively sort through your disk files, using logical operators which Eureka provides. They allow you to include and exclude various groups of characters from the search string. For instance, if you wanted to search for all the Fortran programs written by RHH and DKT, you would enter "Fortran+RHH+DKT" on the text line. Eureka then searches the comments, looking only for those programs that were Fortran and were written by RHH and DKT. In addition to the text options, you can narrow the search further by using wildcard references when you select the disk title at the ACCESS menu.

It is always nice to have a printed copy of your catalog. Eureka will do this for you in a variety of different forms. The first shows all of the catalog files alphabetically, both with or without comments. The second prints out a selected disk's files in alphabetical order by disk. The third lists all of the disk titles in alphabetical order. The last method lists disk informationis by disk title telling you the disk size, number of files cataloged. space used, and space free on each disk. It also shows the last date that the disk was updated. Each of these listings can be modified using the search parameters explained earlier. This allows you to print out just the listings on the disks that have been changed without printing all of the catalog.

#### COPY PROTECTION

One last area of concern is that Eureka uses a novel approach to software piracy. When the program is first installed, it reads certain items from your operating system and stores them in the program. If you try to use the program on another machine you will get the following warning message:

\*\*\* EUREKA! runs on a single system \*\*\*

When I took my copy of Eureka into work with me and tried to bring it up on the Apple II, all I got when I tried to run Eureka was the above warning message. This does not mean that you cannot make copies of Eureka. One of the selections on the main menu is "Put Eureka on a new disk". When selected, it copies Eureka to the new disk. The copy program works with your current catalog disk and does not require the distribution disk for copying.

My curiosity got the better of me however, so I called the company and was told that additional licenses were fifteen dollars each and included a new disk to install on the other system. I asked about possible problems with ZCPR3. They said that they didn't think there would be any problem as they had ZCPR2 installed on a home system and had not had any problems with Eureka. I asked him about bugs in Eureka and was told they had not received any bug reports in over eighteen months. If any are found they use the registration form to contact users

There is one problem that I didn't encounter that is warned against in the manual. Certain versions of the BIOS used with CP/M cannot handle mixed-disk densities while you are in Eureka. In this case, you will have to exit Eureka, type control-C and return to Eureka to finish cataloging your disks. Sort your disks before you start cataloging, so as not to have do this



The P&T-488 interface package

- can control 15 IEEE-488 devices
- works with 8 operating systems
- works with Pascal, Fortran, Basic, C or assembler
- includes sample programs and GPIB monitor

Call or write:



PICKLES & TROUT®

P.O. Box 1206 Goleta, CA 93116 (805) 685-4641

more than once during your use of Eureka.

Eureka requires CP/M 2.2, 48K of RAM, at least two disk drives, and a terminal that can handle at least 50 columns.

I like the program very much. It is easy to use and searches through the catalog files very quickly. The manual is very good and the people who supply it are friendly and courteous. Eureka should be one of those programs that is automatically supplied with your system. That way you could start cataloging your disks before their number becomes too large to work with easily. If you don't already have a copy of Eureka, go buy one, it's \$50 very well spent. It can be purchased directly from Mendocino Software Inc., Box 1564, Willits, Ca. 95450, (707) 459-9130.

Robert Hazelwood works as an Electronic Engineer for Atlantic Satellite Communications, designing and maintaining audio, video, and microwave communications systems at their satetllite uplink facility in Northvale, NJ. He attended the University of Missouri at Rolla where he majored in Electrical Engineering and Computer Science. He has been involved with microcomputers since the early seventies.

#### S-100 **BARE BOARDS**

8086/8087 CPU - plus 2764 or 27128, 8253, 8259

8088 Auxiliary Processor I/O mapped, 4K EPROM. 4K RAM, prototype area

> \$45.00 Each

Call or write for brochure.

Terms: Check or money order only. CA residents add sales tax. Prices include UPS shipping.

> **Applied Innovations** 3000 Scott Blvd. Suite 106 Santa Clara, CA 95054 (408) 748-1875

## BOBCAT

The most versatile and powerful catalog program available

- · creates, adds, updates, and deletes a filename catalog
- seven report formats hard disks, multiple drives, and user numbers
  - individual file titles
- wildcard searches for filenames and file titles

· CP Mor PC MS DOS

8" CP M SSSD or Popular CP/M or PC/MS DOS 51/4"

ILS residents \$49 95115 \$

..\$49.95 U.S. \$ ..\$49.95 Cdn \$ (Ont residents add \$3.50 pst) .\$54.95 U.S. \$ plus \$3.00 P & H Canadian residents Other countries

NAME, NUMBER
EFFECTIVE & EXPIRY DATES
(MC FOUR EXTRA DIGITS)

Bank drafts; certified checks; money orders; company checks

#### R&L MicroServices Inc.

Box 15955, Station F Ottawa, Ont

A & lo

K2C 3S8 (613) 225-7904 THE HOME OF THE BOBCAT



Over 60 volumes of public domain software including:

- compilers
- editors
- text formatters
- communications packages
- many UNIX-like tools

Write or call for more details

#### The C Users' Group

Post Office Box 97 McPherson, KS 67460 (316) 241-1065

## The

**Public Domain Software Copying Company** 

est. 1983 C brief Catalogue & Sample Disk (2 sided) \$12

PC-DOS MS-DOS © SIG/M also

Commodorer CPM/UG Apple IIr 

33 Gold St. L<sub>3</sub>M N.Y.C. 10038 212-732-2565

Overseas include Post.-N.Y. incl. tax **Prepaid Only** 

©copyrights acknowledged

## NEW AFFORDABLE SOFTWARE



Free

CP/M-80 PC/MSDOS TRSDOS



- LOCIPRO Root Locus \$69.95
- ACTFIL Active Filter Design/Analysis \$69.95
- STAP Static Thermal Analysis \$69.95
- MATRIX MAGIC Matrix Manipulation \$69.95
- RIGHTWRITER Proofreader & Writing Analyzer \$74.95 ACNAP2 AC Circuit Analysis — \$69.95
- DCNAP DC Circuit Analysis \$69.95
- SPP Signal/System Analysis \$69.95
- PLOTPRO Scientific Graph Printing \$69.95
- PCPLOT2 High Resolution Graphics \$69.95



Suite 207 • Riverside, CA 92501 (714) 781-0252

#### 68000 **BROWSE for CP/M-68K**

Look at any CP/M-68K file

Display ANY CP/M-68K disk file in ASCII or HEX. Scroll UP, DOWN, LEFT, or RIGHT any amount via PFKEYS or commands. Online HELP plus an extensive manual. Very powerful and flexible FIND command searches the file and highlights the found string. Repeat FIND, forward and reverse searches, hex, ascii, etc. etc. PRINT will print a line, group of lines, the screen image or the complete file. HELP, TABS, LOCATE, KEYS, CAPS, COLS etc. Support for PFKEYS, PRINTER, ANSI X3.64 and other terminals is provided through a menu driven configuration program. Written completely in 68000 assembler. Shipped on 8" SSSD (IBM 3740) diskette.

WB SOFTWARE DEVELOPMENT \$49.95 us 112 OAKHAMPTON PL. S.W.

CALGARY, ALBERTA CANADA T2V 4B2 (403) 238-3216



CP/M-68K trademark of DIGITAL RESEARCH.

#### C CODE FOR THE PC

source code, of course

Concurrent C		\$45
LEX		\$25
YACC & PREP		\$25
Small-C compiler for 8086/8	8	\$20
tiny-c interpreter & shell		\$20
Xlisp 1.4 & tiny-Prolog		\$20
C Tools		\$15

The Austin Code Works 11100 Leafwood Lane Austin, Texas 78750-3409 (512) 258-0785

## **PC-PRO PC-DOS**

for CompuPro/Viasyn

- PC DOS Ver 3.1
- PC Graphics Support
- All Viasyn Hardware Supported

for information write

### omputer House, Inc.

P.O. Box 709 Woodacre, CA 94973 (415) 453-0865

Trademarks: Viasyn Corp. PC-PRO - Computer House.

#### FREE SOFTWARE FROM THE PUBLIC DOMAIN

User Group Software isn't copyrighted, so no fees to pay! 1000's of CP/M and IBM software programs in .COM and source code to copy yourself! Games, business, utilities! All FREE!

	Rent	Buy
IBMPC-SIG 1-370 Disksides	. 400.	800.
IBMPC-BLUE 1-116 Disksides	. 145.	375.
SIG/M UG 1-222 Disksides	. 130.	625.
CP/M UG 1-92 Disksides	. 45.	250.
PICO NET 1-34 Disksides	25.	100.
KAYPRO UG 1-39 Disksides	45.	90.
EPSON UG 1-39 Disksides	. 45.	90.
Commodore CBM 1-28 Disksides .	. 25.	65.

Public Domain User Group Catalog Disk \$5 pp. Send your check & specify computer format. Rental is for 7 days after receipt, 3 days grace to return. Use credit card, no disk deposit.

Shipping, handling & insurance \$9.50 per library. (619) 941-0925 Orders & Technical (9 to 5) (619) 727-1015 24 Hr. 3 Min. Info Recording Have your credit card ready!

National Public Domain Software



1533 Avohill Dr. Vista, CA 92083



**BBB** 

# Complete your Heath/Zenith system with a subscription to Sextant!



## The Independent Magazine for Users of Heath/Zenith Microcomputers

Whether you use an H/Z100, H/Z89, Z90, H88, or H8—you'll find articles in every issue which apply to your system.

Explore CP/M, HDOS, Z-DOS, and MS-DOS capabilities in *Sextant*. Applications, programs, compatible hardware and software, and the latest developments in the Heath/Zenith community are among the topics covered in every issue of *Sextant*.

Regular Sextant features include:

 "How-to" articles to help you enhance your system. Read how other users have altered their systems to suit their needs—and how you can too.

- Reviews of products from Zenith and independent suppliers, which can help answer your questions about hardware and software purchases you're considering.
- Short program listings—including utility programs and games— which you can use immediately.
- Advertising by independent suppliers who support Heath/ Zenith systems. In Sextant you'll find many products advertised



that you just won't find anywhere else.

 Coverage of community affairs. You'll read about major events and personalities in the Heath/ Zenith user community, and what effect they could have on you.

You can't afford to miss all the information packed into each issue of Sextant. Your Heath/Zenith system just isn't complete without a Sextant subscription!



Get the information you need to get the most from your system!

Start your subscription today!

Call Toll Free: 800/341–1522 (DATATEL 800", for orders only, Monday-Friday 8 a.m.–9 p.m., and Saturday 9 a.m.–5 p.m., Eastern Time)

Send me:

Or mail this coupon to: Sextant, Dept. M3 716 E Street, S.E. Washington, DC 20003 Please allow 6–8 weeks for delivery of your first issue.

Your satisfaction with *Sextant* is completely guaranteed. If at any time you're not completely satisfied, just let us know and your money will be refunded—even for the issues you've already received.

Address \_\_\_\_\_

Sextant, Dept. M3, 716 E Street S.E., Washington, DC 20003

## THE SOFTWARE DIRECTORY

When contacting software publishers please mention that you read about them in Micro/Systems Journal.

Program Name: REVAS4

Requirements: CP/M, MP/M or

Z-System

Description: Disassembles 8080, 8085, Z80 and HD64180 object code files as large as 64K. Can assign labels, insert comments and generate cross-reference listings.

Price: \$90

Publisher: Echelon Inc. 101 First Street Los Altos CA 94022 (415)948-3820

Program Names: ZAS and ZDM Requirements: CP/M, MP/M or

Z-System

**Description**: ZAS is a relocating macro assembler. Produces HEX and REL files. Compatible with Digital Research's ASM, MAC and RMAC, Microsoft's MACRO-80 and Xitan's TDL assemblers. Assembles Hitachi's HD64180 and Zilog Z80 instructions. Nestable conditionals and full expression handling, relocation by absolute, code, common, and data criteria, and complete macro expansion and library insert capabilities. Creates SYM tables used by DSD, SID and ZSID debuggers. ZDM is a debugger and monitor for HD64180 and Z80 code. Has 21 commands

Price: ZDM - \$50: ZAS - \$69.

Publisher: Echelon Inc. 101 First Street Los Altos CA 94022 (415)948-3820

Program Name: MB+ Tools & **MBPASLIB** 

Requirements: CP/M-80, CP/M-86 or MS-DOS

Description: MB+ Tools is a library of tested functions and procedures for use with Digital Research's Pascal MT+. Functions are coded in assembler to improve size and speed. All are supplied in 8080 or 8086 source code form and most are supplied in both. Program profiler is included to see where to optimize programs. MBPASLIB is PASLIB rewritten in assembler to optimize programs so that they are smaller and run faster.

Price: MB+ Tools \$175, MBPASLIB \$75, plus \$5 shipping

Publisher:

Minnow Bear Computers Box 2233 Sta. A Champaign IL 61820-8233 (217)398-6883

Program Name: LOCIPRO

Requirements: PC/MS-DOS, CP/M-80 or TRSDOS system

**Description**: Provides simple means to quickly determine closed loop system stability from open loop transfer functions. Solves locus of roots for systems up to 26th order and ten loop elements. Output compatible with other BVE products adding transient analysis and high resolution graphics.

Price: \$72.95

Publisher: BV Engineering 2200 Business Way #207 Riverside CA 92501

**Program Name: SMARTS** 

Requirements: 256K S-100 RAM card(s)- GSR, QT, Great Salt Lake, California Digital or Computime.

Description: RAM disk emulator. Allows user to define drive as RAM disk. Automatically configures itself for number of boards present in system. Has asterisk option - specifies software will run but not reinitialize RAM memory so disk area will not be erased.

**Price:** \$40

Publisher: GSR Computers 60-10 69th St Maspeth NY 11378 (718)476-2091

Program Name: SNOBOL4+ Requirements: MS-DOS or CP/M-86

system, 8087 optional

Minimimum Memory: 128K

Description: Implementation of SNOBOL4 as used on mainframes, except Fortran output formats. Produces concise programs for string, algebraic, and list processing, and all forms of non-numerical computation. Based on intricate pattern matching supported by by an extensive collection of string manipulation primitives. Provides integer and double-precision real arithmetic, recursion (in patterns and functions), associative data structures, program-defined datatypes, automatic storage management, assembly language subroutines and self-modifying code. Extensions include additional string and real functions, SPITBOL compatible operators, binary and random access I/O, built-in sorting, include files, case-folding, and BREAK key control. Over 100 sample programs and functions provided.

Price: \$95 + \$3 shipping & handling

Publisher: Catspaw, Inc.

Box 1123 Salida CO 81201 (303)539-3884

Program Name: db VISTA Version

Requirements: C Compiler for MS-DOS (Lattice, Microsoft, Computer Innovations, DeSmet or Aztec C) or UNIX (Fortune 32:16, Altos 586, AT&T 3B2 and generic). Description: Multi-user or single-user database management system in C source form. Provides shared file protection (record locking), transaction processing. Interactive access utility (menu driven/screen command/batch oriented). Can import and export dBASE II/III and ASCII files. Can handle more than 16,000,000 records/file. Record sizes up to limit of memory.

Price:? \$990 with source \$495 without source. Single user version \$495 with source and \$195 without source. Demo

version \$50.

Publisher: Raima Corp. 11717 Rainier Ave South Seattle WA 98178 (206)772-1515 (800)843-3313 then dial 700-992

Program Name: d/MULTI

Requirements: TurbDOS Z-80 based

system

**Description**: Converts dBASE-II into a multi-user system with true file and record locking. Adds new dBASE-like commands. Allows interactive real time keyboard commands, making debugging of programs easier.

Price: \$695

Publisher: Martian Technologies 8348 Center Dr. Ste. F La Mesa CA 92041 (619)464-2924

Program Name: MATRIX 100 Requirements: PC or compatible Language: Written in C & Assembler Description: BASIC enhancement to perform complex matrix operations with simple BASIC statements. Has extended comands for estimating numerical stability of solutions, LU factorizations, etc. and on-line help. Also inleudes an interactive linear programming package for small dense problems and Eigenvalue Solver for real symmetric matrices.

**Price**: \$80; with 8087 support \$125; with compiler/8087 support \$250. Add \$4 U.S/\$7.50 foreign shipping

Publisher: Stanford Business Software Inc.

4151 Middlefield Rd, Suite 215 Palo Alto CA 94303 (415)424-9499



**EDITED BY SOL LIBES** 

A collection of all the CP/M oriented articles which appeared in Microsystems magazine from Vol. No. 1 (January 1980) up through Vol. 3 No. 1 (February 1982).....an absolute wealth of in-depth information on CP/M. Covers topics such as: Structure and Format, Interfacing, Utilities and Enhancements, Assemblers, Applications and lots more. Also includes a CP/M Programmer's Reference Guide. 200 pages. \$12.95 + \$2.00 shipping & handling.

U.S., Canada and Mexico. \$5 for other countries. Send check for full amount payable in U.S. funds by a U.S. bank. We cannot bill or take credit cards.

Send orders to: Micro/Systems Journal, Box 1192, Mountainside NJ 07082.

### Coming in future issues


#### **FEATURES**

- \* Implementing PC-DOS On Non-IBM Compatible systems
- \* Build A Smart Keyboard
- \* Converting CP/M Programs To Run Under MS-DOS
- \* Use Debug with NMI
- \* Transferring Files Between CP/M & MS-DOS

#### REVIEWS

- \* TurboDos/PC
- \* Language-Oriented Editors
- \* CONIX
- \* C Interpreters & Debuggers

# TOTAL CONTROL with LMI FORTH™



#### For Programming Professionals: an expanding family of compatible, high-performance, Forth-83 Standard compilers for microcomputers

## For Development: Interactive Forth-83 Interpreter/Compilers

- 16-bit and 32-bit implementations
- · Full screen editor and assembler
- Uses standard operating system files
- 400 page manual written in plain English
- Options include software floating point, arithmetic coprocessor support, symbolic debugger, native code compilers, and graphics support

#### For Applications: Forth-83 Metacompiler

- Unique table-driven multi-pass Forth compiler
- Compiles compact ROMable or disk-based applications
- Excellent error handling
- Produces headerless code, compiles from intermediate states, and performs conditional compilation
- Cross-compiles to 8080, Z-80, 8086, 68000, and 6502
- No license fee or royalty for compiled applications

#### Support Services for registered users:


- Technical Assistance Hotline
- · Periodic newsletters and low-cost updates
- Bulletin Board System

Call or write for detailed product information and prices. Consulting and Educational Services available by special arrangement.



Overseas Distributors.

Germany: Forth-Systeme Angelika Flesch, D-7820 Titisee-Neustadt UK: System Science Ltd., London EC1A 9JX France: Micro-Sigma S.A.R.L., 75008 Paris Japan: Southern Pacific Ltd., Yokohama 220 Australia: Wave-onic Associates, 6107 Wilson, W.A.



The following selected books can be ordered thru Micro/Systems Journal.

Prices include shipping (NJ residents add sales tax) with prices

shown for U.S., Canada and Mexico. Add \$5 for other countries. Send check for full amount payable in U.S. funds by a U.S. bank. We cannot bill or take credit cards. Allow 15-20 days for

order to be processed. Please do not give a P.O. Box address as we ship via UPS. Send orders to: Micro/Systems Journal, Box 1192, Mountainside NJ 07082.

#### **NEW WORTHWHILE BOOKS**

**C: A Reference Manual** by Harbison & Steele Jr. This is the book that Don Libes (C Forum) uses as his referenced book. \$20.95

**Operating Systems Design: The XINU Approach** by Comer. How to write a Unix-like operating system with much of the source code included. \$33.95

**The Turbo Pascal Primer** by David Carroll. Contains lots of programs. By the author of the *Turbo Pascal Corner* in this magazine. \$35.95 (includes a companion disk).

Inside the IBM PC: Access to Advanced Features and Programming by Peter Norton. A detailed analysis of MS-DOS, the PC-system architecture, the ROM-BIOS service routines and much more.....\$20.95 - Companion disk....\$66.00

The following books are listed only by topic, title and author due to lack of space.

8086/8088

IAPX 86/88, 186/188 User's Manual Hardware Reference, Intel; \$21.95 IAPX 86/88, 186/188 User's Manual Programmer's Reference, Intel; \$19.95

From Basic To 8086/8088 Assembly Language, Temlepton/Wordware; \$18.95

The 8086 Book, Rector/Alexy; \$19.95

80286

80286 Programmer's Guide, Childs/Evanczuk; \$15.95 80286 System Guide, Childs/Evanczuk; \$15.95 IAPX 286 Programmer's Reference

Manual, Numeric Supplement, Intel; 17.95

68000

Self-Guided Tour Through The 68000, Andrews; \$15.95 68000 16/32 Bit Microprocessor, 4th Ed., Motorola; \$19.95 68000 Assembly Language Programming, Kane/Hawkins/Leventhal; \$19.95

**SCIENTIFIC & ENGINEERING** 

Microcomputers For Engineers & Scientists, Gibson/Liu; \$37.95
Basic Programming For Scientists & Engineers, Hubin; \$21.95
IBM PC Basic For Scientists & Engineers, Weinman/Kurshan; \$20.95

IBM PC/XT

Business Graphics For the IBM PC & XT, Glau; \$18.95

Complete Guide To IBM PC Graphics, Hyman; \$20.95

Assembly Language Routines For The IBM, Dorner; \$20.95, companion disk \$30

Assembly Language For The IBM PC/XT, Scanlon; \$22.95, companion disk \$30

Input/Output Assembler Programming For IBM-PC DOS, Germain; \$25.95 Programming Tools For The IBM PC: Screen Design, Code Generator, and High Memory Access, Fugate; \$20.95

CP/M

A Programmer's Notebook: Utilities For CP/M Plus, Cortesi; \$18.95 CP/M Solutions: Improving CP/M, Barbier; \$15.95 CP/M Assembly Language

Programming, Barbier; \$13.95 CP/M Techniques, Barbier; \$20.95 The Programmer's CP/M handbook, Johnson-Laird; \$22.95 CP/M-86 User's Guide, Sachs; \$19.95 Inside CP/M, Cortesi; \$27.50

Inside CP/M-Plus, Cortesi; \$19.95 Inside CP/M-86, Cortesi; \$18.95 Inside Concurrent CP/M, Cortesi; \$18.95 C Programmer's Handbook, AT&T; \$15.95

C Programming Language, Kernighan/Richie; \$23.50 Learning To Program In C, Plum;

\$26.00

HARDWARE

Interfacing to S-100/IEEE-696
Microcomputers, Libes/Garetz; no
longer published. We have only a
limited supply; \$19.95
Designer's Guide To Disk Drives,
Teja/Gonnella; \$20.95
RS-232 Made Easy, Seyer; \$19.95
Guide To Local Area Networks, Byers;
\$16.95


WORDPROCESSING


Getting The Most From Wordstar & Mailmerge, Stone; \$15.95

dBASE-II

The dBasell Cash Manager: Cash Receipts/Cash Diskbusements for the Small Owner or Accountant; Heiser/Pickney; \$15.95 Advanced dBasell User's Guide, Green; \$30 dBase Guide For Small Business, Schademaid/Dickey; \$25.95

Using dBase III, Jones; \$18.95





### The only magazine by and for advanced micro users.

Micro/Systems Journal is the independent magazine for advanced software and hardware hackers who use MS/DOS, CP/M, MP/M, TurboDOS, Concurrent-DOS and Xenix. An important resource for programmers who use C, Turbo Pascal, Forth, Lisp and Assembler. It also covers hardware based on the S-100, PC and AT busses, as well as powerful single board and multi-user systems. Its name — MICRO/SYSTEMS JOURNAL!

Each issue is packed with practical articles...in depth tutorials, reviews, hints...the latest information on SIG/M, PC/Blue, C-User Group and PC-SIG Public Domain Software. Advanced topics such as 16-bit and 32-bit microprocessors, high performance data acquisition systems, interfacing to peripherals, patching application software packages for improved performance...and lots more! Strictly technical info...no fluff...stuff to keep every hacker up-to-date on the ever-changing micro technology.

Edited by Sol Libes, former editor of Microsystems, former columnist in Byte, PC Tech Journal, PC Week, Computers & Electronics and other magazines and author of 15 books. An authority in the field since the early seventies.

Here are examples of topics covered in recent issues.

- •Build an S-100 to PC-Bus Interface
- Loadable Drivers for CP/M
- Structured Programming with Microsoft's M80 Assembler
- Review of Three 16-Bit Lisp & Prolog Packages
- Local Variables in Forth
- Installing ZCPR3
- •Build a PC Clone for Under \$1,000
- Interfacing to MS-DOS
- Assembly Language Extensions For MS-Basic
- Reviews of Scientific Word Processors, Concurrent DOS and Turbo Pascal Version 3.0

#### TAKE ADVANTAGE OF SPECIAL LIMITED TIME OFFER.

Offer expires December 31, 1985 so hurry and mail your subscription now.

[ ] Send a sample issue (enclose \$4.00, \$6.00 other foreign)	Name:	
[ ] YES! Start my subscription!		
[ ] 1 YEAR* \$20.00	Address:	
[ ] 2 YEARS**35.00		
[ ] 1 YEAR (Canada & Mexico)* 28.00		
[ ] 2 YEARS (Canada & Mexico)** 52.00	City: State: Zip: _	
[ ] 1 YEAR (other foreign)*35.00		
[ ] 2 YEARS (other foreign)**	make check payable to: MICRO/SYSTEMS JOUR	RNAL
* 6 issues **12 issues	Box 1192	
Checks must be payable in U.S. funds by a U.S. bank	Mountainside, NJ 07092	

## Micro/Systems Journal, Back Issues

The following back issues are available at \$4.50 per copy (\$6 foreign, cash, Postal Order or U.S. bank check) including shipping. If order 3-9 copies deduct 10%, 10 or more copies

deduct 15%. Orders can be combined with back issues of Microsystems for discount. Send to: M/SJ, Box 1192, Mountainside, NJ 07092.

MARCH/APRIL 1985 (Vol 1., No. 1): Bringing Up CP/M Plus, Assembly Language Extensions for MS-Basic, New Tricks for CP/M2.2, Building an IBM/PC or XT Clone, Extended Single Density Storage, Variable Size Arrays in C;REVIEWS: dBase-III and 16-Bit Lisp & ProLog-Part I.

MAY/JUNE 1985 (Vol 1., No. 2): Build an S-100 to PC-Bus Converter, Interfacing to MS-DOS Part-1, Loadable Drivers for CP/M2.2, Roll Your Own PC-Clone, Bringing Up ZCPR-3, C & Godbout Disk-1 Controller, Writing Translation Programs in C and Turbo Pascal; REVIEWS: 16-Bit Lisp & ProLog-Part II.

July/August 1985 (Vol 1., No. 3): Structured Programming With Microsoft M80 Assembler, Local Variables In Forth, Interfacing to MS-DOS Part-II, Data Translation with Turbo Pascal, Implementing Sets with Bit Operations in C, A Unix Mail List System; REVIEWS: Scientific & Technical Word Processors - Part I, Macrotech MI-286 S-100 CPU Card, Slicer System, Concurrent PC-DOS, Concurrent PC-DOS, Coherent Operating System.

September/October 1985 (Vol. 1., No. 4): Who Prints on Printer With CCP/M, Interrupt Borrowing With Turbo Pascal, Upgrading CompuPro I/O Boards, Program Interfacing to MS-DOS Part-III, SIG/M & PC/Blue Public Domain Software Distribution Points, TurboDos INSTALL program; REVIEWS: CompuPro 10+, TEX.

### | Microsystems Back Issues

Some of the issues of the old Microsystems magazine are still available in very limited quantities. They are \$4 per copy (\$5.50 foreign, cash, Postal Order or U.S. Bank check) including shipping. If ordering 3-9 copies deduct 10%, 10 or

more deduct 15%. Orders can be combined with M/SJ back issues for discount. Send to: M/SJ, Box 1192, Mountainside, NJ 07092.

#### 1984

**FEBRUARY:** Using WordStar to Create Mailmerge/DBase-II files; Moving data files between CP/M software packages; Datestamp DBase-II; CP/M 2.2 Deblocking; Building S-100 diagnostic hardware; Enhance CP/M+ with RSX; REVIEWS: DBase-II, S-100 Mainframes, DRI Display Manager, AutoDex, Turbo Pascal

JANUARY: Enhancing MP/M - Part 1; Installing MP/M; Add Concurrency to MP/M; Two Users on CP/M; Relocating Assemblers & Linkage Editors - Part 3; S-100 Wait States; REVIEWS: MP/M-8/16, ProComp-8, Paragraphics Game Board, ProLog.

#### 1983

DECEMBER: CP/M Software Directory; A Debug Subroutine; Implement IOBYTE on North Star; Floppy Disk Problems; Improve Trig Functions in CBasic-80; Build Cheap S-100 Memory; Extended Memory Management; CP/M-86 BDOS Calls; REVIEWS: XLISP, LISP/80, TLC LISP, APC Basic, Microdynamics S-100 EProm Programmer, Ackerman S-100 Digital Synthetalker, Digital Research 16K & 32K S-100 Memory cards.

NOVEMBER: Intro to 80286, 68000, and 16032 Microprocessors; Intro to Local Area Networks - Part 2; Extended Memory Management for older S-100 Systems; Notes on Microsoft Fortran-80; Building S-100 Parallel Ports; REVIEWS: CompuPro CPU-68K, System 8/16, Xenith Z-100, Nevada & Ellis Computing Fortran.

OCTOBER: Intro to Local Area Networks, Part-1; Build Low-Cost LAN; Build S-100 Bubble Memory Card; Use Radio Shack Model 100 portable with a CP/M system; Write Menu-Driven Utility for Setting Printer Options; North Star Improvement; True Z-80 Random Number

Function; Hide Code in Basic REM statements; Machine Code loader for MBasic; Increase Single-Density Disk Formatting; Relocating Assembler & Linkage Editors, Part-2; Run MX-80 with North Star; User Group Directory; CP/M-86 Versus CP/M-80; REVIEWS: CP/NET, QBAX, S-Basic.

AUGUST: XERA Program; Logging-On CP/M; WordStar Date/Time Patch; Find Location of Variable in NorthStar Basic; Prevent System Crashes During Warm Boot; Enhance Spreadsheet Print Files; Plotting Package-Part 3; Run WordStar under TP/M; 50-line Text Formatter; Using the LU Utility; User Areas under CP/M; REVIEWS: Stiff Upper Lisp, MuLisp-80, Supersoft Lisp, Cromenco C-10, Access Manager, Fancy Font, Computime SBC-880 S-100 card.

JULY: Using RCPMs; RCPM Directory; PIP Data Between Computers; Toward Smarter Modem Programs; Interface MX-80 via Parallel Interface; Digital Audio On CP/M System; Customize CP/M CBIOS; Plotting Package Part-2; REVIEWS: DRI PL/I-86 and PL/I-80, S-100 PMMI MM-VT1.

JUNE: Plotting Package Part 1; Drive HP Plotter; Laboratory Graphics Applications; Console Keypressed interrupts; Cutomize Wordprocessor Keyboard; WordStar Patch hor H-19/Z-19 Terminal; Relocatable Code; REVIEWS: Graftalk, JES S-100 Graphics Controller, ZCPR2.

#### 1982

NOVEMBER/DECEMBER: CP/M Vs MS/DOS; CP/M-86 Vs MS-DOS; Intro to ADA Part 2; Virtual Disk for NorthStar; CP/M Program Auto-execute; Macros & Macro-Assemblers; REVIEWS: Janus, Aztec-C, C/80, Morrow S-100 M26 Hard Disk System, Teleram S-100 Bubble Memory Card, Jade S-100 Bus Probe.

#### ADD THE TO YOUR PORTABLE\* AND GET DESK TOP COMPUTER PERFORMANCE

#### SOFTWARE FEATURES:

- Filer A menu driven LOAD/STORE program for transferring individual files (or total memory) to disc
- The industry standard CP/M 2.2<sup>TM</sup> operating system, which provides for access to all popular CP/M based software (including dBASEII<sup>TM</sup>, Supercalc<sup>TM</sup>, and T/MakerTM).
- Modem Public domain communications package (both terminal and disc file transfer modes)
- Utilities DISKCOPY, COPY, FORMAT, and CP/M

Complete System described above — Only \$599\*

#### SAVE ON POWERFUL INTEGRATED SOFTWARE — when purchased with PICDISC:

T/Maker — an integrated software package that provides:

- Word Processing
- Spreadsheet
- Spelling Checker with a 50,000 word Dictionary
- · Relational Database Manager

Complete System above with T/Maker for \$799\*

#### HARDWARE FEATURES:

- · Lightweight (4.5 lb.) battery powered 3.5 inch microfloppy system.
- 360K bytes/diskette (same as on the IBM PC).
- · Approximately 20 hours on a single battery charge assuming normal disk access.
- · 32K bytes additional RAM in the PICDISC converting your portable to a 64K byte CP/M 2.2 microcomputer.
- Includes all cables, mounting hardware and battery charger.



\*Does not include Computer; M.C., Visa or check, plus \$5 shipping and 6% sales tax CA residents only.

\*Immediately available for the TRS-80 Model 100 (portable must have 32K bytes RAM) and the NEC8201 and OLIVETTI OM-10 pending FCC approval.

Call or write: PERSONAL INTEGRATED COMPUTERS (PIC) 18013 SkyPark Circle, Ste. D., Irvine, CA 92714 (714) 261-0503

CP/M, dBASE II, SuperCalc, & T/Maker are trademarks of Digital Research, Ashton-Tate, Sorcim, & T/Maker respectively.

#### Microsystems Back Issues continued

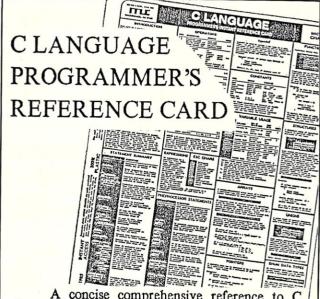
JULY/AUGUST: Hardware Random Byte Generator; Error Detection & Correction Codes; Getfile CP/M Utility Program; CP/M Patches; CP/M Application Notes; Run old NorthStar programs under new DOS; Cloning Disk Drives; Low Cost Floppy Disk Power Supply; Intro to Computer Graphics; Using Supersub Utility; REVIEWS: D80, RAID-8080, Three Macro-Assemblers, PDS, Cer-Tek S-100 UniProm Board; GrafPak.

MAY/JUNE: Intro to DBMS; Three ways to implement a mail list; Cursor Addressing; Structured Programming in Basic; Replacement for CP/M Submit; CP/M Disk Directory & Table Secrets; Mods for SDS VDB-8024; Run NorthStar Basic with CP/M; REVIEWS: DataStar, MDBS, TIM, Mince, ZDM.

#### 1981

JULY/AUGUST: 16-Bit Disk Operating Systems; Input Queuing For NorthStar; Variable Speed Automatic Slow Step; Build S-100 Clock/Calendar Card; REVIEWS: TEC-86 System, Seattle Computer 8086 System, AlphaMicro, Godbout Dual Processor, CP/M-86, Televideo 920-C Terminal.

NOVEMBER/DECEMBER:Introduction to the C Language, Virtual Segment Procedures, Little-Ada Part-II, A Disk Alignment Routine, Northstar DOS/BIOS Directory & File Conversion using UCSD Pascal; REVIEWS: BDS-C, Small-C, Tiny-C and Whitesmiths-C; Tarbell Double-Density Disk Controller



A concise comprehensive reference to C language. Saves time and avoids cumber-some manuals. Organized to keep train of thought while programming and enhance productivity.

Includes: Data Types, Conversion

Includes: Data Types, Con Statements, Expressions, Operators, Conversions, Preprocessor Statements, Constants, examples, utility usage, and lots, lots more.
An 8-1/2" x 11" card, on laminated plastic,

printed in two colors, printed both sides.

\$5.95+\$1 (U.S., Canada & Mexico; foreign \$3) Shipping & Handling. Send check (drawn on U.S. bank) or postal order to: Micro /Systems Journal, Box 1192, Mountainside NJ 07092.

#### CLASSIFIEDS

Micro/Systems Journal will accept Classified Ads. The charge is \$6/line (3 lines minimum); 50 characters maximum per line. Three times Frequency \$5/line; six times \$4/line;

non-profit clubs \$2/line. Logos, special type, etc., are an extra charge. Check must accompany ad copy. Send to Micro/Systems Journal, POB 1192, Mountainside NJ 07092.

#### S-100 CARD SALE

S-100 ENTHUSIASTS! Write the **S-100 BOARD BANK** for unusual, scarce USED items. For example: 88-PCI 8-ch. relay/opto-isolator card, new. \$95 DM6400 64K RAM card, used untested.......\$95 Let's help keep S-100 bus alive and usable. Mail order only, write us about your needs. Subscribe to our goody list. Send \$4.37 or more to **S-100 BOARD BANK**, Mailorder Dept., M1-Box 344, Olympia WA 98507.

#### \$995 LAP-TOP CP/M MACHINE

NEC 8401A with serial and parallel interfaces, 300b modem built-in, battery powered, and 16 line x 80 col. display. **Interface Technology, Inc.**, Box 3040, Laurel MD 20708, (301)490-3608.

#### WANT S-100 CARDS!

BOARD BANK BUYS 'EM ALL! (Well, almost.) ROM- RAM- CPU- VIDEO-GRAPHICS- I/O- AD/DA- FDC-HDC- SPEECH- the uniqer the better! Convert your extras to CASH. Send FULL description, CHEAPEST asking PRICE to S-100 BOARD BANK, Mailorder Dept., M1-Box 344, Olympia WA 98507.

FOR SALE: Complete set of Microsystems magazines, January 1980 through November 1984. Will take best offer. Call Jerry Throckmorton (513) 426-8781 or write, 2706 Lillian Lane, Fairborn OH 45324.

WANTED: Issue March/April 1982 of Microsystems. Will pay \$10 for a good copy. Don Pannell, 6428 Edgemoor Wy, San Jose CA 95129; (408)-253-5108.

#### JONTEL BUSINESS SYSTEM

The Jontel Business System is a five journal accounting package based on a dual disk CP/M computer. Included with the seven disk package are mailing and inventory programs with 100 + pages of documentation on disk. 8 & 5 inch disk formats available. \$69.95. Moonlite Computer, 707 Edge Hill Rd., New Bern, N.C. 28560 Source code available for custom installations, compiled CB80. (919) 638-6976.

#### **DISK CONVERSION SERVICE**

Over 300 CP/M and MS/Dos (PCDos) formats. Originals and copies returned in 48hrs. Reasonable rates. Personal service. For information and list of available formats, write: **RH** Associates, Box 7035, Silver Spring MD 20907, or call (301)587-6230.

#### **Advertiser Index**

l				
	2500AD Software	Gimpel Software	Para Dynamics	56
I		A CONTRACTOR OF A CONTRACTOR O	Peak Electronics	82
ı	Amanuensis	Hawkeye Graphics 44	Performics	15
۱	AndraTech	•	Personal Integrated Computer	95
۱	Applied Innovations	Inner Access	Pickles & Trout	87
١	Atlaz International	Integral Systems 67	Poor Person Software	65
1	Austin Code Works	Integrand	Port-A-Soft	65
١	Autosoft5	Intelligent Computer Design 1	Programmer's Shop, The	55
١	Autosoft	InterContinental Micro	Public Domain Software	88
١	DD G G	I/O Technology7		
١	BD Software	1, 0 100	Raima Corp	5
١	BG Computer Applications	Laboratory Microsystems 91	Rational Systems	
١	BV Engineering	Lattice8	RD Software	68
١	Garata Barret Garata I at 1	Lifeboat Associates	R & L MicroServices	88
١	Canada Remote Systems Ltd	Lomas Data		
١	Competitive Edge24-27		S.C. Digital	83
	Commercial Systems Corp	Macrotech International	Semidisk Systems	C4
	Computer House	Martian Technologies	Servo Computer	37
	Compu/Time54	Mendocino Software82	Sextant	
	Computing!	Microcomputer Systems Consultants 57	Simpliway Products	
	Computing Technology	Microdynamics	Slicer Computers	69
	C Users' Group	Micro Methods 44	SLR Systems	
		Micro/Systems Journal 93	Soft Advances	19
	Dynacomp Computer Systems83	Micro/Systems Journal Renewal89	Softaid	82
	Dusch Computer Services	Micro/Systems Books92	Softfocus	82
		Micro/Systems Retailers 29	Southern Pacific	
	Earth Computer	Mircosystems Back Issues 92 & 93	Systems Guild	74
	Echelon	Mitek		
	Educational MicroComputer Systems 68	Mix Software	Tarbell Electronics	14
	Electronic Control Technology 42		Teletek	2
		National Public Domain Software 88		
	First Capitol Computer 9	New Generation Systems 64	WB Software Development	
	Fulcrum Computer Products 63	Night Owl56	Western Wares	17
-				

# They Called It Impossible.



Imagine IBM PCs, intelligent workstations and S-100 BUS multiuser systems all on the same local area network.

Impossible?

Not with TurboLAN, Intercontinental Micro's networking solution.

The key is a unique hardware and software approach to local area networks.

You get the flexibility of 8-bit and 16-bit processors on the same network, the cost savings of shared peripherals, and expandability to over 4000 users.

You simply organize the network the way <u>you</u> want, mixing IBM PCs, S-100 BUS multi-user systems, S-100 BUS file servers, and workstations.

Intercontinental's sophisticated single board computers, 8-bit and 16-bit slaves, memory and interface boards make your job even easier. TurboLAN will work with almost any S-100 BUS system including NORTHSTAR, IMS, Teletek, and any other S-100 master featuring phantom deselection or extended addressing capability.

The ability to run PC-DOS, MS-DOS, CP/M, MP/M,

The ability to run PČ-DOS, MS-DOS, CP/M, MP/N and other applications programs means whatever the future holds. TurboLAN is ready.

And so is Intercontinental Micro.

You see, our S-100 BUS products revolutionized an industry. Intercontinental's slaves, masters and memory boards introduced advanced features like Direct Memory Access and Memory Management to micro environments. TurboLAN™ The new net-



working solution from the company that's been building networking solutions for years.

Still think TurboLAN's impossible?

Then call, write or circle the bingo number below — we'll send you complete information on TurboLAN and descriptions of all our products, including the most complete S-100 BUS product line in the business.

### OUR COMPLETE TURBOLAN AND S-100 BUS PRODUCT LINE CPS4800X-SINGLE BOARD COMPUTER.

4 or 6 MHz processor (Z80A/B), onboard floppy disk controller, 64K RAM, 4 channel DMA controller, 24 line parallel I/O port, two serial I/O channels, real time clock. Memory mapped or I/O mapped capability.

#### CPS-16X - 16-BIT 8086 SLAVE PROCESSOR.

256K, 512K or 1MB RAM, bank selectable, memory mapped, two serial ports, 24 line parallel I/O port, 8 MHz.

#### CPS-BMX/MX - Z80 SLAVE PROCESSORS

4 to 6 MHz processors, 64K RAM or 128K bank selectable memory, two serial ports, 24 line parallel I/O port.

#### 256KMB — MEMORY BOARD.

Hard disk cache, linear addressable to two megabytes, bank selectable in 16K increments, configures for phantom deselection, parity error detection.

ARCNET controller meets 696.2/D2S-100 spec, coax cable interface, 255 nodes per network segment, 2.5 megabit/sec. data rate.

#### LANPC TURBOLAN FOR THE IBM PC

Plug-in expansion ArcNet board. Custom software drivers integrates IBM PC into TurboLAN networks. 64K or 256K RAM options available.

#### WS80X-DISKLESS WORKSTATION

Converts almost any dumb terminal into intelligent workstation with networking capability. Floppy and hard disk options available.

#### PERSONALITY BOARDS -

SASI, Centronix, PRIAM, Clock/Calendar, RS232, Modem, RS422, long distance serial communications (up to 4000 Ft.)




4015 Leaverton Ct., Anaheim, CA 92807, (714) 630-0964, TELEX: 821375 SUPPORT UD

TurboDOS is a Trademark of Software 2,000, Inc. ARCnet is a Trademark of Datapoint. CP/M, CP/M 86, MP/M, MP/M 86, CP/M PLUS Concurrent CP/M 86 are Trademarks of Digital Research. PC-DOS, IBM-PC are Trademarks of International Business Machines. MS-DOS is a Trademark of Microsoft. TurboLAN is a Trademark of Intercontinental Micro Systems.

## TIME & MONEY

SemiDisk is the disk emulator that saves you more of both.



We've just done something we know you'll like. We've made the SemiDisk far more affordable than ever before. With price cuts over 25% for most of our product line. Even our new 2 megabyte units are included.

#### COMPARE WITH THE OTHERS.

SemiDisk Systems builds fast disk emulators for more microcomputers than anyone else. S-100, IBM-PC, Epson QX-10, TRS-80 Models II, 12, and 16. Up to 2 megabytes per board, standard. Up to 8 megabytes per computer, using only four bus slots, max! Software drivers are available for CP/M 80, MS-DOS, ZDOS, TurboDOS, VALDOCS 2, and Cromix. SemiDisk turns good computers into great computers.

#### GREAT NEWS FOR IBM PC AT USERS.

New MS-DOS 3.0 software drives take full advantage of the 80286's expanded instruction set, moving data four times faster than can be done on PC or XT.

#### BATTERY BACKUP, TOO.

At 0.7 amps per 2 megabytes, SemiDisk consumes far less power than the competition. And you don't have to worry if the lights go out. The battery backup option gives you 5-10 hours of data protection during a blackout. Nobody else has this important feature. Why risk valuable data?

#### IT'S EXPANDABLE TO 8 MEGABYTES.

You can start with as little as 512K bytes, and later upgrade to 2 megabytes per board. At your own pace, as your needs expand. In an IBM PC, XT, and AT you can have multiple drives on a single system. And the SemiDisk gives you mainframe performance on the top of your desk.

#### AND THE BEST NEWS IS SAVED FOR LAST:

	512K	1Mbyte	2Mbyte
SemiDisk I, S-100	\$695	\$1395	
SemiDisk II, S-100	\$995		\$1995
IBM PC, XT, AT	\$695		\$1795
QX-10	\$595		\$1795
TRS-80 II, 12, 16	\$695		\$1795
Battery Backup Unit	\$150	\$150	\$150

## SEMIDISK

SemiDisk Systems, Inc. P.O. Box GG, Beaverton, Oregon 97075 503-642-3100