

# Toshiba FCC Application Exhibit Type Index

Exhibit A	Block Diagram
Exhibit B	External Photo

Exhibit C ----- ID Label/Location

Exhibit D ----- Internal Photo

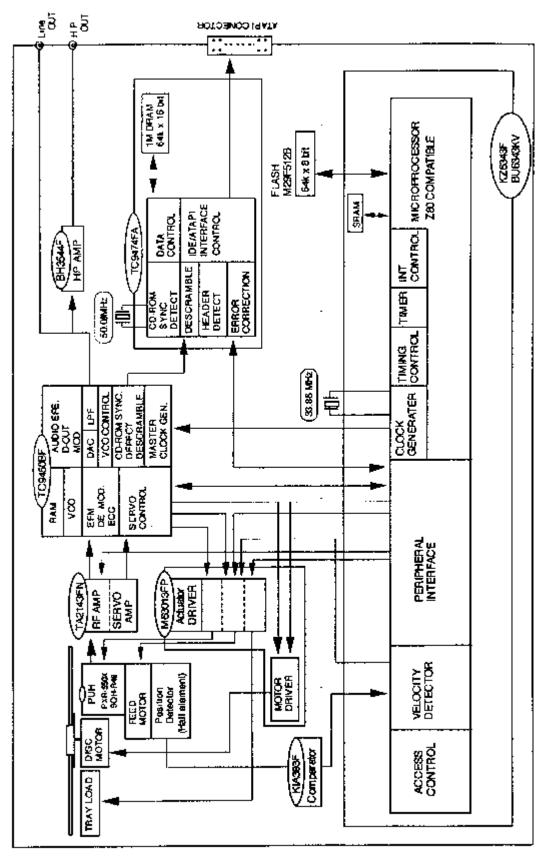
Exhibit E ----- Test Data

Exhibit F ----- Parts List

Exhibit G ----- Circuit Diagram

Exhibit H ----- User's Manual (Safety Instruction Manual)

### CD-ROM DRIVE MODEL XM-6702B BLOCK DIAGRAM



Configuration

# PHOTO OF CD-ROM DRIVE MODEL XM-6702B



# PHOTO OF CD-ROM DRIVE MODEL XM-6702B



#### PHOTO OF CD-ROM DRIVE MODEL XM-6702B



#### **ID LABEL/LOCATION INFORMATION:**

1. FCC statements and FCC ID number are indicated on the rating label;

This device complies with Part 15 of the FCC Rules.

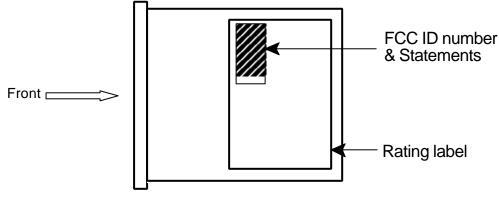
Operation is Subject to the following two conditions :

- (1) This device may not cause harmful interference, and
- (2) this device must accept any interference received,

including interference that may cause undesired operation.

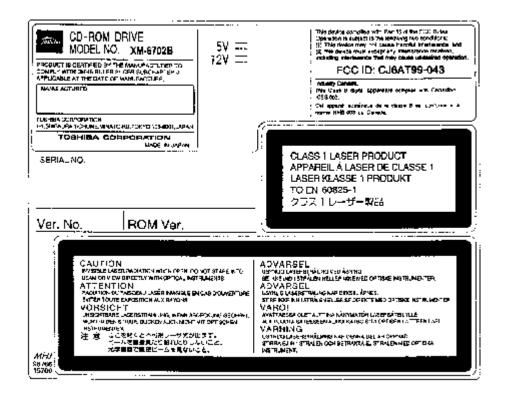
FCC ID: CJ6AT99-043


2. Location of FCC label





Top or Bottom View


3. Sketch of rating label











#### PARTS LIST FOR CD-ROM DRIVE MODEL XM-6702B

- 1) Generated Frequency : Location X101 33.86 MHz X103 50.00 MHz
- 2) Noise Suppression Components (EMI filter, etc.)
  - a) Location : L103 Type : BK1608HS601 Rating : 600 Ohm at 100 MHz
    - Mfr. : Taiyo Yuden Co., Ltd.
  - b) Location : FL104
    - Type : EXCEMT332DTRating: 16V dc, 5A -25dB at 40 to 160 MHzMfr.: Matsushita Electronic Components Co., Ltd.

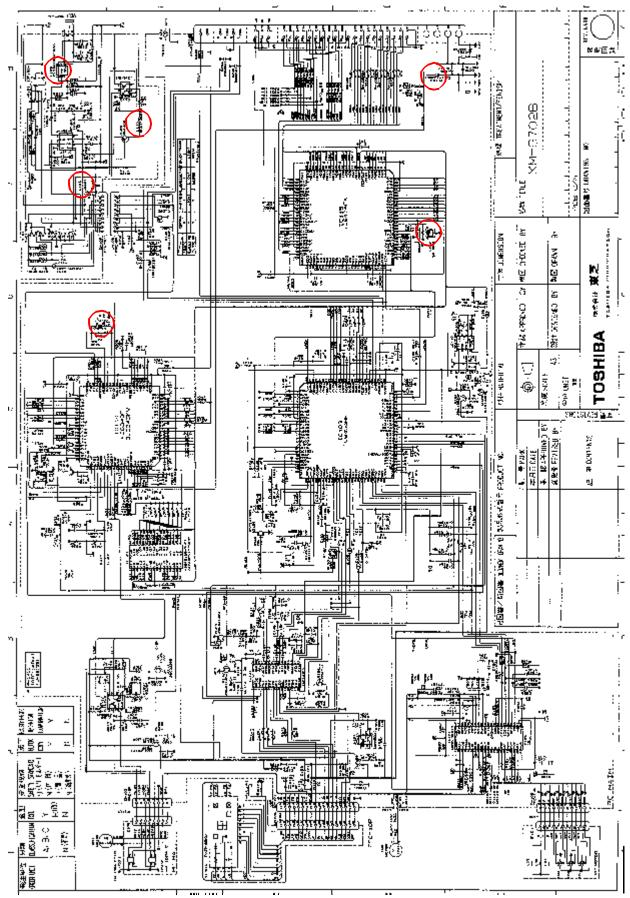
### c) Location : L110

Type : BLM11A601S Rating : 600 Ohm at 100 MHz

- Mfr. : Fukui Murata Mfg. Co., Ltd.
- d) Location : L109

Type : ACA3216M3-600Rating: 600 Ohm at 100 MHzMfr.: TDK Corporation

CD-ROM DRIVE MODEL XM-6702B CIRCUIT DIAGRAM



### USER'S MANUAL FOR CD-ROM DRIVE MODEL XM-6702B

