# DIGITAL'S CABINETS-THERE'S MORE THAN MEETS THE EYE.

**ACCESSORIES & SUPPLIES** 

# digital

To meet today's variety of applications and needs, a computer cabinet must combine pleasing design, sound engineering and flexibility. Digital's line of computer cabinetry does this and more.

#### Digital Cabinets. What Meets The Eye.

There's a special look to Digital cabinets. Clean, smooth lines; simple, understated styling. Design that blends with a wide variety of work environments. But what will really make you appreciate Digital cabinets goes unseen.

### Digital Cabinets. More Than Meets The Eye.

What isn't visible are the thousands of hours of research and engineering that have made our cabinets easier to use, safer to operate, faster to service.

And what isn't visible is how Digital controls the quality of cabinets by controlling the manufacturing. Every part we manufacture must meet stringent quality controls and high Digital standards.

And what isn't visible is the testing. We put each cabinet through rigorous testing before it reaches the marketplace: to insure that it will stand up under the most difficult working conditions. We even test our packaging for structural integrity: to ensure your package arrives the same way it leaves: no dents, no scratches.

# The Optimum In Flexibility

For a cabinet to be truly effective it must have the capability to fit a variety of needs. Digital's line of cabinetry provides the flexibility to do just that.

Modular Flexibility. Digital cabinets provide the flexibility inherent to modular design. They can be used alone; in multiples; or with other cabinets in an existing system. whether your business is large or small, your space requirements extensive or limited, this modular flexibility allows you to create a system to fit your present needs; or to adapt to your future ones.

Storage Flexibility. Digital's cabinets offer the flexibility to meet today's varying mass storage requirements. Each

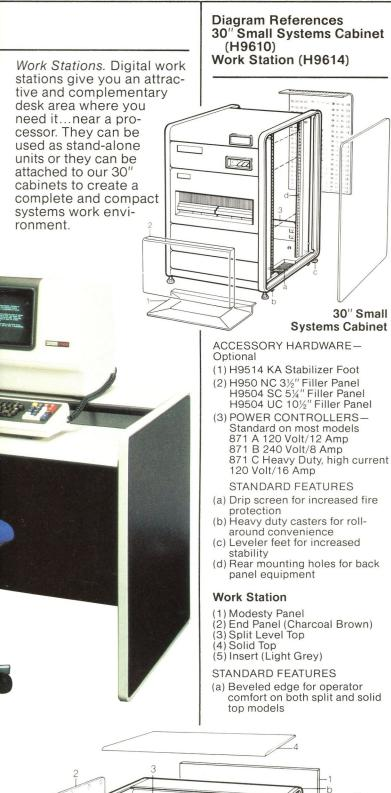
cabinet series is designed to hold a variety of Digital mass storage devices and processors as well as those of other OEM-designed systems using the 19" rack mounted equipment. This mass storage flexibility allows you to tailor each cabinet to best fit your specific requirements.

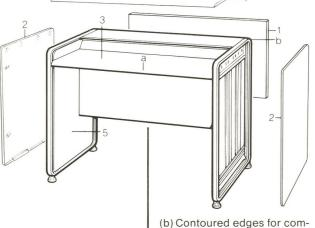
Design Flexibility. Design flexibility provides you with the option of incorporating various accessories developed to meet specific systems requirements. There are fan assemblies to ensure proper system cooling, stabilizer bars for safe operation and servicing. and power controllers (standard on many models) to regulate and distribute ac voltage to power supplies, fans and other ac operated equipment.

Component kits (available on a number of series cabinets) offer design flexibility where cost-efficiency is a concern.









#### b) Contoured edges for compatibility with modern office environments

# 30" SMALL SYSTEMS SERIES The H9610/14 Series – multipurpose, modular cabinets and

work stations that provide flexibility for growing companies.



#### Specifications 30" Small Systems Cabinet (H9610) Work Station (H9614)

#### 30" Small Systems Cabinet

INTERNAL MOUNTING DIMENSIONS 24.5" (622 mm) 19" Wide (482 mm) 26.75" Deep (679 mm) 600 lb. load (272.2 kg) EXTERNAL DIMENSIONS 30" High (762 mm) 21.25" Wide (539 mm) 30" Deep (762 mm) LOAD 600 lb. load (272.2 kg) COOLING Front to rear MODEL NUMBERS H9610 AA 30" Cabinet/120 Volt/ 12 Amp Power Controller H9610 AB 30" Cabinet/240 Volt/ 8 Amp Power Controller H9610 AC 30" Cabinet/No Power Controller H9616 BA 30" Right Hand Add-on Unit/No Power Controller/No End Panels (All H9610 numbered cabinets come with end panels except the H9616 BA expansion cabinet.)

#### Work Station

SIZE 39.5" Wide (1003 mm) 30" Deep (762 mm) 30" High (762 mm) MODEL NUMBERS H9614 AA Solid Top Add-on, one side panel H9614 AB Split Top Add-on, one side panel H9614 AC Solid Top Stand-Alone Unit H9614 AD Split Top Stand-Alone Unit H9614 AE Solid Top Dual Add-on Unit (uses H9610 end panels for support) H9614 AF Split Top Dual Add-on Unit (uses H9610 end panels for support)

# H9610 Series Component Parts-30" Small Systems Cabinet

		Cabin Calino	Endo Cano (AL)	Den aner	Controller.	Person Controller	100 100 100 100 100 100 100 100 100 100
H9610-AA	1		2	1		1	
H9610-AB	1		2		1	1	
H9610-AC	1		2			1	
H9616-BA		1				1	1

/ / / / 5/ 8/ / /

# 40" Small Systems Series

The 40" Small Systems Series is effective in meeting the need for expanding memory, adding peripheral interfaces and supporting line printers or interactive terminals. This series has the same styling and dura-bility as the 30" small cabinets, but the extra height allows for top and front mounting disk drives. The

40" small cabinets support small Digital systems as well as most small OEMdesigned systems.

#### **Diagram References** Top Loader (H9612) Front Loader (H9613)

#### **Top Loader**

(1) ACCESSORY HARDWARE-Optional on most top and front loading models. H950 NC 3½" Filler Panel H9504 SC 5¼" Filler Panel H9504 UC 10½" Filler Panel



#### (2) POWER CONTROLLERS-Standard on most top and front loading models. 871 A 120 Volt/12 Amp

871 B 240 Volt/8 Amp

# 871 C 120 Volt/16 Amp

#### STANDARD FEATURES

- (a) Drip screen for in-
- creased fire protection (b) Leveler feet for in-
- creased stability
- (c) Heavy duty casters for roll-around convenience

(d) Rear mounting holes for back panel equipment (e) Stabilizer foot for safety in

servicing (f) Top loader designed for easy


disk drive access

#### Front Loader

(1) ACCESSORY HARDWARE-Optional on most top and front loading models. H950 NC 3½" Filler Panel H9504 SC 5¼" Filler Panel H9504 UC 10½" Filler Panel

(2) POWER CONTROLLERS-Standard on most top and front loading models. 871 A 120 Volt/12 Amp

871 B 240 Volt/8 Amp 871 C 120 Volt/16 Amp



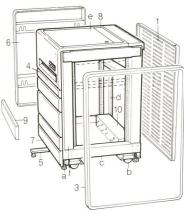


## 40" Medium **Systems Series**

The 40" Medium System Series is especially designed to handle small and mediumscale processor systems. Extremely versatile, it can be configured as either a top or front loading cabinet. These 40" cabinets are ideal for the expansion of many Digital Data Systems, as well as most medium-sized OEM systems. They can be purchased as complete assemblies or as component kits.

#### **Diagram References** Top Loader (H9642) Front Loader (H9642)

**Top Loader** 

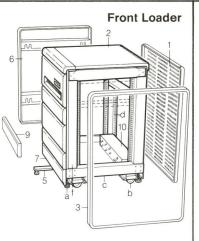


COMPONENT PART NUMBERS-Available Separately

- (1) H9544 BA Rear Door
- (2) H9544 LA Top Cover\*
- (3) H9544 AA End Panels
- (AD/CA only) H9544 DA Bezel,

Blank 1.75 inch†

- (5) H9544 HA Stabilizer, Levelers
- (6) H9544 JA Expansion Adaptor\*\* (7) H9544 DB Bottom Cover 6 inch
- (8) H9544 CA Trim Kit, RL01/RL02†
- (9) ACCESSORY HARDWARE H950 NC 3½" Filler Panel H9504 SC 5¼" Filler Panel H9504 UC 10½" Filler Panel
- (10) POWER CONTROLLERS 872 A 120 Volt/12 Amp 872 B 240 Volt/12 Amp 872 C 120 Volt/16 Amp 872 D 120 Volt/24 Amp
  - ‡7016421-00 Top Trim Cover (Top Load Models)
  - ±7017225-00 Fan Assembly 115 Volts (RX01/02 cabinets)
  - ‡7017225-01 Fan Assembly 240 Volts (RX01/02 cabinets)
  - ±7017240-00 Air Intake Bezel Inch (RX01/02 cabinets) 51/1



- STANDARD FEATURES (a) Leveler feet for increased stability
- (b) Heavy duty casters for rollaround convenience
- Heavy, all-steel frame for (c) extra strength
- (d) Rear mounting holes for back panel equipment (e)
  - Top loader designed for easy disk drive access†
- (f) Available as a component kit Front Loader Only
  - Top Loader Only ‡Not Shown in Diagram \*\*Expansion Cabinets Only

#### Specifications Top Loader (H9642) Front Loader (H9642)

INTERNAL MOUNTING DIMENSIONS 35'' High (889 mm) 19'' Wide (482 mm) 26.75" Deep (679 mm)

EXTERNAL DIMENSIONS 41.38'' High (1,051 mm) 21.25'' Wide (539 mm) 30" Deep (762 mm)

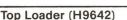
LOAD 450 lb. load (244.5 kg)

COOLING Front to rear

# **40" MEDIUM** SYSTEMS SERIES The H9642 Series-versatile cross-products cabinets that

provide top and front loading capabilities.





ASSEMBLED MODEL NUMBERS H9642 AD Top Loading 40" RL01/RL02 Stand-Alone Cabinet 120 Volt/12 Amp H9642 BD Top Loading 40" RL01/RL02 Expansion Cabinet 120 Volt/12 Amp/No End Panels H9642 BE Top Loading 40" RL01/ RL02 Expansion Cabinet/No End Panels 240 Volt/12 Amp Power Controller H9642 BK Top Loading 40" RX01/ RX02 Expansion Cabinet/No End Panels 120 Volt/12 Amp Power Controller H9642 BL Top Loading 40" RX01/ RX02 Expansion Cabinet/No End Panels 240 Volt/12 Amp Power Controller

Front Loader (H9642) ASSEMBLED MODEL NUMBERS H9642 CA Front Loading 40" Stand-Alone Cabinet/No Power Controller H9642 DA Front Loading Expansion Cabinet/No Power Controller/No End Panels

H9642-CA with Foot Extended) EQUIVALENT COMPONENT KIT MODEL NUMBERS H9542 AD Top Loading 40" RL01/RL02 Stand-Alone Cabinet Kit 120 Volt/12 Amp H9542 BD Top Loading 40" RL01/RL02 Expansion Cabinet Kit 120 Volt/12 Amp/No End Panels H9542 BE Top Loading 40" RL01/RL02 Expansion Cabinet Kit/ No End Panels 240 Volt/12 Amp Power Controller H9542 BK Top Loading 40" RX01/RX02 Expansion Cabinet Kit/


No End Panels 120 Volt/12 Amp Power Controller H9542 BL Top Loading 40 RX01/RX02 Expansion Cabinet Kit/ No End Panels 240 Volt/12 Amp Power Controller

The above models are complete with all appropriate accessory hardware

EQUIVALENT COMPONENT KIT MODEL NUMBERS H9542 CA Front Loading 40" Stand-Alone Cabinet Kit/No Power Controller H9542 DA Front Loading Expansion Cabinet Kit/No Power Controller/No End Panels

# H9642 Series Component Parts-40" Medium Systems Cabinet

	A. M.	Ban Nei ei	C.F. C.F. C.F.	Binnon U.	Bollin 135.	1 5	Can, I'm	Ener Storenou	Crow Room	Fan Cabin	For the the	The Sconton	File Sie	Toron 101.	the former of the	Dour String	and annothing the	Per Controller	Sau See	Don level	The second	°//
H9642-AD		1		1	1		2	1						1	1	1		1	1		1	
H9642-BD		1		1	1		1		1			2	1	1	1	1		1	1		1	
H9642-BE		1		1	1		1		1			2	1	1	1		1	1	1		1	
H9642-BK	1	1		1	1	1	1		1	1		1	1	1	1	1		1	1	1		
H9642-BL	1	1		1	1	1	1		1		1	1	1	1	1		1	1	1	1		
H9642-CA		1	1					2							1			1	1	1		
H9642-DA		1	1						1						1			1	1	1		



### 60" Large Systems Series

The 60" Large Systems Cabinet is developed to meet the need for expanding medium to large systems. This durable cabinet series has a total load capacity of 1000 lbs and houses Digital's large systems as well as any front access system with 19" rack mountable devices.

### **Diagram References** 60" Large Systems Cabinet (H9602)

SEPARATE PIECES AVAILABLE (1) H9504 VA Filler Panel Casting 15.75 (2) H9504 XD Filler End Panel (Hi-Boy to Lo-Boy) (3) H9504 DA End Panel (Low-Boy)

- (4) H950 NC 3½" Filler Panel (5) H9504 SC 5¼" Filler Panel (6) H9504 UC 10½" Filler Panel
- H9504 YA Trim Strip Molding (7)
- (Hi-Boy) (8) H9504 CA Hi-Boy End Panel (9) H9504 WC Filler Panel Casting, 26.25"

The above items are packaged individually.



# Separate Pieces Available

1	2	3
4	5	6
7	8	9

# 60" LARGE **1S SER** The H9602 EA Series—heavy-duty cabinets that deliver

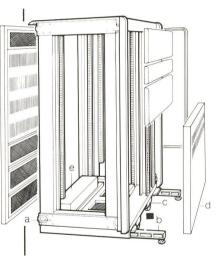
the maximum in rugged, durable design.



#### Large Systems Cabinet

STANDARD FEATURES (a) Heavy steel frame

- construction offers 1000 lb. load capacity (b) Equipment interlocked stabilizers for safety in
- servicing (c) Shock isolation protection
- integral to cabinet frame (d) Vented bottom door to complement Digital's large
- system configurations (e) High current power controller handles larger system components



# Specifications 60" Large Systems Cabinet (H9602)

INTERNAL MOUNTING DIMENSIONS 51.25" High (1,301 mm) 26.5" Wide (673 mm) 27.5" Deep (699 mm) EXTERNAL DIMENSIONS 60.5" High (1,536 mm) 27.5" Wide (698 mm) 30.0" Deep (762 mm)

LOAD 1,000 lb. load (453.6 kg) COOLING Front to Rear (upper half) Front to Bottom (lower half) MODEL NUMBER H9602 EA Single Hi-Boy Corporate Cabinet, A 120 Volt/ 12 Amp Power Controller

H9602-EA Series Component Parts-Corporate Cabinet 000 5 P Color Para d'es H9602-EA 2 1 1 1 1 1 1 1 2

# **72" LARGE** SYSTEMS SERIE The H960/67 Series-rugged, reliable cabinets designed

for large system applications.



### 72" Large Systems Series

The 72" Heavy Duty Systems Cabinets are designed to house large traditional systems based on Digital processors. They are ideal expansion cabinets for existing systems that require additional mass storage and for new applications that call for additional hardware. All doors and covers of these rugged cabinets have suitable locking devices for compliance with regulatory agencies. If the space of a 72" cabinet is not required, but the rugged durability is, a 50" version of this cabinet is available.

7

9

11

12

Tall Heavy **Duty Cabinet** 



18

à

16

14

15 13

- (7) H952-GA Filler Strip Set (front or rear)
- (8) H950-LB Logo Panel (plastic) H950-LA Logo Panel (aluminum)
- (9) H950-PA Bezel Cover Panel, 5.25 in. (133.4 mm)
- (10) H950-QA Bezel Cover Panel, 10.50 in. (266.7 mm)
- (11) H950-G Tabletop Assembly
- (12) H950-HA Short Door, covers 21.00 in. (533.4 mm) mounting space H950-HB Short Door, covers

22.75 in. (577.9 mm) mounting space H950-HC Short Door, covers 26.25 in. (666.8 mm) mounting space H950-HD Short Door, covers 31.50 in. (800.1 mm) mounting

space H950-HE Short Door, covers 36.75 in. (933.5 mm) mounting space

H950-HF Short Door, covers 42.00 in. (1066.8 mm) mounting space H950-HG Short Door, covers 47.25 in. (1020.2 mm) mounting space H950-HH Short Door, covers 52.50 in. (1333.5 mm)

mounting space H950-HJ Short Door, covers 57.75 in. (1466.8 mm) mounting space H950-HK Short Door, covers 63.00 in. (1600.2 mm)

- mounting space (13) H952-FA Leveler Set (4)
- (14) 74-06782 Kickplate (used with H952-BA Stabilizer Feet) 74-06793 Kickplate
- (15) H952-BA Stabilizer Feet (pair)
- (16) 74-11606 Bottom Screen
- (17) H950-AA 72" Frame \*H950-X Frame Kit: internal width 19.00 in. (482.6 mm), external width 20.5 in (520.7 mm); internal height 69.00 in. (1,752.6 mm), external height 71.75 in (1,822 mm); internal depth 25.00 in. (635.0 mm), external depth 28.88 in. (734.0 mm).
- (18) POWER CONTROLLERS 861 A 120 Volt/16 Amps 861 B 240 Volt/12 Amps 861 C Heavy Duty High Current 120 Volts/24 Amps 861 F 120 Volt/12 Amps

#### STANDARD FEATURES

- (a) Rugged all-steel frame for stability and endurance
- (b) Mounting holes for back panel equipment
- (c) Heavy duty casters for roll-around con-
- venience (d) High 63" internal mounting capacity accommodates extra peripheral devices
- \*Not Shown in Diagram

### Short Heavy Duty Cabinet

- (1) H957-BA Full Rear Door (Right Hanging) H957-CA Full Rear Door
- (Left Hanging) (2) H957-SA Air Filter (3) H957-DA Mounting Panel Door Frame (Right Hanging) H957-EA Mounting Panel Door Frame (Left Hanging)
- (4) H957-HA Fan Assembly (5) H957-FA End Panel (Right
- Hanging) H957-FB End Panel (Left
- Hanging) (6) H957-GA Filler Strip Set (top,
- front, and rear)
- (7) H957-LA Logo Panel (8) H950-PA Bezel Cover Panel,
- 5.25 in. (133.4 mm) H950-QA Bezel Cover Panel, 10.50 in. (266.7 mm)
- (10) H950-HA Short Door, covers 21.00 in. (533.4 mm) mounting space

H950-HB Short Door, covers 22.75 in. (577.9 mm) mounting space

H950-HC Short Door, covers 26.25 in. (666.8 mm) mounting space

H950-HD Short Door, covers 31.50 in. (800.1 mm) mounting space

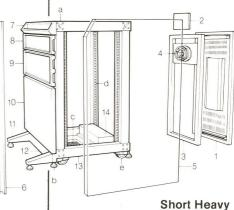
- (11) H952-BA Stabilizer Feet (pair)
- (12) 74-06782 Kickplate (use H952-BA Stabilizer Feet) Kickplate (used with

74-06793 Kickplate (13) H957-AA 50" Frame H957-X Frame Kit: internal width 19.00 in. (482.6 mm), external width 20.5 in (520.7 mm); internal height 47.50 in. (1,206.5 mm), external height 49.63 in. (1,260 mm); internal depth 25.00 in. (635.0 mm), external depth 28.88 in. (734.0 mm)

(14) POWER CONTROLLERS 861 A 120 Volt/16 Amp 861 B 240 Volt/12 Amp 861 C Heavy Duty High Current 120 Volt/24 Amp 861 F 120 Volt/12 Amp

#### STANDARD FEATURES

- (a) Cosmetic plastic laminated top cover (light grey)
- Leveler feet for increased (b) stability
- (c) Drip screen for increased fire protection
- (d) Rear mounting holes for back panel equipment
- (e) Heavy duty casters for rollaround convenience \*Not Shown in Diagram



**Duty Cabinet** 





# H960/H961 Series Component Parts-Tall Heavy Duty Cabinet

	AS CONTRACTOR	Col. 10: 10: 10: 10: 10: 10: 10: 10: 10: 10:	Carley Singer	1.1.1.201 0.1.1.00.1.1.	Endored Forman	Filer Chego Control	(100,000,000,000,000,000,000,000,000,000	(1) 10 10 10 10 10 10 10 10 10 10	tot and	10,46 (10) (0, 10)	(e. e. e	100 100 100 100 100 100 100 100 100 100	Manual Contraction	10,000 00,000 00,000 00,000 00,000 00,000 00,000 00,000 00,000 00,000 00,000 00,000 00,000 00,000 00,000 00,000	100 000 000 000 0000 00000000000000000	Ching Change and Ching C	0 00 00 00 00 00 00 00 00 00 00 00 00 0	Son (450) 1351
H960-BC	5	1	1	2	1		1			1	1	1	1		1	1		1
H960-BD	5	1	1	2	1		1			1	1	1	1		1		1	1
-1960-CA	5	1	1	2	1		1	1		1	1	1	1			1		1
1960-CB	6	1	1	2	1		1	1		1	1	1	1				1	1
H961-A	6	1	1		1	1	1		1		1	1		1	1			
H961-AA		1	1		1	1	1		1		1	1	1		1	1		
1961-AB		1	1		1	1	1		1		1	1	1		1		1	

# H967 Series Component Parts-Short Heavy Duty Cabinet

	Cabino.	Fame 1.25.19.	10 10 10 10 10 10 10 10 10 10 10 10 10 1	anel B	2000 100 100 100 100 100 100 100 100 100	301	8/0	2.80/0	to the second se	toolse and the second	Club Min	100, 100, 100, 100, 100, 100, 100, 100,	Month Contraction of the contrac	And Contraction	Sint Olle	No lie	10-0-0-0-0-0-0-0-0-0-0-0-0-0-0-0-0-0-0-
H967-BA	1	1	1	1	1	1	1			1	1	1	1	1		1	
H967-BB	1	1	1	1	1	1	1			1	1	1	1		1	1	

### H984 Series Low Profile Cabinets

Digital's H984 low profile cabinet series provides mounting space for standard OEM-designed 19" panels or expansion boxes at both the front and rear of the unit.

Two vertical angles at the front and rear opening of the enclosure contain predrilled holes at EIA spacing. And these two angles can easily be laterally positioned within the cabinet to adjust for mounting units with varying depths.

The low profile cabinets easily complement existing furnishings with their walnut-grained, plastic laminate top surface and beige steel enclosures. Casters mounted on a supporting frame provide unit mobility and the sides are perforated for thorough ventilation.

A 120Vac or 240Vac power control panel is supplied with the cabinet.

There are also a complete line of options available to complement the H984 cabinet series. A fan panel assembly with two enclosed rotary fans provides additional cooling for the electrical components in the cabinet, a black louvered cover panel, 1.75" high, can be used to allow increased air flow through the cabinets, and additional cover and filler panels are also available.



INTERNAL MOUNTING DIMENSIONS 17.56" High Standard 19" EIA Width 21.25" Deep EXTERNAL MOUNTING DIMENSIONS 25.5" High 21.5" Wide 28.06" Deep MODEL NUMBERS H984-BA Low Profile Cabinet 120Vac power controller H984-BB Low Profile Cabinet 240Vac power controller OPTIONAL COMPONENTS MODEL NUMBERS 70-12438-00 Blower Fan-120Vac 70-12438-01 Blower Fan-240Vac 12-11474 Louvered cover panelfront 1.75" high-black 74-17440 Blank connector panelblack 7.0" high-grey H950-NC Blank Metal cover-front 3.5" high-grey H9504-SC Filler panel 5.25" high-grey H9594-UC Filler panel 10.5" high-grey

#### H909 Series. Modular Enclosures



Logic boxes by Digital are designed to provide compact attractive enclosures for single-height through hex-height modular boards, accomodating both standard and extended length boards. The maximum capacity is the equivalent of nine hex-height boards (51 single height). Room is also available to incorporate a power supply in the H909-A and H909-C enclosures.

All the H909 series can be mounted on OEM standard 19" racks or can be used as stand alone table top enclosures.

The H909-A is primarily designed to accomodate nine-slot system mounting units and the H909-BA is the same with the exception of a H755 power supply. The power supply provides +15V dc 2A and +5V dc at 13A with a line cord and circuit breaker.

The H909-C can accomodate both four and nine slot system mounting units. Or it can house other non-standard mounting arrangements if compatible mounting frames are employed. The front panels can also be drilled for customer installed lights and switches.

# EXPANSION PACKAGING & POWER HARDWARE

MODEL NUMBERS H909-A Enclosure H909-BA Enclosure equipped with H755 power supply and BC05H line cord and circuit breaker H909-C Enclosure OPTIONAL COMPONENTS FOR H909-A AND H909-BA H034 Nine-slot mounting frame H934-CB Nine-slot system mounting unit Equipped with six H863 and three H8030 connector blocks BB11-B Nine-slot UNIBUS system unit OPTIONAL COMPONENTS FOR H909-C 12-09403-02\* 5" blower fanoptional for power bay H984-CA\* Bracket set for H909-C and PDP-11/04, /34 enclosures \*Required for mounting H909-C or PDP-11/04 or /34 enclosures in H984 cabinet. Attaches to rear. This part number formerly 74-16976.

#### BA11 Series Expansion Mounting Boxes

Digital's BA11-KE is a general purpose expansion mounting chassis and mounts easily in standard cabinets. It includes a power system for 120V operations and it also supplies multiple voltages which deliver 660 watts of dc power. The BA11-KE accommodates any mix of modules including both quad and hex size modules.



The BA11-LE is also a general purpose expansion mounting chassis but it is equipped with a power supply, front cover panel and two fans for cooling the power supply and logic bays. A surrounding chassis envelope facilitates mounting the BA11-LE in cabinets pre-drilled at standard EIA spacing.

The 120 Vac input power unit supplies 32A of output power at +5 Vdc with interchangable regulators to support with MOS or core expansion memory.

INTERNAL MOUNTING **DIMENSIONS BA11-KE** 10.5" High 17.0" Wide 25.0" Deep BA11LE 5.5" High 19.0" Wide 25.0" Deep MODEL NUMBERS BA11-KE PDP-11 Expansion BA11-LE PDP-11 Expansion with power supply OPTIONAL COMPONENTS MULTIPLE VOLTAGES FOR BA11-KE H744 regulators 2-+5V (a25A each) H745 regulators 15V (a10A) H754 regulator 20V (a8A)

**Chassis Slides** 

H754 regulator 5V (a1.1A)

54-11086 regulator 15V (a4A)



Three types of chassis slides are offered by Digital. Each mount in cabinets with front and rear rails drilled or punched to standard EIA spacing.

The 12-09154 extends the chassis 22 inches but it is not tiltable.

The 12-09703 extends the chassis 22 inches and tilts 90° whether up or down. And the 12-10945, which extends the chassis 19 inches, features a 2 part construction whereby part of the left member can be removed to allow the left side cover plate to be removed to access the enclosed modules.

MODEL NUMBERS

12-09154 22" chassis slide-Nontill 12-09703 22" chassis slide 90° Till 12-10945 19" chassis slide-Nontill



# 40" SMALL **STEMS SERIES** The H9612/13 Series-compact cabinets designed for

expanding small systems.



#### Front Loader (H9613) MODEL NUMBERS H9613 AA Front Loading 40" Cabinet/120 Volt/12 Amp Power Controller H9613 AB Front Loading 40" Cabinet/240 Volt/8 Amp Power Controller H9613 AC Front Loading 40" Cabinet/No Power Controller H9618 BA Front Loading 40" Expansion Cabinet/No Power Controller/No End Panels (All H9613 40" Cabinets are freestanding and come with decorative end panels except the H9618 BA expansion cabinet.)

H9612/H9613 Series Component Parts-40" Small Systems Cabinet

		Calif and	Endo Ano An.	(), (), (), (), (), (), (), (), (), (),	Control of the second	Port Control Control	the local and the second
H9612-AA	1	/ ८०	2	1	/ 20	1	
H9612-AB	1		2		1	1	
H9612-AC	1		2			1	
H9613-AA	1		2	1		1	
H9613-AB	1		2		1	1	
H9613-AC	1		2	*		1	
H9618-BA	1	1				1	



DIGITAL EQUIPMENT CORPORATION Accessories & Supplies Group Nashua, New Hampshire 03063